

Estoer Nothingness

Enigma

of





Learning French on Your Own

by Gail Stein

alpha books

A Division of Macmillan General Reference A Simon & Schuster Macmillan Company 1633 Broadway, 8th Floor, New York, NY 10019

DEAR FRANCOPHILE (LOVER OF FRENCH)

Dear Francophile (lover of French),

Does a sexy French accent turn you on? Do the sounds of the language make your heart beat faster and your legs turn to jelly? Are you intrigued by the seductive cadence of this exotic and romantic language? Don't you wish that voice was yours? The answers to all of these questions should be an overwhelming, enthusiastic, "Yes, of course!" That's why you picked up this book, isn't it? You've always wished that you could lose your hometown drawl and sound sophisticated and continental. The opportunity of a lifetime is in your hands right now. In just a few hours time I can help you change your image and introduce you to a culture that is both *unique* and *élégante*.

No matter where your interests lie, there's something in this book for you. If you're a student, there's extensive vocabulary and a refresher course in basic, everyday grammar that you simply don't get in traditional textbooks. If you're a traveler, there are tips and phrases that will allow you to immerse yourself in the language and traditions of any French-speaking country. If you're a business person, there's all you need to know about using modern technology and making a successful deal. And if you're just a lover of languages, well, there's a little bit of everything presented as a light read.

I wrote this book with you in mind and it's totally user-friendly. It's a tool that will help you open doors that will take you far and wide, while enabling you to feel totally comfortable in all of life's situations. By the end of this book you'll be able to cook with Escoffier, see a film at the Cannes Film Festival without reading the subtitles (well, maybe you'll have to peek a little), order a meal that's fit for royalty and that won't put a hole in your pocket, get a new look, rent a villa, send a fax, and even invest in *La Bourse* (the French stock exchange). What you choose to do with this book is up to you. Give French a try. You won't be disappointed and you'll find it far easier than you ever imagined.

Bonne Chance!

bohn shaNs

Good Luck!


Gail Stein

THE COMPLETE IDIOT'S REFERENCE CARD

The Complete Idiot's Reference Card

20 Important Words and Phrases

1. Please Sil vous plaît see voo pleh 2. Thank you very much Merci beaucoup mehr-see boo-koo You're welcome De rien, Pas de quoi duh ryaN, pahd kwah 4. Excuse me Pardon, Excusez-moi pahr-dohN, ehk-kew-zay mwah 5. My name is... Je m'appelle... zhuh mah-pehl 6. I would like... Je voudrais... zhuh voo-dreh 7. I need... Il me faut..., J'ai besoin de... eel muh foh, zhay buh-zwaN duh 8. Do you have... Avez-vous... ah-vay voo 9. Please give me... Donnez-moi s'il vous plaît... doh-nay mwah seel voo pleh Could you help Pourriez-vous m'aider poor-yay voo meh-day see voo pleh me please? s'il vous plaît? 11. Do you speak English? Parlez-vous anglais? pahr-lay voo ahn-leh 12. I speak a little French Je parle un peu le français zhuh pahrl uhN puh luh frahn-seh I don't understand Je ne comprends pas zhuh nuh kohN-prahN pah 14. Please repeat Répétez, s'il vous plaît ray-pay-tay seel voo pleh 15. What did you say? Qu'est-ce que vous avez dit? kehs-kuh voo ah-vay dee 16. I'm lost Je me suis égaré(e) zhuh muh swee zay-gah-ray 17. I'm looking for... Je cherche... zhuh shehsh... 18. Where are the bathrooms? Où sont les toilettes? oo sohN lay twah-leht 19. Where is the police Où est le commissariat oo eh luh koh-mee-sah-ryah duh poh-lees station? de police? 20. Where is the American Où est l'ambassade oo eh l'ahN-bah-sahd ah-may-ree-kahN Embassy? américaine?



©1996 Alpha Books

All rights reserved. No part of this book may be reproduced or transmitted in any form or by any means, electronic or mechanical, including photocopying, recording, or by any information storage and retrieval system, without permission in writing from the Publisher. No patent liability is assumed with respect to the use of the information contained herein. Although every precaution has been taken in the preparation of this book, the publisher and author assume no responsibility for errors or omissions. Neither is any liability assumed for damages resulting from the use of the information contained herein. For information, address Alpha Books, 201 W. 103rd St., Indianapolis, IN 46290.

International Standard Book Number: 0-02-861043-1

Library of Congress Catalog Card Number: 95-083357

98 97 10 9 8 7 6 5 4 3

Interpretation of the printing code: the rightmost number of the first series of numbers is the year of the book's printing; the rightmost number of the second series of numbers is the number of the book's printing. For example, a printing of 96–1 shows that the first printing of the book occurred in 1996.

Screen reproductions in this book were created by means of the program Collage Plus from Inner Media, Inc., Hollis, NH.

Printed in the United States of America

Publisher

Theresa Murtha

Editors

Nancy Mikhail Megan Newman

Copy Editors

Mitzi Foster Gianakos Anne Owen

Cover Designer

Michael Freeland

Designer

Kim Scott

Illustrators

Jason Hand Casey Price Ryan Oldfather

Manufacturing Coordinator

Brook Farling

Production Team Supervisor

Laurie Casey

Indexers

Erika Millen Carol Sheehan

Production Team

Angela Calvert, Kim Cofer, Tricia Flodder, Aleata Howard, Christine Tyner, Megan Wade

CONTENTS AT A GLANCE

Part 1: The Very Basics	<u>1</u>
1 The Top Ten Reasons You Should Study French Helps you figure out why French is the language for you.	3
2 Pronounce It Properly Shows you how to develop the best pronunciation possible.	9
3 You Know More Than You Think You already have an extensive French vocabulary—it is just a matter of cognates.	<u>25</u>
4 Are Idioms for Idiots? A handy lesson on idioms that will help you to express yourself properly.	<u>35</u>
5 Good Grief, It's Grammar! The basic grammar you need to function in French.	<u>47</u>
6 Everything You Wanted to Know about Sex Masculine, Feminine, and neuter nouns are gender specific.	<u>53</u>
7 Let's Plan a Trip Conjugating regular verbs is a relatively simple task.	<u>65</u>
Part 2: Travel	<u>79</u>
8 Meetings and Greetings The best ways to strike up a conversation.	<u>81</u>
9 I'd Like to Get to Know You How to make introductions, express possession, and describe yourself and family members.	<u>91</u>
10 Finally, You're at the Airport <i>To get around, you've got to learn to give and receive directions.</i>	<u>107</u>
11 Getting to the Hotel Tips on picking the best means of transportation, using numbers, and telling time.	<u>119</u>
12 Hooray, You've Made It to the Hotel! Don't like your room? You'll learn to ask for another and to get the amenities you want.	<u>133</u>

Part 3: Fun and Games	<u>147</u>
13 What's the Weather? Now you can talk about the weather in French! You'll also learn the days of the week, months, and the seasons.	<u>149</u>
14 Let's Sightsee To have the greatest vacation, you'll have to learn to read the maps and ask questions!	<u>161</u>
15 I Wanna Shop Till I Drop Learning to ask about colors, sizes, material, and designs. You'll also learn how to express "this" and "that," "these" and "those."	<u>173</u>
16 Finally, A Home-Cooked Meal When you peruse the local food stores, you'll be able to ask for what you want, and in what quantities.	<u>187</u>
17 Let's Eat Out You can order a great meal in French and get everything you want, from soup to nuts. How to make an exclamation.	<u>205</u>
18 Let's Have Fun You'll learn how to ask your new French friends to do "fun" things. The adverbs in this chapter will help you describe your many abilities.	227
Part 4: Problems	<u>245</u>
19 Dealing with a Bad Hair Day and Getting Other Personal Services Whether you need to visit a hair salon or a dry cleaner, this chapter will help you shop for services and make comparisons.	247
20 Is There a Doctor in the House? Describe your symptoms and understand your diagnosis.	<u>263</u>
21 Oops, I forgot Getting the drugstore items you need. How to express yourself in the past tense.	<u>275</u>
22 I Have to Make an Important Phone Call Using the phone, proper greetings, and what to do if there's a problem.	<u>287</u>
23 Where's the Nearest Post Office? Whether you want to mail a letter or collect a parcel, this chapter will keep you out of the dead letter office.	<u>295</u>

Part 5: Let's Get Down to Business	<u>307</u>
24 I Want to Rent a Château How to get the apartment or house you want. The future. Using the conditional.	<u>309</u>
25 Money Matters Mini-dictionary of banking terms. Using the subjunctive.	<u>323</u>
Part 6: Answer Key	<u>335</u>

CONTENTS

Part 1: The Very Basics	<u>1</u>	
1 The Top Ten Reasons You Should Study French		
What's Your Fancy?	<u>4</u>	
Full Speed Ahead	<u>6</u>	
There's Nothing to Fear	<u>6</u>	
The Least You Need to Know	<u>7</u>	
2 Pronounce It Properly		
Do You Have Stress?	<u>10</u>	
Shall We Have a Liaison? Or Would You Prefer an Elision?	<u>10</u>	
Liaison	<u>10</u>	
Elision	<u>11</u>	
Accentuate the Positive	<u>11</u>	
Your Own Personal Accent	<u>11</u>	
Accent Marks	<u>12</u>	
There Sure Are a Lot of Vowel Sounds!	<u>13</u>	
So That's Why I Have a Nose	<u>17</u>	
Continuing with Consonants	<u>20</u>	
Practice Makes Perfect	<u>24</u>	
The Least You Need to Know	<u>24</u>	
3 You Know More Than You Think	<u>25</u>	
What You Already Know	<u>25</u>	
Perfect Cognates	<u>26</u>	
How Much Do You Understand Already?	<u>27</u>	

	Near Cognates	<u>28</u>
	Verb Cognates	<u>30</u>
	This Is Easy	<u>31</u>
	Give Your Opinions	<u>32</u>
	False Friends	<u>33</u>
	Are You Well Read?	<u>33</u>
	The Least You Need to Know	<u>34</u>
4 <i>A</i>	Are Idioms for Idiots?	<u>35</u>
	What's an Idiom?	<u>36</u>
	Slinging Slang	<u>36</u>
	What's the Difference Anyway?	<u>36</u>
	What Is It?	<u>36</u>

And You're Off	<u>37</u>
Putting Your Idioms to Use I (or You're Off and Running)	<u>38</u>
It's Time to	<u>38</u>
Putting Your Idioms to Use II (or What Time Is It?)	<u>39</u>
Go to Your Left, Your Right, Your Left	<u>39</u>
Putting Your Idioms to Use III (or Getting There in One Piece)	<u>40</u>
So, What Do You Think?	<u>41</u>
Putting Your Idioms to Use IV (or What's Your Opinion?)	<u>42</u>
How Do You Feel?	<u>42</u>
Putting Your Idioms to Use V (or What's Up?)	<u>43</u>
Baby It's Cold Outside	<u>43</u>
Putting Your Idioms to Use VI (or How's the Weather?)	<u>44</u>
It's In Your Hands	<u>45</u>
The Least You Need to Know	<u>46</u>
5 Good Grief, It's Grammar!	<u>47</u>
Groping at Grammar	<u>48</u>
Naming with Nouns	<u>48</u>
Versatile Verbs	<u>48</u>
Appropriate Adjectives	<u>48</u>
Active Adverbs	<u>49</u>
I'm Not an Idiot—I Know How to Use a Dictionary	<u>49</u>
Putting Your Dictionary to Work	<u>49</u>
A Proper Workout with Your Dictionary	<u>51</u>
The Least You Need to Know	<u>51</u>
6 Everything You Wanted to Know about Sex	<u>53</u>

Is It a Girl or a Boy?	<u>54</u>
Noun Markers	<u>54</u>
Singular Nouns	<u>55</u>
He Is/She Is	<u>59</u>
When There's More Than One Noun	<u>59</u>
Plural Nouns	<u>60</u>
Now There's More Than One	<u>61</u>
Other Plurals	<u>61</u>
Practice Those Plurals	<u>63</u>
What Have You Learned about Gender?	<u>63</u>
The Least You Need to Know	<u>64</u>

7 Let's Plan a Trip	
What's the Subject?	<u>66</u>
Subject Pronouns	<u>66</u>
Tu versus Vous	<u>67</u>
Il, Ils, Elle, Elles?	<u>68</u>
Verbs in Motion	<u>68</u>
Regular Verbs	<u>68</u>
The er Verb Family	<u>70</u>
Conjugation 101	<u>71</u>
The ir Verb Family	<u>71</u>
Conjugation 102	<u>71</u>
The re Verb Family	<u>72</u>
Conjugation 103	<u>72</u>
Ask Me Anything	<u>72</u>
Intonation	<u>73</u>
N'est-ce pas?	<u>73</u>
Est-ce que	<u>73</u>
Inversion	<u>74</u>
Ask Me if You Can	<u>75</u>
And the Answer Is	<u>75</u>
Verb Tables	<u>76</u>
The Least You Need to Know	<u>78</u>
Part 2: Travel	<u>79</u>
8 Meetings and Greetings	<u>81</u>
Making Friends	<u>82</u>

To Be or Not To Be	<u>83</u>
What's Your Line?	<u>84</u>
Idioms with être	<u>85</u>
Become Very Nosy	<u>86</u>
Obtaining Information the Easy Way	<u>87</u>
Obtaining Information by Using est-ce que	<u>87</u>
Obtaining Information by Using Inversion	<u>88</u>
Ask Away	<u>89</u>
The Least You Need to Know	<u>89</u>
9 I'd Like to Get to Know You	<u>91</u>
What a Family!	<u>92</u>
Are You Possessed?	<u>93</u>
Possession with de	<u>93</u>
Express These Relationships	<u>93</u>

Possessive Adjectives	<u>94</u>
State Your Preference	<u>95</u>
Let Me Introduce You	<u>95</u>
Can You?	<u>96</u>
Taking the Conversation a Little Further	<u>96</u>
Idioms with avoir	<u>97</u>
Using avoir	<u>97</u>
What's He/She Like?	<u>98</u>
Gender of Adjectives	<u>98</u>
More Than One? What Are They Like?	<u>103</u>
What's Your Position?	<u>104</u>
Complete the Descriptions	<u>104</u>
Personal Ads	<u>105</u>
The Least You Need to Know	<u>105</u>
10 Finally, You're at the Airport	
The Plain Plane	<u>108</u>
Airline Advice	<u>109</u>
On the Inside	<u>109</u>
Signs Everywhere	<u>110</u>
Going, Going, Gone	<u>112</u>
Can You Tell Me How to Get to?	<u>112</u>
So That's Where It Is	<u>112</u>
Giving and Receiving More Complicated Directions	<u>113</u>
Using Commands	<u>113</u>
Prepositions	<u>114</u>

	Contractions	<u>115</u>
	Are You Dazed and Confused?	115
	Get There!	<u>116</u>
	The Least You Need to Know	117
11	Getting to the Hotel	<u>119</u>
	Planes, Trains, and Automobiles	<u>120</u>
	Taking the Best Means of Transportation	<u>120</u>
	Something New	<u>121</u>
	Which Do You Prefer?	<u>121</u>
	Using quel	<u>122</u>
	Fill 'er Up	<u>122</u>
	Point Me in the Right Direction	125
	How Much Is It?	<u>126</u>
	What's Your Number?	<u>129</u>
	What Time Is It?	<u>129</u>

<u>131</u>

The Least You Need to Know

12 Hooray, You've Made It to the Hotel!	<u>133</u>
What a Hotel! Does It Have?	<u>134</u>
Expressing Need	<u>136</u>
Just in Case	<u>137</u>
Going to the Top	<u>138</u>
I'm Afraid There'll Have to Be a Change	<u>139</u>
cer Verbs	<u>140</u>
Using cer Verbs	<u>140</u>
ger Verbs	<u>141</u>
Using ger Verbs	<u>141</u>
yer Verbs	<u>142</u>
Using yer Verbs	<u>142</u>
e+consonant+er Verbs	<u>143</u>
Using e+consonant+er Verbs	<u>144</u>
é+consonant+er Verbs	<u>144</u>
Using é+consonant+er Verbs	<u>145</u>
The Least You Need to Know	<u>145</u>
Part 3: Fun and Games	<u>147</u>
13 What's the Weather?	<u>149</u>
It's 20 Degrees, but They're Wearing Shorts!	<u>150</u>
What's the Temperature?	<u>151</u>
But It Says in the Paper	<u>151</u>
The Forecast	<u>153</u>
What Day Is It?	<u>153</u>
This Is the Best Time of the Month	<u>154</u>

The Four Seasons	<u>155</u>
You Have a Date for What Date?	<u>156</u>
What's the Date?	<u>158</u>
What Do You Make of This?	<u>158</u>
Expressions with faire	<u>159</u>
Using faire	<u>160</u>
The Least You Need to Know	<u>160</u>
14 Let's Sightsee	<u>161</u>
Where Do You Want to Go?	<u>162</u>
What Do You Want to See?	<u>163</u>
I See	<u>163</u>
Making Suggestions in More Ways Than One	<u>164</u>
Making Suggestions	<u>164</u>
Other Phrases You Might Find Useful	<u>164</u>

What Do You Think?	<u>166</u>
Beyond the Blue Horizon	<u>167</u>
Going to Stay?	<u>168</u>
Coming	<u>169</u>
Where Are You Going?	<u>170</u>
Y Gads!	<u>170</u>
Using y	<u>171</u>
Make a Suggestion	<u>172</u>
The Least You Need to Know	<u>172</u>
15 I Wanna Shop Till I Drop	<u>173</u>
Now That's My Kinda Store!	<u>174</u>
Know Your Jewels	<u>175</u>
Clothing	<u>176</u>
Colors	<u>178</u>
Materials	<u>178</u>
Read the Labels	<u>179</u>
You're Putting Me On	<u>179</u>
What Do You Put On?	<u>179</u>
What's the Object?	<u>180</u>
Position of Object Pronouns	<u>181</u>
Using Direct Object Pronouns	<u>182</u>
Using Indirect Object Pronouns	<u>182</u>
Asking for What You Want	<u>182</u>
What Do You Prefer?	<u>183</u>
Expressing Opinions	<u>184</u>

-	_	

I'll Take This, That, One of These, and Some of Those	<u>185</u>
The Least You Need To Know	<u>186</u>
16 Finally, A Home-Cooked Meal	<u>187</u>
Shopping Around	<u>188</u>
Where Are You Going?	<u>189</u>
What's That Wine?	<u>196</u>
It's the Quantity That Counts	<u>197</u>
What's in the Fridge?	<u>199</u>
Getting What You Want	<u>199</u>
ir Irregularities	<u>200</u>
It's a Puzzle to Me	<u>202</u>
The Treat's on Me	<u>203</u>
The Least You Need to Know	<u>203</u>

17	Let's Eat Out	<u>205</u>
	Where Should We Go?	<u>206</u>
	Which Restaurant?	<u>206</u>
	We're Eating Out	<u>208</u>
	Garçon, What Do You Recommend?	<u>210</u>
	This Menu Is Greek to Me	<u>211</u>
	That's the Way I Like It	<u>213</u>
	Spice It Up	<u>215</u>
	Special Diets	<u>216</u>
	Send It Back Please	<u>217</u>
	Fancy Endings	<u>217</u>
	Drink to Me Only	<u>218</u>
	I'm Thirsty	<u>220</u>
	You Only Want Some, Not All?	<u>221</u>
	Room Service	<u>222</u>
	The Pronoun en	<u>222</u>
	Using en	<u>224</u>
	Should I or Shouldn't I?	<u>224</u>
	It Was Delicious	<u>224</u>
	How Was It?	<u>225</u>
	The Least You Need to Know	<u>225</u>
18	Let's Have Fun	<u>227</u>
	Are You a Sports Fan?	<u>228</u>
	Would You Like to Join Me?	<u>230</u>
	Extend an Invitation	231

Accepting an Invitation	<u>231</u>
Refusing an Invitation—Making Excuses	<u>232</u>
Showing Indecision and Indifference	<u>232</u>
Let's Do Something Else	<u>233</u>
Do You Accept or Refuse?	234
By the Sea	<u>234</u>
At the Movies and on T.V.	<u>235</u>
Expressing Your Opinion	<u>236</u>
I Think	<u>237</u>
At a Concert	<u>237</u>
Jouer à vs. Jouer de	<u>237</u>
How Well Do You Do Things?	<u>238</u>
Exceptions to the Rule	<u>240</u>
Position of Adverbs	<u>242</u>
How Well Do You Do?	<u>242</u>
The Least You Need to Know	<u>243</u>

Part 4: Problems	<u>245</u>
19 Dealing with a Bad Hair Day and Getting Other Personal Services	<u>247</u>
My Hair Needs Help, Now!	<u>248</u>
Expressing Your Preferences	<u>249</u>
I'm Having Problems	<u>250</u>
At the Dry Cleaner's—à la Teinturerie	<u>251</u>
At the Laundry—à la Blanchisserie or à la Laverie Automatique	<u>252</u>
At the Shoemaker's—Chez le Cordonnier	<u>253</u>
I Need These Shoes	<u>253</u>
At the Optometrist's—Chez l'Opticien	<u>254</u>
I Need Them Now	<u>254</u>
At the Jeweler's—Chez le Bijoutier	<u>255</u>
It's My Watch	<u>255</u>
At the Camera Shop—au Magasin de Photographie	<u>255</u>
I Need a New Camera	<u>256</u>
Other Services	<u>256</u>
More Stress	<u>256</u>
Using Stress Pronouns	<u>257</u>
Relieve My Stress	<u>258</u>
Comparison Shopping	<u>259</u>
Make a Comparison	<u>260</u>
The Least You Need to Know	<u>261</u>
20 Is There a Doctor in the House?	<u>263</u>
Where Does It Hurt?	<u>264</u>
You Give Me a Pain in the	265

I Don't Feel So Hot	<u>267</u>
This Is What You Have	<u>267</u>
How Long Have You Felt This Way?	<u>269</u>
I'm Suffering	<u>270</u>
Tell the Truth	<u>270</u>
What Are You Doing to Yourself?	<u>270</u>
Reflexive or Not?	<u>271</u>
Position of the Reflexive Pronoun	<u>273</u>
Using Reflexive Verbs	<u>274</u>
Commanding Reflexively	<u>274</u>
The Least You Need to Know	<u>274</u>

21	Oops, I Forgot	<u>275</u>
	From Finding Drugs to Finding Toothpaste	<u>276</u>
	Special Needs	<u>278</u>
	Have It On Hand	<u>278</u>
	Come with Me	<u>278</u>
	Are You Living in the Past?	<u>279</u>
	Forming the Passé Composé	<u>279</u>
	The Helping Verb Avoir	<u>280</u>
	Forming the Past Participle of Regular Verbs	<u>280</u>
	Saying No in the Past	<u>280</u>
	Did You or Didn't You?	<u>281</u>
	Forming a Question in the Past	<u>281</u>
	Asking a Negative Question in the Past	<u>282</u>
	Ask Questions	<u>282</u>
	Past Participles of Irregular Verbs	<u>282</u>
	The Helping Verb être	<u>283</u>
	What Did They Do?	<u>286</u>
	What Didn't You Do Today?	<u>286</u>
	The Least You Need to Know	<u>286</u>
22	2 I Have to Make an Important Phone Call	<u>287</u>
	How Do I Use This Thing?	<u>288</u>
	Phone Home	<u>290</u>
	Special Needs	<u>290</u>
	Hello? Who's This?	<u>291</u>
	Whoops, I'm Having a Problem	<u>292</u>

What Do You Have to Do?	<u>293</u>
I Can't Talk Now	<u>293</u>
What Did You Do to Yourself	<u>293</u>
Excuses	<u>294</u>
The Least You Need to Know	<u>294</u>
23 Where's the Nearest Post Office?	<u>295</u>
Will My Letter Get There?	<u>295</u>
Getting Service	<u>297</u>
At the Post Office	<u>298</u>
I Want to Send a Telegram	<u>298</u>
What Should I Write?	<u>299</u>
Can You Read This?	<u>299</u>
What Do You Know about This?	<u>300</u>
What's the Difference?	<u>301</u>
Savoir or Connaître?	<u>301</u>

What Were You Doing?	<u>302</u>
Formation of the Imperfect	<u>302</u>
The Passé Composé vs the Imperfect	<u>304</u>
Passé Composé or Imparfait?	<u>305</u>
The Least You Need to Know	<u>306</u>
Part 5: Let's Get Down to Business	<u>307</u>
24 I Want to Rent a Château	<u>309</u>
I Want to Rent a Château	<u>310</u>
All the Comforts of Home	<u>312</u>
Let's Buy Furniture	<u>313</u>
Buying or Renting	<u>313</u>
Cracking the Code	<u>314</u>
There's Hope for the Future	<u>316</u>
Aller + Infinitive	<u>316</u>
Today's Plans	<u>316</u>
The Future Tense	<u>316</u>
The Future Tense of Shoe Verbs	<u>317</u>
Verbs Irregular in the Future	<u>318</u>
What Are the Conditions?	<u>319</u>
Formation of the Conditional	<u>319</u>
The Conditional of Shoe Verbs	<u>320</u>
Irregular Verbs in the Conditional	<u>321</u>
What Would You Do?	<u>321</u>
The Least You Need to Know	<u>321</u>
25 Money Matters	<u>323</u>

Get Me to the Bank	<u>324</u>
Transactions I Need to Make	<u>327</u>
I Need More Money	<u>329</u>
Formation of the Present Subjunctive	<u>330</u>
Shoe Verbs	<u>330</u>
Verbs Irregular in the Subjunctive	<u>332</u>
What Do You Have to Do?	<u>333</u>
Other Expressions of Need Taking the Subjunctive	<u>333</u>
The Least You Need to Know	<u>333</u>
Part 6: Answer Key	<u>335</u>
Index	<u>361</u>

FOREWORD

As the eyes are windows to the soul, language provides insight and depth to our understanding of another culture. In fact, knowledge of another language enhances understanding of our own language, and generally it strengthens our ability to communicate more effectively in both.

Images of France and French language have fascinated Americans of all ages throughout our history. Its sound and rhythm are particularly beautiful to the ear and emphasized by a culture that evokes images of fine art, literature, wine, and culinary delights, not to mention romantic love and sex appeal.

It also evokes terror.

Those of us who are perfectionists or can't fathom speaking a French word outside the context of the latest American or British pop tune with a French refrain know what I'm talking about. Those of us who have tried using our high school French on a French waiter know that response that strikes fear in one's heart. You know the one I'm talking about. The one that says in only slightly accented, but perfect English, "I beg your pardon, what did you say you wanted?" Of course, the only thing worse than that is if he actually answers you—in French! Then you have to actually understand his response and pray for the correct reply.

If this troubles you, then hope and salvation are only pages away. Whether you're a beginner or have a few years of French language training under your belt, the *Complete Idiot's Guide to Learning French On Your Own* makes the basics basic and the harder stuff, well, simpler.

It is the primer that will give you the guideposts you'll need to learn this beautiful tongue while reducing your fear of learning it. Whether you fear mastering the accent, or the dreaded subjunctive, there are tips to enlighten you and rules written in a vernacular that any American or English reader can understand.

At the French Institute Alliance Française, New York's French Cultural Center, we immerse our students in French language training, complemented by French films, an electronic learning center, a full French library, and diverse live cultural programs from France and Francophone countries. As the first American Director in over twenty years, my French was more than a little rusty. The first thing I did upon being appointed was to buy a good French-English dictionary. The second thing I would have done—had it been published at the time—would have been to buy the *Complete Idiot's Guide to Learning French On Your Own*—the perfect complement to the uninitiated, the frightened—or the perfectionist who just wants to get it right.

DAVID S. BLACK EXECUTIVE DIRECTOR FRENCH INSTITUTE ALLIANCE FRANÇAISE

INTRODUCTION

Years ago, extensive worldwide travel was simply beyond the reach of most of us. Today, modern technology has made the world a smaller place and has put it at our doorstep. It is now up to you to seize every opportunity to discover it and to broaden your horizons, because yesterday's dreams have become today's reality.

Learning French will allow you to open doors to countless opportunities, experiences, and adventures that beckon you at every turn. It will open your eyes, ears, heart, and soul to new cultures, new ideas, new perspectives, and new situations. The bottom line is, you just never know when it will prove to be the handiest, most useful tool you possess. Read the directions, study the language, and learn to use it slowly, carefully, and with love.

This user-friendly book was designed to help you enjoy your learning experience to the fullest. The light, simple, clearcut approach will instill all the confidence you need to be a successful, competent speaker.

Why and How this Book Is Meant for You

The six parts of this book will take you from the very basics to more extensive knowledge of the patterns of the language. Keep in mind that this is not a phrase book, a dictionary, a grammar book, or a tour book. Rather, it is a combination of the four, with an emphasis on teaching you to communicate effectively in everyday situations: to socialize, to give and obtain information, to express your opinions, to persuade friends and family members to follow a course of action and, plainly and simply, to help you get what you want when you want it. Students, tourists, and business people alike will find this book useful, informative, and easy to use. Each chapter is based on a theme that ties together vocabulary, useful phrases, and grammar, and that provides authentic materials and activities that will give you a better understanding of French-speaking people and immerse you in their culture. Here's what the book covers:

Part 1, "The Very Basics," begins by discussing why French should be a part of your life, is followed by a phonetic pronunciation guide designed for the shy and easily intimidated speaker, and then proceeds to show you just how much French you know before you even get started. Idioms, slang, and typical gestures are presented, as well as basic, elementary grammar terms and rules. Almost immediately you will be able to engage in simple conversations and ask and answer easy questions.

Part 2, "Travel," will help you to plan and take a trip. You'll learn how to express greetings and salutations, and introduce, speak about, and describe yourself and your traveling companions. You'll even be able to ask nosy questions. There's a chapter to help you find

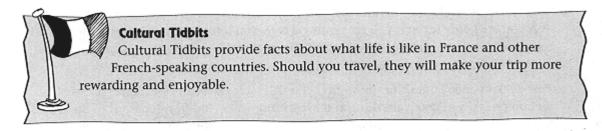
your way around the airport, and another that will help you get transportation to wherever you are going (even if you are renting a car). You'll find yourself a pro at giving and receiving directions. Finally, this part will ensure that you get the room you want, with all the creature comforts you desire.

- **Part 3,** "Fun and Games," promises that you will have the greatest experience ever. This section presents in detail anything and everything you could possible want to do in a foreign country: sports, concerts, museums, tourist attractions. You will learn how to interpret the weather report, express your opinions and preferences, and make suggestions. More important, the two chapters on food will enable you to understand and expertly order from a menu, and ensure that you dine on the finest dishes that French cuisine has to offer—even if you follow a special diet. Finally, the chapter on shopping will allow you to buy whatever your heart desires, from *haute couture* fashions (don't worry, everything will fit if you use the conversion tables) to souvenirs for your loved ones.
- **Part 4,** "Problems," prepares you for them all. You'll be able to phone home, receive medical attention and assistance, and get your hair done, clothes cleaned, camera fixed, glasses repaired, shoes resoled, prescriptions filled, and mail delivered. You'll even be able to explain what happened in the past.
- **Part 5,** "Let's Get Down to Business," helps you deal with common business transactions. This section includes a mini-dictionary for banking terms. When you're through with this chapter, you'll even be able to buy or rent a piece of property abroad and be able to express your present and future needs.
- Part 6, "Answer Key," gives you the answers to all of the exercises in this book.

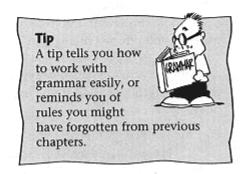
By the time you have finished this book, you will have studied and practiced skills that will enable you to feel confident in social and business situations where French is required. It is simply a matter of finding the time, being patient, making the effort to test your abilities, and creating your own adventure.

Extras

Besides all the vocabulary lists, useful phrases, and grammatical explanations, this book has lots of useful and interesting information provided here and there in sidebars throughout the text. The following icons set these tidbits apart:







Acknowledgments

I would like to acknowledge the contributions, input, support, and interest of the following people:

Natercia Alves, Marie-Claire Antoine, Monika Bergenthal, Vivian Bergenthal, Richard Calcasola of Maximus Hair Salon, Nancy Chu, Trudy Edelman, Richard Edelman, Marc Einsohn, Barbara Gilson, Robert Grandt, François Haas of the Office of the French Treasury, Martin Hyman, Roger Herz of Roger Herz, Inc., Christina Levy, Nancy Lasker of L'Oréal, Max Rechtman, Marie-Madeleine Saphire, and Barbara Shevrin.

This book is dedicated to:

- My wonderfully patient and supportive husband, Douglas
- My incredibly loving and understanding sons, Eric and Michael
- My proud parents, Jack and Sara Bernstein
- My superior consultant and advisor, Roger Herz
- My mentor from the very beginning, Yetta Rosenblum
- The memory of a very special gentleman, Ernest Rothschild—a true professional

PART 1 THE VERY BASICS

1 The Top Ten Reasons You Should Study French	<u>3</u>
2 Pronounce It Properly	<u>9</u>
3 You Know More Than You Think	<u>25</u>
4 Are Idioms for Idiots?	<u>35</u>
5 Good Grief, It's Grammar!	<u>47</u>
6 Everything You Wanted to Know about Sex	<u>53</u>
7 Let's Plan a Trin	65



Chapter 1 The Top Ten Reasons You Should Study French



In This Chapter

- ➤ The many virtues of the French language
- ➤ Where you can use French
- Developing a learning strategy
- ➤ Why you shouldn't be afraid

You've picked up this book, and you're probably wondering, "Should I or shouldn't I?" You're probably asking yourself if it will be difficult, if you'll have the time, if it's going to be worth the effort, and if you'll stick with it. My name may not be Dave, but here are my top ten reasons why you need to study French:

- 10. You love Colette's romance novels.
- **9.** You'd like to root for the Montréal Canadiens in French.
- **8.** You loved *Les Misérables* so much that you decided to read the original version in its entirety—all 600 plus pages.
- 7. You want to avoid ordering francs with mustard and sauerkraut.
- **6.** You never know when you're going to run into Catherine Deneuve.

- **5.** You want to impress your date at a French restaurant.
- **4.** You love French movies but find the subtitles too distracting.
- **3.** They won't let you onto the topless beach in Martinique without it.
- **2.** Two words: French Fries.

And finally, the best reason of all:

1. You want to meet St. Exupéry's "Little Prince."

Are you totally convinced that French is the language for you? Now that I have your undivided attention, let's look at some more down-to-earth, realistic reasons you should study French.

What's Your Fancy?

The following are some serious reasons why you might want to study French:

- **10.** You're a musician, and France is a country where culture is taken seriously. You long to go to *L'Opéra* and admire its sculptured façade, its magnificent marble staircase, and its elegant foyer. You really like classical music (although you'd never admit it to your friends) and would like to enjoy the operas you love in their native language: *Carmen* by Bizet, *Faust* by Gounod, *Manon* by Massenet, *Samson et Dalila* by Saint-Saëns. Yes, you want to take your studies further.
- **9. You're an artist.** Your dream is to sit in the Place du Tertre in Montmartre and paint watercolor scenes of Paris or do charcoal portraits of the tourists who stop by your easel to admire your work. You're pulled to Paris by its many museums: the Musée du Louvre with its *Mona Lisa* and *Venus de Milo;* the Musée d'Orsay with its impressionist collection; the Centre Georges-Pompidou with its fabulous modern art museum; the well-hidden Musée Picasso; and many more. You long to have a picnic lunch at the Musée Rodin while you sit and admire *Le Penseur (The Thinker)* or *Le Baiser (The Kiss)*. Art is your life, and you want to study in a place where it is respected and loved.
- 8. You love French movies and long to understand the actors without the distraction of poorly translated subtitles.
- **7. You're not greedy, but you do want to make more money.** France, a leading nation in the European Economic Community, has the fourth largest economy in the world, and you'd like to take advantage of that. *Haute couture* (high fashion), perfume, leather goods, precision instruments, automobiles, chemical and pharmaceutical products, and jewelry are all thriving French industries—France is a European leader.

- **6. You want to prove you're smart.** The French language has the reputation of being difficult. This dates back to a time when only the smartest junior-high-school students were offered French. Of course, anyone who's ever studied French knows that it really isn't any more difficult than any other foreign language.
- **5. You want to live in a French-speaking country.** You love the language, you love the people, or maybe you've been relocated by your company. Whatever the reason, if you're going to be staying in a French-speaking country for an extended period of time, you've got to learn the language.
- **4.** You love to cook and have a special passion for fabulous dishes and desserts. You want to go to original sources and to understand all the food terms and culinary techniques. If you decide to take a cooking course in France, you want to know what's going on.
- **3.** You love to eat. Do you consider yourself a gourmet? If so, then a basic knowledge of French, especially the culinary terms, is a must. Whether you prefer *nouvelle*, *haute*, or traditional cuisine, Cajun specialties, regional or native dishes, French cooking is truly considered the world's greatest. Whether you eat in Paris or New Orleans, Algeria or Port-au-Prince, the city or the country, you can be sure that the food you are served is fresh and appetizing, and that it has been expertly and lovingly prepared by a chef who takes great pride in his or her work. And a good French wine accompanying your meal is a tribute to the prestige and excellence of this industry in France.
- 2. You want to be totally irresistible, and you truly believe that speaking French will attract that special someone. You're probably right. French, more than any other language, has the reputation of being "the language of love." It doesn't even matter what you say. Just whisper any of the beautiful, flowing, songlike phrases in someone's ear to "Wow!" them and to make their heart beat faster. It's practically foolproof.
- 1. You love to travel. In addition to France, there are more than 40 French-speaking countries in the world, where more than 100 million people speak French on a daily basis. Whether you travel for business or pleasure, romance or adventure, excitement or relaxation, your choices include: sensuous tropical islands with white, sandy beaches; lush rain forests with luxuriant, native vegetation; tempting snowcovered mountains perfect for winter sports; sweaty, sultry jungles where special thrills lurk everywhere; fortified ancient villages where history comes to life or bustling, modern cities where the future rapidly unfolds. You don't have to go far: Louisiana, Maine, New Hampshire, Vermont, Massachusetts, Canada, or you could find yourself across the globe in distant, exotic lands in Africa or Asia. Perhaps you will simply be one of the more than 60 million tourists who visit France each year. The possibilities and opportunities are endless.

Full Speed Ahead

The best way to become proficient in something is to plunge right in. Immerse yourself in anything and everything that is French. Have a love affair with the language and the culture. Follow these suggestions to ensure a long-lasting and fulfilling relationship:

- Examine your goals, honestly evaluate your linguistic abilities, and pace yourself accordingly. Take your time, don't rush, and set aside special time each day that you devote only to French.
- Invest in or borrow a good bilingual dictionary. Pocket varieties (usually running between \$6 and \$10) may suit the needs of some learners but prove somewhat deficient for others. Carefully peruse what is available in your local bookstore or library before making a decision on what is best for you. Current popular dictionaries that are easy to use and that provide a comprehensive listing of current, colloquial vocabulary words are:

Collins-Robert (approximately \$25)

Larousse (approximately \$50)

- Take advantage of all opportunities to listen to the language. Rent French movies and try not to read the English subtitles. If broadcast in your area, listen to public service radio or television stations that provide French programs. Search bookstores and public or college libraries for language tapes that will help you hear and master the French sound system. Create your own tapes and use them to perfect your accent. Ask to use language laboratories and computer programs that are available in many high schools and universities.
- Read everything you can get your hands on: fairy tales, children's books, comic books (*Astérix* is my personal favorite), newspapers: *Le Monde, France-Soir, Le Figaro, Libération, Le Dauphiné Libéré,* magazines: *Paris Match, Elle, L'Express, Marie-Claire*. If you're not too bashful, read aloud and practice your pronunciation and comprehension at the same time.

Create *un coin français* (a French corner) in a convenient spot in your home. Decorate it with posters or articles. Label items whose names you want to learn and display them for easy viewing. Keep all your materials together and organized in this special French spot.

There's Nothing to Fear

Some people are truly afraid to study a foreign language. They think that it'll be too much work, too hard, too time-consuming. In reality, if you take it slow and don't allow yourself to become overly concerned with grammar and pronunciation, you will manage very well. To help you feel more at ease, try to remember the following:

- **Don't be intimidated by the grammar.** Everyone makes mistakes—even native speakers. And besides, usually only one or two correct words (especially verbs) will enable you to be understood.
- **Don't be intimidated by the pronunciation.** Put on your best French accent, don't be shy, and speak, speak, speak. In any country, there are many different regional accents. Certainly yours will fit in somewhere!
- **Don't be intimidated by the French.** They are perfectly lovely people and accept anyone who makes a sincere attempt to communicate.
- Don't be intimidated by the reputation French has for being difficult. As you will see, almost immediately, French is easy and fun.

Bonne chance! (Buhn shahNs!) Good luck! Let's begin tout de suite (toot sweet) (immediately)!

The Least You Need to Know

- Everyone, from every walk of life, can find a reason to study French.
- French is a very useful language to know because it is spoken throughout the world.
- You can get by even if your grammar and pronunciation are less than perfect.
- There's nothing to fear. Learning French really isn't that difficult.
- To become a *francophone* (French speaker), you must first be a *francophile* (lover of French).

Chapter 2 Pronounce It Properly



In This Chapter

- > The stress of it all
- > Finding fluidity
- > Getting the accent
- > Phonetically yours

When you speak French, you want to sound like they do in the movies: irresistible, romantic, sexy, sophisticated, chic. It's only natural. So lose your inhibitions, put on your best French accent, and repeat and practice the sounds of the language. Although different from English, these sounds are not too difficult to master. Just follow the rules, learn the proper pronunciation of the phonetic symbols, be patient, and you're on your way!

This is a *work* chapter. It's not terribly exciting, it's not particularly fun, and it's not especially amusing—but don't be reluctant to see it through. Just like anything you might have to learn (a sport, a hobby, a trade or profession), there's work involved, and you must be committed to putting in a certain amount of effort. Think of learning a language as a mental fitness routine. Start slowly and carefully work up to a pace that suits you. Remember, you don't want to burn yourself out at the first workout. So give it your best shot and practice, practice,

Do You Have Stress?

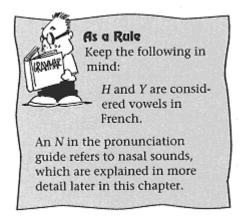


In French, each syllable of a word has just about equal stress, so when speaking, try to pronounce each syllable of a word with equal emphasis. When you remember, place a slightly stronger emphasis on the last syllable of a group of words. Speak smoothly, speak musically, and speak evenly. My best advice: For maximum results, stay on an even keel.

Shall We Have a Liaison? Or Would You Prefer an Elision?

Liaison (linking) and *elision* (sliding) are two linguistic elements of the French language that give it its fluidity and melodious beauty.

Liaison



Liaison refers to the linking of the final consonant of one word with the beginning vowel of the next word. There are many rules in French explaining when a liaison is mandatory, optional, and forbidden. I could go on for pages boring you with rules you'll probably never remember. For that reason, simply follow the pronunciation guide provided in this chapter and the phonetic keys for words and phrases throughout the book. Make a liaison when you see that the pronunciation of the last consonant sound of one word precedes the beginning vowel of the next word. Look at the first example to get a better idea. The first word is *vous*, pronounced *voo*. Its final *s* (pronounced *z*) is linked to the beginning of the next word, *arrivez*. The pronunciation of this word is now *zah-ree-vay*, and the necessary liaison has been painlessly achieved. When in doubt, follow the guide.

Words	Liaison
Vous arrivez	voo zah-ree-vay
mon ami	mohN nah-mee

Elision

Elision occurs when there are two pronounced vowel sounds: one at the end of a word, and the other at the beginning of the next word. The first vowel is dropped and replaced by an apostrophe. To pronounce the words, simply slide them together. If you try to say them separately, the vowel sounds will clash, and you will probably feel like you have a word stuck in your throat. Elision is a very natural device and gives the language fluidity. The following is an example of elision:

Words	Elision	Pronunciation
Je arrive	J'arrive	zah-reev
le hôtel	l'hôtel	lo-tehl

Accentuate the Positive

If this is your first experience with a foreign language, you'll probably be mystified by accent marks. Just think of them as pronunciation guideposts that will help you speak like an old pro.

Your Own Personal Accent

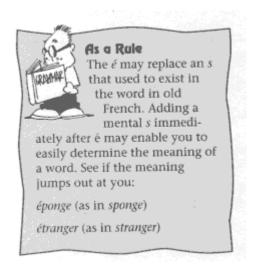
For some, French pronunciation is a breeze. If you are lucky enough to have been born with a "good ear," chances are you can carry a tune or play a musical instrument. You'll imitate the lilt, intonation, and stress without a problem.

For most of us, however, pronunciation is not without problems. If this is you, you're in good company. Consider my former college French literature teacher, a Rhodes scholar from Oxford University, who later went on to become chairman of the Romance Language Department. He was charming, interesting, sweet, very, very intellectual, well-read, and knowledgeable. He also had the worst French accent I have ever heard. He pronounced every word, every syllable, every letter so harshly and with such stress and emphasis that the students would sit in class squinting in pain. He butchered the pronunciation so much that it was memorable.

In my more naïve days, I often wondered why he would teach a language he obviously had so much trouble speaking. When I think back, I realize that it really didn't matter at all. Why? Because we all understood him despite his terrible pronunciation. And that *débutant(e)s*, is a very valuable lesson for us all. No matter what you sound like (and you couldn't sound any worse than this teacher), if you use the correct vocabulary words, you will be able to make yourself understood. That should be your goal. Nobody is going to laugh at you; they might just say "Pardon" more than usual. In the end, your level of

competence in pronunciation is no big deal. So relax, try your best, and, above all, don't be discouraged.

Accent Marks



There are five different accent marks in French that may be used to change the sounds of letters (é versus è, a versus â, and so on), to differentiate between the meanings of two words whose spellings are otherwise the same (a has and à to, at, ou or and où where, and so on) or to replace an s that was part of the word many centuries ago in old French.

An accent aigu (') is seen only on an e (').

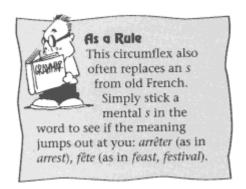
é produces the sound (ay), as in day.

An accent grave (`) is used with a (à), e (è), and u (ù).

On an e, an accent grave produces the sound of (eh) as the e in the English word met.

It doesn't change the sound of the a (à) or u (ù).

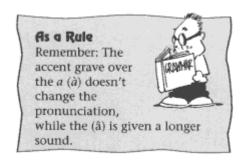
An accent *circonflexe* may be used on all vowels: â, ê, î, ô, û. The vowel sounds are longer for â and ô, are slightly longer for ê, and are imperceptible on î and û.



A *cédille* (ς) is used only on a c (ς). When the c comes before a, o, or u, it means that you pronounce the letter as a soft c (the sound of s).

A *tréma* (··) occurs on a second vowel in a series. This accent indicates that the two vowels are pronounced separately, each having its own distinct sound: Haïti (*ay-ee-tee*), Noël (*noh-ehl*).

There Sure Are a Lot of Vowel Sounds!



French vowels are a bit complicated. Why? In general, each vowel has a number of different sounds, and there are specific rules and accent marks that help you determine how a vowel is to be pronounced. I've included some practice exercises to help you. Some of the sentences are pretty silly, but they will help you learn how to pronounce the vowel sounds.

French Letter	Symbol	Pronunciation Guide
a, à, â	ah	Say a as in sp a

Open wide (but not too wide) and say ahhh....

ça la	ma	sa	ta	va	papa	Canada
sah lah	mah	sah	tah	vah	pah-pah	kah-nah-dah

French Letter	Symbol	Pronunciation Guide
é final <i>er</i> and <i>ez</i> ; <i>es</i> in some one-syllable words; a few <i>ai. et</i> combinations	ay	Say ay as in day

é, final *er*, and *ez* are always pronounced *ay*. Instead of driving yourself crazy trying to remember the rules (which are vague), just look at the following guide.

bébé	télé	météo	été	René
bay-bay	tay-lay	may-tay-o	ay-tay	ruh-nay
danser	arriver	désirer	parler	tourner
dahN-say	ah-ree-vay	day-zee-ray	pahr-lay	toor-nay
chez	nez	allez	passez	assez
shay	nay	ah-lay	pah-say	ah-say

des	les	mes	tes	ces
day	lay	may	tay	say
ai	gai			
ay	gay			
et				
ay				

As a Rule

et (meaning and) and ai (used with j' meaning I have) will obviously crop up a lot.
Because of their high frequency, it's best to learn them as soon as possible.
You'll be glad you did.

French Letter	Symbol	Pronunciation Guide
<i>e</i> in one-syllable words or in the middle of a word followed by a single consonant	uh	Say e as in the

Again, this is another rule that requires too much thought for simple conversational French. Consult the pronunciation guide until the rule becomes second nature.

ce	je	le	ne	de
suh	zhuh	luh	nuh	duh
regarder	demander	prenons	venir	repasser
run-gahr-day	duh-mahN-day	pruh-nonN	vuh-neer	ruh-pah-say

French Letter	Symbol	Pronunciation Guide
\hat{e} , \hat{e} , and e (plus two consonants or a final pronounced consonant) et , ei , ai	eh	Say e as in met

At this point, don't overwhelm yourself with rules. When in doubt, let the guide do the work for you. With practice, you'll get the hang of it.

très	mère	père	achète	bibliothèque
treh	mehr	pehr	ah-sheht	bee-blee-oh-tehk

fête	tête	être	même	prêter
feht	teht	ehtr	mehm	preh-tay
est	sept	rester	concert	Suzette
eh	seht	reh-stay	kohN-sehr	sew-zeht
quel	sel	chef	cher	cette
kehl	sehl	shehf	shehr	seht
ballet	bonnet	jouet	complet	cabinet
bah-leh	bohN-neh	zhoo-eh	kohN-pleh	kah-bee-neh
seize	treize	Seine	peine	pleine
sehz	trehz	sehn	pehn	plehn
aider	jamais	chaise	mais	américaine
eh-day	zhah-meh	shehz	meh	ah-may-ree-kehn

French Letter	Symbol	Pronunciation Guide
i, î, y, ui	ee	Say <i>i</i> as in <i>magazine</i>

Smile and show your teeth when you say ee.

il	ici	midi	timide	visiter
eel	ee-see	mee-dee	tee-meed	vee-zee-tay
Sylvie	lycé	mystère	dêne	île
seel-vee	lee-say	mee-stehr	deen	eel
huit	nuit	qui	guide	bruit
weet	nwee	kee	geed	brwee

French Letter	Symbol	Pronunciation Guide
i + ll il when preceded by a vowel	у	Say y as in your

For the ill, ail, or eil combinations, remember to keep the l silent.

fille	famille	gentille	billet
fee-y	fah-mee-y	zhahN-tee-y	bee-yeh
travail	soleil	oeil	détail
trah-vahy	soh-lehy	uhy	day-tahy

French Letter	Symbol	Pronunciation Guide
i + ll in these words only	eel	Say the word eel

Every rule has an exception; or in this case, because there aren't too many, the words might be worth memorizing—especially because they're used frequently.

ville	village	mille	million	tranquille
veel	vee-lahzh	meel	mee-lyohN	trahN-keel
French Letter		Symbol	Pronunciation	n Guide
o (before se),		0	Say o as in no	
o (last pronounce word), ô, au, eau				

Keep your lips rounded to pronounce this very open o sound. Once again, for o, there are many letter combinations you will have to learn eventually. For the time being, follow the pronunciation guide.

radio	trop	mot	stylo	vélo
rah-dyo	tro	то	stee-lo	vay-lo
hôtel	allô	tôt	bientôt	hôpital
o-tehl	ah-lo	to	byaN-to	o-pee-tahl
au	aussi	jaune	autre	auteur
0	o-see	zhon	otr	o-tuhr
eau	beau	cadeau	gâteau	manteau
0	bo	kah-do	gah-to	mahN-to

French Letter	Symbol	Pronunciation Guide
o when followed by a pronounced consonant other than s	oh	o as in love

This *o* sound is not nearly as rounded and open as the one before. It may take some practice to distinguish between the two. If you can't, don't worry—chances are no one is listening that closely anyway. As you practice, try to hear the difference.

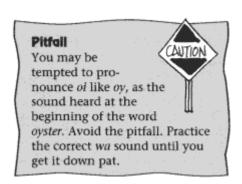
notre	pomme	donner	téléphone	octobre
nohtr	pohm	doh-nay	tay-lay-fohn	ohk-tohbr

French Letter	Symbol	Pronunciation Guide
ou, où, oû	00	Say oo as in tooth

Round your lips to say oo.

toujours	écouter	douze	doux	beaucoup	où	goût
too-zhoor	ay-koo-tay	dooz	doo	bo-koo	00	goo

French Letter oy, oi	Syr wa	mbol h		nunciation Guide w as in watch	,
moi	trois	soir	froid	voiture	pourquoi
mwah	trwah	swahr	frwah	vwah-tewr	poor-kwah
voyage	voyez				
vwah-yahzh	vwah-yay				
French Letter	S	ymbol	Pror	nunciation Guide	



ew

u, û

There really is no English sound that is equivalent to the French u sound. Try the following for best results: Say the sound oo as in Sue while trying to say ee as in see. As you try to make the sound, concentrate on puckering your lips as if you just ate a very sour pickle. That's about as close as you can get. If you say oo, don't worry, you'll be understood. This is a foreign sound that requires concentration and practice.

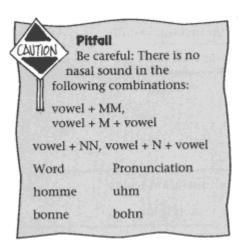
No equivalent

super	sur	tu	du	une	salut
sew-pehr	sewr	tew	dew	ewn	sah-lew

So That's Why I Have a Nose

You must use your nose and your mouth to produce a French nasal sound	. Here's how it's done.	Hold your nose,
then use your mouth to say the vowel sound. It's that simple. Of		

course you're not going to walk around with your hand on your nose. That's just a technique to get you started and to make you aware of what a nasal sound should sound like. We are so accustomed to taking English pronunciation for granted that we never stop to consider how we produce certain sounds. When learning a foreign language, it's sometimes necessary to pause and think about the sounds we want to make.



Nasal sounds will occur when a vowel is followed by a single N or M in the same syllable. In the pronunciation guide, you will see a vowel sound followed by N. This indicates that you must make a nasal sound.

French Nasal	Symbol	Pronunciation Guide
an (am), en (em)	ahN	Similar to on with little emphasis on n

Now hold your nose, say *on*, and you'll quickly get the hang of it. Watch for the *N* indicating the vowel sound.

français	dans	anglais	grand
frahN-seh	dahN	ahN-gleh	grahN
lampe	maman	ambiance	ambition
lahNp	mah- $mahN$	ahN-byahNs	ahN-bee-syohN
en	encore	souvent	attendre
ahN	ahN-kohr	soo-vahN	ah-tahNdr
décembre	temps	sembler	employé
day-sahNbr	tahN	sahN-blay	ahN-plwah-yay

French Nasal	Symbol	Pronunciation Guide
in (im), ain (aim)	aN	Similar to <i>an</i> with little emphasis on <i>n</i>

Hold your nose again and practice the sounds:

cinq	Martin	cousin	demain	américain
saNk	mahr-taN	koo-zaN	duh-maN	ah-may-ree- kaN
simple	important	impossible	impatient	faim
saNpl	aN-pohr-tahN	aN-poh-seebl	aN-pah- syahN	faN

French Nasal	Symbol	Pronunciation Guide
oin	waN	Similar to wa of wag

You should be getting the hang of nasals by now. Try these:

	coin	moins	point	soin
loin			•	

lwaN kwaN mwaN pwaN swaN

French Nasal	Symbol	Pronunciation Guide	
ien	yaN	Similar to yan of Yankee	

Try these sounds:

rien vient italien Lucien

byaN ryaN vyaN ee-tahl-yaN lew-syaN

French NasalSymbolPronunciation Guideon (om)ohNSimilar to on as in long

Here are some more to try:

on	bon	sont	non	onze	pardon
ohN	bohN	sohN	nohN	ohNz	pahr-dohN
tomber	bombe	comprendre	compter	combien	
tohN-bay	bohNb	kohN-prahNdr	kohN-tay	kohN- byaN	

French Nasal	Symbol	Pronunciation Guide
un (um)	uhN	Similar to <i>un</i> as in <i>under</i>

Be patient for the last of the nasal sounds:

un	brun	lundi	parfum	emprunter
uhN	bruhN	luhN-dee	pahr-fuhN	ahN-pruhN-tay

Continuing with Consonants

Most final consonants are not pronounced except for final c, r, f, and l (think of the word careful). Final s is not pronounced in French, so avoid the temptation. Doing so will quickly unveil your amateur status.

Eric	Luc	avec	parc
ay-reek	lewk	ah-vehk	pahrk
amour	bonjour	tour	cour
ah-moor	bohN-zhoor	toor	koor
neuf	sauf	chef	actif
nuhf	sof	shehf	ahk-teef
il	Michel	journal	cheval
eel	mee-shehl	zhoor-nahl	shuh-vahl
BUT			
salut	dessert	beaucoup	minutes
sah-lew	duh-sehr	bo-koo	mee-newt
French Letter	Symbol	Pronunciation Gu	iide
b, d, f, k, l, m, n, p, . v, z	s, t, The same	Same as English	

These letters are all so easy because they are pronounced exactly the same in French and in English. You will, however, have to follow the rules for the pronunciation of other consonants.

French Lette	r	Symbol	Pronunciation G	uide
c (hard sound consonant) qu	before a , o , u , or , final q	k	Say c as in card	
carte	court	document	classe	
kahrt	koor	doh-kew-mahN	klahs	
qui	quoi	quatre	pourquoi	cinq
kee	kwah	kahtr	poor-kwah	saNk

French Letter	Symbol	Pronunciation Guide
c (soft sound before e, i, y), c, s at beginning of word, s next to a consonant, tion (t), x (only in the words given)	S	cent

As you can see, there are lots of ways to get the s sound. Practice them all:

ce	cinéma	Nancy	ça
suh	see-nay-mah	nahN-see	sah
nation	attention	invitation	action
nah-syohN	ah-tahN-syohN	aN-vee-tah-syohNn	ahk-syohN
six	dix	soixante	
sees	dees	swah-sahNt	

French Letter	Symbol	Pronunciation Guide
ch	sh	Say the <i>ch</i> in <i>machine</i>

We've all had practice with this sound—especially those of us with children. Shhh.

chanter	chocolat	sandwich	toucher
shahN-tay	shoh-koh-lah	sahNd-weesh	too-shay

French Letter	Symbol	Pronunciation Guide
g (hard sound before a, o, u, or consonant), gu (before i, e, y)	g	Say the g in g ood

These words should present no problem:

garçon	goûter	glace	légume
gahr-sohN	goo-tay	glahs	lay-gewm
Guy	bague	fatigué	guide
gee	bahg	fah-tee-gay	geed

French Letter	Symbol	Pronunciation Guide
g (soft sound before e , i , y), ge (soft before g , g).	zh	Say the s as in pleasure

This might take a little practice before you get used to it:

garage	girafe	Gisèle	Égypte
gah-razh	zhee-rahf	zhee-zehl	ay-zheept
âge	orange	manger	voyageons
ahzh	oh-rahNzh	mahN-zhay	vwah-yah-zhohN
je	jour	jaune	jupe
zhuh	zhoor	zhon	zhewp

French Letter	Symbol	Pronunciation Guide
gn	ny	Say the <i>n</i> as in <i>union</i>

This sound will take some practice, too. Be careful not to overemphasize it:

montagne	Espagne	gagner	accompagner
mohN-tah-nyuh	ehs-pah-nyuh	gah-nyay	ah-kohN-pah-nyay

French Letter	Symbol	Pronunciation Guide
h	Always silent	

We've come to the easiest letter of all. H is always silent. Most of the time, it is used as a vowel and, therefore, requires elision with a vowel that might precede it: l'homme (the man). In other instances, h is used as a consonant and does not require elision with the preceding vowel: le $h\acute{e}ros$. To tell how h is being used, you must look in a dictionary, where the consonant h is usually indicated with an *.

French Letter	Symbol	Pronuncia	tion Guide
weet	o-tehl	uhr	ohm
huit	hôtel	heure	homme

r r No equivalent

The French r requires the participation of your throat. First, drop your tongue to the bottom of your mouth and rest it against your teeth. Keep it out pressed there, out of your way. Now clear your throat or gargle and say "r" at the back of your throat at the same time. That's it—you've got the French r. A few words of advice: Do not roll your r; that's what they do in Spanish. Do not roll your tongue; that's what we do in English. This will require a fair amount of practice on your part until you get it down pat.

	au revoir	parler	rentrer
merci		r *****	

mehr-see o ruh-vwahr pahr-lay rahN-tray

French Letter	Symbol	Pronunciation Guide
s (between vowels), sion	Z	Say z as in zero

This sound is easy:

kah-treen

	musique	cousin	télévision
musée	•		

mew-zay mew-zeek koo-zaN tay-lay-vee-zyohN

French Letter	Symbol	Pronunciation Guide
th	t	Say t as in to

There is no *th* sound in French. Native French speakers have a tremendous amount of difficulty with our words *the*, *this*, and *there* because they pronounce *th* as *t*. You, of course, will want to say *th*. Don't. Your nationality will be showing again.

saN-pah-teek

showing again.					-
Catherine	thé	théâtre	sympathique		

French Letter	Symbol	Pronunciation Guide
x	ks	Say xc as in excel

tay

This last sound (that's right, we've finally reached the end) is a little tricky. Practice it well:

tay-ahtr

extra	mixte	excellent	exprimer
ehks-trah	meekst	ehk-seh-lahN	ehks-pree-may

Practice Makes Perfect

Now that you are an expert, put on your best accent and practice pronouncing these names that were taken from a Parisian phone book:

You will notice that many French family names begin with *Le* and *La* and are taken from elements in nature. It really does lend an extra beauty to the language when the people are named for beautiful things. In number 14, however, I am sure that Jean Lavache *(John the Cow)* would probably have been happier had his ancestors been associated with something different.

1. Éric Le Parc	9. Philippe Lebec
2. Colette Lapierre	10. Florence Lavigne
3. Michel Lechien	11. Monique Le Pont
4. Alain Lechat	12. Dominique Lafontaine
5. Agnès Leloup	13. Daniel La Tour
6. Roland Lamouche	14. Jean Levache
7. Patrick Leboeuf	15. Jeanne Larivière
8. Solange Laforêt	16. Hubert La Fleur

The Least You Need to Know

- Perfect your pronunciation by losing your inhibitions and by reading aloud French newspapers, magazines, and literature.
- It's best to allow yourself to slip and slide the sounds together while speaking the language.
- If your accent is poor, you'll still be understood.
- Practice and devotion will help improve your accent.
- Remember that some French accents change the sound of the letter on which they appear.
- Use your nose wisely for the correct pronunciation of French nasal sounds.

Chapter 3 You Know More Than You Think



In This Chapter

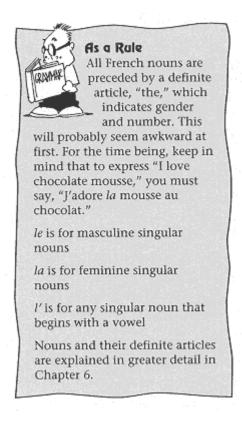
- Cognates help you understand French
- > Tricks to help you understand even more
- > French words in the English language
- > Pitfalls and traps to avoid

Café, restaurant, amateur, boutique, bureau—the list of French words that you already know is surprisingly extensive. You see, you really do know a lot of French. You don't realize it yet, but your vocabulary is filled with French words and phrases. And there are plenty of French words and expressions that you will find very easy to use and understand with a minimal amount of effort. By the end of this chapter, you will be well on your way to producing intelligent but simple sentences that will allow you to express feelings, thoughts, and opinions.

What You Already Know

There is absolutely nothing on television. After watching the news in French on a local cable station, my husband (who has no French blood coursing through his veins) takes

off for the local video rental store to choose some entertainment for the evening. An hour later he returns with a wide grin on his face and cheerfully exclaims: "Oiseau ([wah-zo] that's French for bird, his term of endearment for me), I've got a surprise for you." I wait in eager anticipation to hear that he rented a hot, new release fresh from the theater. Instead, he informs me that he picked out the latest French film.



As a francophile, I should be jumping for joy, but he can read the disappointment on my face. Truth be told, I find French movies lacking in adventure, and I don't love character studies. The subtitles are extremely distracting. He, on the other hand, can't wait to get the film into the VCR, and I can't understand why. It's true that he had two years of college French, but that was over 30 years ago, and I did all his homework. The Cs he passed with were certainly not an indication of a love affair with the language. So why French films? He likes exotic movies, he loves to hear the language, and, believe it or not, he can understand what the actors and actresses are saying. How can that be? He never listened as a student. How does the man do it?

The simple answer is *cognates*. What are they? Quite simply, a *cognate* is a word that is spelled exactly the same, or almost the same, as a word in English and that has the same meaning. Sometimes we've actually borrowed the word from the French, letter for letter, and have incorporated it into our own vocabulary. Sure, the cognates are pronounced differently in each language, but the meaning of the French word is quite obvious to anyone who speaks English.

Perfect Cognates

Table 3.1 is a list of some cognates that are exactly the same in both French and English. Take your time pronouncing the French words and compare them to their English equivalents. Your goal is to sound French.

Table 3.1 Perfect Cognates

Adjectives	Nouns		
	Le	La	L'
blond blohN	ballet bah-leh	blouse blooz	accident ahk-see-dahN
capable <i>kah-pahbl</i>	bureau <i>bew-ro</i>	boutique boo-teek	accord ah-kohr
certain sehr-taN	chef shehf	date daht	ambulance ahN-bew-lahNs
content kohN-tahN	client klee-yahN	dispute dees-pewt	animal ah-nee-mahl
grave grahv	guide geed	note noht	olive <i>oh-leev</i>
horrible oh-reebl	hamburger ahm-bewr-gehr	permission pehr-mee-syohN	omelette ohm-leht
immense ee-mahNs	journal zhoor-nahl	photo foh-to	orange oh-rahnzh
orange oh-rahnzh	sandwich sahNd-weesh	route root	
permanent pehr-mah-nahN	service sehr-vees	signification see-nyee-fee-kah-syohN	
possible poh-seebl	soda soh-dah	table tahbl	

The rules governing the agreement of adjectives with the nouns they modify will be discussed in detail in Chapter 9.

How Much Do You Understand Already?

I'd venture to guess that, by now, you're in the same league as my husband. The sentences below should be a snap to understand, and the pronunciation should present no problem if you patiently follow the key. Don't be shy! Give it your best effort.

Read the following sentences in French. What are you saying? (Est expresses is in French.)

1. La blouse est orange. *lah blooz eh toh-rahNzh*

2. Le service est horrible. *luh sehr-vees eh toh-reebl*

- **3.** L'excursion est impossible. *lehk-skewr-zyohN eh taN-poh-seehl*
- **4.** Le guide est capable. *luh geed eh kah-pahbl*
- **5.** Le client est certain. *luh klee-yahN eh sehr-taN*

Near Cognates

Table 3.2 lists the cognates that are nearly the same in both French and English. Take your time pronouncing the French words and compare them to their English equivalents. Remember: Your goal is to sound French.

Table 3.2 Near Cognates

Adjectives	Nouns		
	Le	La	L'
actif	balcon	banane bah-nahn	acteur
ahk-teef	bahl-kohN		ahk-tuhr
aimable	bébé	banque bahNk	adresse
<i>eh-mahbl</i>	<i>bay-bay</i>		ah-drehs
ambitieux	café	bicyclette	affaire
ahN-bee-syuh	<i>kah-fay</i>	bee-see-kleht	<i>ah-fehr</i>
américain	cinéma	carotte <i>kah-roht</i>	âge
ah-may-ree-kaN	see-nay-mah		<i>ahzh</i>
amusant	coton	cathédrale	agence
ah-mew-zahN	koh-tohN	kah-tay-drahl	ah-zhahNs
ancien ahN-syaN	dictionnaire deek-syoh-nehr	chambre shahNbr	anniversaire ah-nee-vehr-sehr
bleu	dîner	couleur	appartement ah-pahr-tuh-mahN
<i>bluh</i>	dee-nay	koo-luhr	
confortable <i>kohN-fohr-tahbl</i>	directeur dee-rehk-tuhr	enveloppe ahN-vlohp	artiste ahr-teest
curieux	docteur	famille fah-mee-y	éléphant
kew-ryuh	dohk-tuhr		ay-lay-fahN
délicieux	jardin	fontaine fohN-tehn	employé
day-lee-syuh	<i>zhahr-daN</i>		ahN-plwah-yay
différent	juge	guitare	enfant
dee-fay-rahN	zhewzh	gee-tahr	ahN-fahN

(table continued on next page)

(table continued from previous page)

Adjectives	Nouns			
	Le	La	L'	
difficile	légume	lampe lahNp	exemple	
dee-fee-seel	lay-gewm		ehks-zahNpl	
élégant	mécanicien	lettre	hôtel	
ay-lay-gahN	may-kah-nee-syaN	lehtr	<i>o-tehl</i>	
enchanté	moteur <i>moh-tuhr</i>	liste	océan	
ahN-shahN-tay		leest	oh-say-yahN	
fatigué	papier	maladie	oncle	
fah-tee-gay	pah-pyay	<i>mah-lah-dee</i>	ohNkl	
grillé	parc	marchandise	opéra	
gree-yay	pahrk	mahr-shahN-deez	oh-pay-rah	
intéressant	parfum	musique	opticien ohp-tee-syaN	
aN-tay-reh-sahN	<i>pahr-fuhN</i>	mew-zeek		
magnifique	porc pohr	nationalité	orchestre	
mah-nyee-feek		nah-syoh-nah-lee-tay	ohr-kehstr	
nécessaire	président	paire	université	
nay-seh-sehr	pray-zee-dahN	pehr	ew-nee-vehr-see-tay	
occupé oh-kew-pay	professeur proh-feh-suhr	personne pehr-sohn		
populaire	programme	pharmacie		
poh-pew-lehr	proh-grahm	fahr-mah-see		
rapide	serveur	région		
rah-peed	sehr-vuhr	ray-zhohN		
riche reesh	supermarché sew-pehr-mahr-shay	salade sah-lahd		
sérieux	téléphone	soupe		
say-ryuh	tay-lay-fohn	soop		
sincère	théâtre	télévision		
saN-sehr	tay-ahtr	tay-lay-vee-zyohN		
splendide splahN-deed	touriste too-reest	tente tahNt		
superbe sew-pehrb	vendeur vahN-duhr	tomate toh-maht		

Verb Cognates

There are many French verbs (words that show action or a state of being) that are so similar to their English counterparts that you will recognize their meaning almost immediately. The majority of French verbs fall into one of three families: the *er* family, the *ir* family, and the *re* family. This concept is foreign to us, since English has borrowed so much from so many different languages that no "verb families" exist. For now, you will see that the largest French family, by far, is the *er* family. Any verbs belonging to a family are considered *regular*, while those that do not belong to a family are designated as *irregular*. Each family has its own set of rules, which will be explained in Chapter 7. All irregular verbs must be memorized. Look at the three major families and see if you can determine the meanings of the verbs presented in Table 3.3:

Table 3.3 Verb Families

The ER Family

accompagner	ah-kohN-pah-nyay	inviter	aN-vee-tay
adorer	ah-doh-ray	marcher	mahr-shay
aider	eh-day	modifier	moh-dee-fyay
blâmer	blah-may	observer	ohb-sehr-vay
changer	shahN-zhay	pardonner	pahr-doh-nay
chanter	shahN-tay	passer	pah-say
commander	koh-mahN-day	payer	peh-yay
commencer	koh-mahN-say	persuader	pehr-swah-day
danser	dahN-say	porter	pohr-tay
décider	day-see-day	préférer	pray-fay-ray
déclarer	day-klah-ray	préparer	pray-pah-ray
demander	duh-mahN-day	présenter	pray-zahN-tay
désirer	day-zee-ray	prouver	proo-vay
dîner	dee-nay	recommander	ruh-koh-mahN-day
échanger	ay-shahN-zhay	refuser	ruh-few-zay
embrasser	ahN-brah-say	regarder	ruh-gahr-day
entrer	ahN-tray	regretter	ruh-greh-tay
envelopper	ahN-vloh-pay	remarquer	ruh-mahr-kay
hésiter	ay-zee-tay	réparer	ray-pah-ray
ignorer	ee-nyoh-ray	réserver	ray-zehr-vay

(table continued on next page)

(table continued from previous page)

signer	signer see-nyay		vay-ree-fyay
tourner	toor-nay		

The IR Family		The RE Family	
accomplir	ah-kohn-pleer	défendre	day-fah-Ndr
applaudir	ah-plo-deer	répondre	ray-pohNdr
finir	fee-neer	vendre	vahNdr

This Is Easy

As a matter of fact, this is so easy that you can easily read and understand these sentences without any problem at all:

1. Le serveur aide le touriste. *luh sehr-vuhr ehd luh too-reest*

2. Maman prépare de la soupe et de la salade. *mah-mahN pray-pahr duh lah soop ay duh lah sah-lahd*

3. Le mécanicien répare le moteur. *luh may-kah-nee-syaN ray-pahr luh moh-tuhr*

4. Le bébé regarde la télévision. *luh bay-bay ruh-gahrd lah tay-lay-vee-zyohN*

5. Le touriste réserve la chambre. *luh too-reest ray-sehrv lah shahNbr*

6. Le guide recommande le café. *luh geed ruh-koh-mahNd luh kah-fay*

7. L'employé vend la marchandise. *l'ahN-plwah-yay vahN lah mahr-shahN-deez*

8. L'enfant adore la musique moderne. *lahN-fahN ah-dohr lah mew-zeek moh-dehrn*

9. L'acteur préfère l'opéra italien. *lahk-tuhr pray-fehr l'oh-pay-rah ee-tah-lyaN*

10. La famille désire l'hôtel confortable. *lah fah-mee-y day-zeer lo-tehl kohN-fohr-tahbl*

Give Your Opinions

Imagine that your are a tourist in a French-speaking country. Use what you've learned to express these opinions to a fellow tourist:

- **1.** The garden is splendid.
- **2.** The fountain is superb.
- **3.** The artist is popular.
- **4.** The music is splendid.
- **5.** The restaurant is elegant.
- **6.** The theater is old.
- 7. The cathedral is magnificent.
- **8.** The actor is tired.
- **9.** The hotel is elegant.
- **10.** The opera is amusing.

Some special tricks on pronunciation have already been mentioned in chapter 2. When you look at Table 3.4, you will see how adding an s after an accent circonflexe (^) and how substituting an s for an e or adding one after it will help you figure out the meanings of many words.

Table 3.4 Special Tricks

accent (^)	English	é	English
arrêter (ah-ruh-tay)	to arrest	écarlate (ay-kahr-laht)	scarlet
bête (beht)	beast	échapper (ay-shah-pay)	to escape
conquête (kohN-keht)	conquest	école (ay-kohl)	school
coûter (koo-tay)	to cost	épars (ay-pahr)	sparse
croûte (kroot)	crust	épellation (ay-puh-lah-syohN)	spelling
fête (feht)	feast	épice (ay-pees)	spice
forêt (foh-reh)	forest	épier (ay-pyay)	to spy
hôpital (o-pee-tahl)	hospital	éponge (ay-pohNzh)	sponge
hôte (ot)	host	épouser (ay-poo-zay)	to espouse

False Friends

Just when you think you know it all, exceptions pop up to prevent you from becoming overly confident. *Faux amis* or *false friends* are words spelled exactly the same or almost the same in both French and English, but which have very different meanings in each language and might even be different parts of speech. Don't fall into the trap of thinking that every French word that looks like an English one is automatically a cognate. It's not quite that simple. Beware of the *faux amis* listed in Table 3.5.

Table 3.5 False Friends

English	Part of speech	French	Part of speech	Meaning
attend	verb	attendre (ah-tahNdr)	verb	to wait
bless	verb	blesser (bleh-say)	verb	to wound
comment	noun	comment (koh-mahN)	adverb	how
figure	noun	la figure (lah fee-gewr)	noun	face
library	noun	la librairie (lah lee-breh-ree)	noun	bookstore
liver	noun	le livre (luh leevr)	noun	book
occasion	noun	l'occasion (loh-kah-zyohN)	noun	opportunity
prune	noun	la prune (lah prewn)	noun	plum
raisin	noun	le raisin (luh reh-zaN)	noun	grape
rest	verb	rester (rehs-tay)	verb	to remain
sale	noun	sale (sahl)	adjective	dirty
sang	verb	le sang (luh sahN)	noun	blood
sensible	adjective	sensible (sahN-seebl)	adjective	sensitive
stage	noun	le stage (luh stahzh)	noun	training course
store	noun	le store (luh stohr)	noun	shade
travel	verb	travailler (trah-vah-yay)	verb	to work

Are You Well Read?

The famous French literary titles listed here all contain cognates. Give their English equivalents:

Anouilh—Le Sauvage Hugo—Les Misérables

Balzac—La Comédie humaine Laclos—Les Liaisons dangereuses

Baudelaire—Les Paradis artificiels Malraux—La Condition humaine

Camus—*L'Étranger* Molière—*Le Malade imaginaire*

Cocteau—La Machine Infernale Prévert—Spectacle

Cocteau—Les Enfants terribles Rousseau—Confessions

Colette—La Vagabonde Sartre—La Nausée

Flaubert—*L'Éducation sentimentale* Voltaire—*Lettres Philosophiques*

Gide—La Symphonic pastorale Zola—La Joie de Vivre

The Least You Need to Know

• By using cognates you can express yourself in French with a minimal amount of effort.

- Many French words and expressions are in use every day in English.
- Beware of false friends. Don't let them trap you into mistakes.

Chapter 4 Are Idioms for Idiots?



In This Chapter

- > What are idioms?
- ➤ Idioms vs. slang
- ➤ Using gestures to express your feelings

Idioms are very important to a complete and correct understanding of the language. Imagine a beautiful young woman walking along the Champs-Élysées, an elegant, tree-lined avenue in Paris. Two men approach from the opposite direction and look her up and down. She hears one man casually say to the other "Oh là là. Elle a du chien." The young lady, having taken a year or two of French in school hears *elle* (she) and *chien* (dog). She immediately puts two and two together and thinks these men have called her a "dog." If she is extraordinarily brazen, perhaps she even smacks one across the face. She has just made a terrible mistake. What she doesn't understand is the idiomatic expression *avoir du chien*, which in English means *to be alluring, sexy*. The English equivalent of what the men said was really: "Boy, is she attractive."

What's an Idiom?

So what exactly is an idiom? In any language, an idiom is a particular word or expression whose meaning cannot be readily understood by either its grammar or the words used. Examples of some common English idioms are:

To fall head over heels.

To look on the bright side.

On the other hand. To be down and out.

Slinging Slang

What's the difference between an idiom and slang? Slang refers to colorful, popular words or phrases that are not part of the standard vocabulary of a language. Slang is considered unconventional. Many of these words evolved as needed to describe particular things or situations. Here are some examples of English slang:

Get real!

Give me a break!

Tough luck! Get a life!

What's the Difference Anyway?

Idioms are acceptable in oral and written phrases, whereas slang, although freely used in informal conversations, is generally considered substandard in formal writing or speaking. Much slang is, at best, x-rated.

What Is It?

Take a look at some of these popular expressions used in sentences. I'm sure that you will immediately realize that it would be impossible to translate them into French. Certainly they couldn't be translated word for word. Which are they, idioms or slang?

You drive me crazy! Keep your shirt on!

Don't jump the gun! I'm always on the go.

You'll have to pay through the nose. He likes to play the field.

It's raining cats and dogs! We'll just have to kill some time.

I'm going to call your bluff. Can you buy some time?

She got angry and she lost it. He's on his way up.

Get a head start on the project. Did you fall for it?

Did you recognize that these are idiomatic expressions that we use in English all the time? Good for you. Now compare those sentences with the ones below:

Shucks! What a cop out!

She just flipped out! Don't dis my friend.

My son is a computer geek. That's tacky!

Did you notice how these slang sentences differed from the idiomatic ones? Excellent! You probably won't be using much French slang, but the idioms sure will come in handy.

There are a great many idioms in French. In this chapter we will look at six categories of idioms that you might find helpful: travel and transportation, time, location and direction, expressing opinions, physical conditions, and weather conditions. Other idiomatic expressions will appear in their appropriate chapters.

And You're Off

Let's say you are taking a trip. We might ask: "Are you going on a plane or on a boat?" In French the word for *on* is *sur* (sewr). If you said: "Je vais sur l'avion" that would imply that you were flying on the exterior of the plane. And, as we all know, that is truly impossible. It pays to know the French idioms to avoid this type of confusion. It is well worth your time to learn the idiomatic expressions covered in Table 4.1.

Table 4.1 Idioms for Travel and Transportation

Idiom	Pronunciation	Meaning
à bicyclette	ah bee-see-kleht	by bicycle
à cheval	ah shuh-vahl	on horseback
à moto	ah moh-to	by scooter
à pied	ah pyeh	on foot
en automobile	ahN no-toh-moh-beel	by car
en avion	ahN nah-vyohN	by plane
en bateau	ahN bah-to	by boat
en bus	ahN bews	by bus
en métro	ahN may-tro	by subway
en taxi	ahN tahk-see	by taxi
en train	ahN traN	by train
en voiture	ahN vwah-tewr	by car


Putting Your Idioms to Use I (or You're Off and Running)

Tell how you would get to the following places:

Example: the drugstore

1. Your place of business or school
2. The movies
7. A tropical island
3. Your doctor
8. A fishing trip
4. The nearest hospital
9. A museum
5. Europe
10. The library

It's Time to...



For some travelers time is of the essence and they make sure they get that wake-up call bright and early in the morning. They want to be on the go as soon as possible. For others, its not important at all. They don't even wear a watch. They're on vacation and time is simply unimportant. Whether you're time-conscious or not, the idioms in Table 4.2 will serve you well.

Table 4.2 Time Expressions

Idiom	Pronunciation	Meaning
à bientôt	ah byaN-to	see you soon
à ce soir	ah suh swahr	until this evening
à demain	ah duh-maN	until tomorrow
à l'heure	ah luhr	on time
à la fois	ah lah fois	at the same time
à samedi	ah sahm-dee	until Saturday
à temps	ah tahN	on time
à tout à l'heure	ah too tah luhr	see you later
au bout de	o boo duh	at the end of
au revoir	o ruh-vwahr	good-bye
de bonne heure	duh boh nuhr	earlv

from day to day

(table continued on next page)

(table continued from previous page)

Putting Your Idioms to Use II (or What Time Is It?)

What French idioms of time would you use in the following situations?

- 1. When you leave a friend for the day you would say:
- **2.** If your boss wants something done right away, he wants it done:
- **3.** If you have an interview at 9 a.m. and you arrive at 10 a.m. you arrive:
- **4.** If you have an interview at 9 a.m. and you arrive at 8 a.m. you arrive:
- **5.** If you are going to see a friend later today, you will see him/her:
- **6.** If you go to the movies every once in a while, you go:
- 7. If you work all day long, you work:
- **8.** If you are leaving a friend for today, but know that you will see him/her tomorrow, you would say:

Go to Your Left, Your Right, Your Left

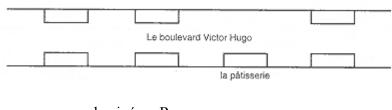
Probably among the most useful idioms are those telling you how to get where you want to go. Most men, of course, would never dream of asking for directions. They have to prove that they can find it themselves. So when my husband and I find ourselves off the beaten path, I'm the one who goes into the nearest gas station. I like to know exactly where I'm going and, if I get lost, I want precise directions. The idioms of location and direction in Table 4.3 are quite important for any traveler, don't you think? (This list is for men, too.)

Table 4.3 Idioms Showing Location and Direction

Idiom	Pronunciation	Meaning
à côté (de)	ah ko-tay (duh)	next to, beside
à droite (de)	ah drawht (duh)	to the right (of)
à gauche (de)	ah gosh (duh)	to the left (of)
à l'étranger	ah lay-trahN-zhay	abroad
à la campagne	ah lah kahN-pahN-nyuh	in the country
à la maison	ah lah meh-zohN	at home
à part	ah pahr	aside
à travers	ah trah-vehr	across, through
au loin	o lwaN	in the distance
au milieu (de)	o mee-lyuh (duh)	in the middle (of)
au-dessous de	o duh-soo duh	beneath, below
au-dessus de	o duh-sew duh	above, over
de l'autre côté (de)	duh lohtr ko-tay (duh)	on the other side (of)
du côté de	dew ko-tay duh	in the direction of, toward
en bas (de)	ahN bah duh	at the bottom of
en face (de)	ahN fahs (duh)	opposite, facing
en haut (de)	ahN o (duh)	at the top of
en plein air	ahN pleh nehr	in the open air, outdoors
en ville	ahN veel	downtown
le long de	luh lohN duh	along
par ici (là)	pahr ee-see (lah)	this way (that way)
tout droit	too drwah	straight ahead
tout près	too preh	nearby

Putting Your Idioms to Use III (or Getting There in One Piece)

You can get there. Below is a small map of a city street. There are six buildings to identify:



le cinéma Rex

la pharmacie Legrand

le café Lebrun le restaurant Bonaparte

le théâtre Odéon le musée de l'art moderne

Read the directions and label the buildings on le boulevard Victor Hugo:

À gauche de la pâtisserie il y a le théâtre Odéon. Et à côté du théâtre il y a le café Lebrun. En face du café se trouve le restaurant Bonaparte. À droite de la pâtisserie, il y a la pharmacie Legrand. De l'autre côté du boulevard, en face, est le cinéma Rex. À gauche du cinéma et tout droit devant le théâtre se trouve le musée de l'art moderne.

So, What Do You Think?

Everyone, at one time or another, has an opinion about something. Some people are certainly more expressive than others. Whether you're talking about your flight, the food you ate, the movie you watched, the people you met, or life in general, you will need to know how to properly express your feelings. Table 4.4 below should help.

Table 4.4 Expressing Your Opinions with Idioms

Idiom	Pronunciation	Meaning
à mon avis	ah mohN nah-vee	in my opinion
à vrai dire	ah vreh deer	to tell the truth
au contraire	o kohN-trehr	on the contrary
bien entendu	byaN nahN-tahN-dew	of course
bien sûr	byaN sewr	of course
bon marché	bohN mahr-shay	cheap
c'est-à-dire	seh-tah-deer	that is to say
cela m'est égal	suh-lah meh tay-gahl	that's all the same to me (I don't care.)
cela ne fait rien	suh-lah nuh feh ryaN	that doesn't matter
d'accord	dah-kohr	agreed, O.K.

(table continued on next page)


(table continued from previous page)

Idiom	Pronunciation	Meaning
de mon côté	duh mohN ko-tay	as for me, for my part
jamais de la vie	zhah-meh duh lah vee	never, out of the question
n'importe	nahN-pohrt	it doesn't matter
ressembler à	ruh-sahN-blay ah	to resemble
sans doute	sahN doot	without a doubt
tant mieux	tahN myuh	so much the better
tant pis	tahN pee	too bad
tout à fait	too tah feh	entirely
tout de même	too dmehm	all the same

Putting Your Idioms to Use IV (or What's Your Opinion?)

Your friend has proposed some afternoon activities. Indicate a willingness to go along with his/her suggestions. Show that you are unwilling to go along with him/her.

How Do You Feel?



Let's say you are freezing cold. So you say to your French host: "Je suis froid," and he cracks up laughing. Why? In English we use adjectives to describe how we are feeling, thus you've chosen (so you think): "I am cold." The French say: "I have cold" (which doesn't mean that they are sick and have a cold). Your French host would literally interpret what you said as that you are cold to the touch of a hand. Of course this sounds very strange and silly to us. Just remember, our idioms sound very off-beat to others.

You will notice that all the idioms below begin with the verb *avoir*, which means *to have*. Of course, it will be necessary to conjugate *avoir* as the subject of the sentence changes, but that will be discussed further in Chapter 9. For now, concentrate on how you feel—*J'ai* (zhay, I have)—using the expressions for physical conditions in Table 4.5.

Table 4.5 Idiomatic Physical Conditions

Idiom	Pronunciation	Meaning
avoir besoin (de)	ah-vwahr buh-zwaN duh	to need
avoir chaud	ah-vwahr sho	to be hot (person)
avoir envie (de)	ah-vwahr ahN-vee (duh)	to need



(table continued from previous page)


Idiom	Pronunciation	Meaning
avoir faim	ah-vwahr faN	to be hungry
avoir froid	ah-vwahr frwah	to be cold (person)
avoir honte (de)	ah-vwahr ohNt (duh)	to be ashamed (of)
avoir l'air (+ adj.)	ah-vwahr lehr	to seem, look
avoir l'air de (+ inf.)	ah-vwahr lehr duh	to seem to, look as if
avoir mal à	ah-vwahr mahl ah	to have an ache in
avoir peur (de)	ah-vwahr puhr (duh)	to be afraid (of)
avoir quelque chose	ah-vwahr kehl-kuh shohz	to have something wrong
avoir raison	ah-vwahr reh-sohN	to be right
avoir soif	ah-vwahr swahf	to be thirsty
avoir sommeil	ah-vwahr soh-mehy	to be sleepy
avoir tort	ah-vwahr tohr	to be wrong
avoirans	ah-vwahrahN	to be years old

Putting Your Idioms to Use V (or What's Up?)

Express how you feel, using idioms.

sleepy
 hot
 on your 30th birthday
 hungry
 being correct
 thirsty
 cold

Baby It's Cold Outside



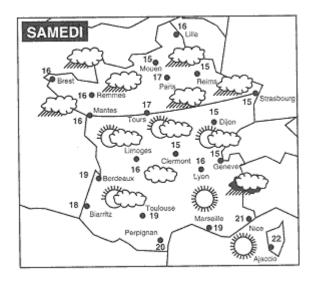
Travelers tend to be obsessed with weather, which makes sense given that many plans are contingent on it. The French way of discussing weather differs from ours. If you said to your French host: "Il est chaud." He or she would assume that you were speaking about something that was warm to the touch. The French use the verb *faire* (to make, to do) to describe most weather conditions. We wouldn't use the verbs *make* and *do* to express ourselves in English. We'd be laughed at. But in France, do as the French do as you study Table 4.6.

Table 4.6 Idiomatic Weather Expressions

Idiom	Pronunciation	Meaning
faire beau	fehr bo	to be nice weather
faire chaud	fehr cho	to be hot weather
faire des éclairs	fehr day zay-klehr	to be lightning
faire doux	fehr doo	to be mild
faire du soleil	fehr dew soh-lehy	to be sunny
faire du tonnerre	fehr dew toh-nehr	to be thundering
faire du vent	fehr dew vahN	to be windy
faire frais	fehr freh	to be cool
faire froid	fehr frwah	to be cold
faire jour	fehr zhoor	to be daytime, light
faire mauvais	fehr mo-veh	to be bad weather
faire nuit	fehr nwee	to be night, dark
Quel temps fait-il?	kehl tahN feh-teel	What is the weather?

Putting Your Idioms to Use VI (or How's the Weather?)

Look at the weather map of France for the day. Tell what the weather will be in each of the cities listed below:



- 1. À Paris il fait _____
- **2.** À Nice il fait _____
- 3. À Bordeaux il fait _____
- **4.** À Strasbourg il fait _____
- **5.** À Toulouse il fait _____



Never use faire when speaking about snow or rain:

Il neige.eel nehzh

It's snowing.

Il pleut. eel pluh

It's raining.



As a Rule

The weather in France is very similar to the weather in the north-eastern United States. So expect a warm, rainy spring, a hot summer, a cool autumn, and a cold winter, and dress appropriately.

It's In Your Hands

The French are very expressive people and tend to speak a lot with their hands. Facial expressions and body language are also an important part of communicating feelings and emotions. Many gestures perfectly convey certain French slang expressions without the use of words. These gestures play an important role in the French language:



1. Mon oeil. (mohN nuhy) My eye. You can't fool me.



2. J'en ai par-dessus la tête (zhahN nay pahr-duh-sew lah teht) I've had it up to here.



3. Au poil! (o pwahl) Perfect!



4. Extra! (ehks-trah) Super!



5. C'est la barbe! (seh lah bahrb)
It's boring!



6. Qu'est-ce que tu veux que j'y fasse? (Kehs-kuh tew vuh kuh zhee fahs) What do you want me to do about it?

The Least You Need to Know

- Every language has its own peculiar idioms that can't be translated word for word.
- Idioms, not slang, will help you speak the language the way it should be spoken.
- Proper gestures can help you convey your feelings.

Chapter 5 Good Grief, It's Grammar!



In This Chapter

- ➤ An overview of very basic grammar
- ➤ How to use a bilingual dictionary

Today's approach to learning a foreign language is certainly much different than it was in the past. There's been a de-emphasis on grammatical rules and an emphasis on communication. So if you really want to speak like a Frenchman/woman, you will be happy to know that speaking a foreign language doesn't mean you'll mentally have to translate word for word from one language to the other or concentrate on memorizing endless pages of rules. Sure, that's how they tried to teach you in school way back when (and it was pure drudgery). But the powers that be have finally come to realize that communicating doesn't mean walking around with a dictionary under your arm. On the contrary, it means learning to use the language and its patterns the way a native speaker does. To do this, you need to know basic grammar as well as the idioms and colloquialisms used by native speakers.

Groping at Grammar

When you hear the word *grammar*, do you get a sinking feeling in the pit of your stomach like when someone mentions *math?* Did you ever have the pleasure of diagramming a sentence? I still have very vivid memories of many seemingly useless grammatical terms. You don't have to be an expert grammarian to learn a foreign language. All you really need is a basic understanding of four simple parts of speech: nouns, verbs, adjectives, and adverbs. Now don't get all nervous. You'll see how simple it really is.

Naming with Nouns

Nouns refer to people, places, things, or ideas. Just like in English, nouns can be replaced by pronouns (he, she, it, they). Unlike English, however, all nouns in French have a gender. That means that all nouns have a SEX. That ought to grab your attention momentarily. Sorry to disappoint you, but in this case *SEX* refers to the masculine or feminine designation of the noun. In French, all nouns also have a number (singular or plural). Little articles (words that stand for "the" or "a") serve as noun markers and usually help to indicate gender and number. But even if you can't figure out the gender of a noun, you will still be understood, as long as you use the correct word. You will learn more about gender in Chapter 6.

Versatile Verbs

Verbs are words that show action or a state of being. In both English and French, we conjugate verbs. That word "conjugate" sounds a lot scarier than it really is. In English, conjugating is so automatic (because we've been doing it practically since birth) that we don't even realize that we are doing it. I had a friend who took four years of high school French and never understood the concept of verb conjugation (she was absent that day). I explained it to her, and she realized that it's really quite simple. Conjugating means giving the correct form of the verb so that it agrees with the subject. For example: In English, we say I am but you are, he is, and so on; I look but she looks. It just doesn't work to mix and match the subjects and verb forms whether you are speaking English or French. Imagine how silly it would sound to you if a French person said, "I are." You will have to strive to give the form of the verb that matches the subject. But don't despair. Even if you use the wrong verb form, you will be understood. Surely you would understand a foreigner who said, "You is very nice."

That's enough for now. Verb conjugation will be explained in greater depth in Chapter 7.

Appropriate Adjectives

Adjectives help to describe nouns. Unlike English, in French all adjectives agree in number and gender (sex) with the nouns they modify. In other words, in a French sentence, all

the words have to match. If the noun is singular, then its adjective must also be singular. If the noun is feminine, then you must be sure to give the correct feminine form of the adjective you are using.

In English, adjectives are generally placed before the nouns they modify: for example, *the blue house*. In French, most adjectives come after the nouns they describe: for example, *la maison bleue*. Don't get nervous. If you make a mistake, you will still be understood. You will find out more about adjectives in Chapter 9.

Active Adverbs

Adverbs are words that describe verbs, adjectives, or other adverbs. In English, most adverbs end in *ly:* for example, *He dances slowly*. In French, they end in *ment: Il danse lentement*. Adverbs will probably pose few problems as you learn the language. Adverbs are discussed in greater detail in Chapter 18.

I'm Not an Idiot—I Know How to Use a Dictionary

Sure you know how to use an *English* dictionary. Even if you don't know how to spell the word you're looking up, you usually stumble across it eventually. But using a bilingual dictionary requires a certain, albeit minimal, amount of grammatical expertise. Believe it or not, an open-book dictionary test is probably harder than any test you would have to study for. To use a bilingual dictionary successfully, you must know and be aware of the differences between the various parts of speech.

Putting Your Dictionary to Work

The very first thing you should do is open to the front of your dictionary and find the list of abbreviations. Generally, there is a rather long, comprehensive list. There are only a few abbreviations that are truly essential and that need attention. They are:

- adj.—adjective.
- adv.—adverb.
- f.—indicates a feminine noun. The gender of nouns will be explained in Chapter 6.
- n.—noun (sometimes an s is used). The n. designation is generally used only if the noun can be either masculine or feminine.
- *m*.—indicates a *masculine* noun.
- pl.—indicates a plural noun. More on noun plurals in Chapter 6.
- *p.p.*—indicates the *past participle* of a verb. A past participle is necessary when a verb is used in the past tense. An explanation follows in Chapter 21.

- v.i.—indicates an *intransitive* verb, which can stand alone: *I eat*.
- v.t.—indicates a transitive verb that may be followed by a direct object: He removes his hat (removes may not stand alone) or may be used in the passive, where the subject is acted upon: I was seen.
- v.r.—indicates a reflexive verb, where the subject acts upon itself: I brush my teeth. Reflexive verbs will be

the English word *mean*. Consider the following sentences and how the meaning of the word *mean* changes:

treated in Chapter 20. Now, let's see how well you can do with your bilingual French-English, English-French dictionary. We'll start with That man is **mean.** (adjective) What can that **mean?** (verb) What is the **mean** (average)? (noun) If you change *mean* to the plural, its meaning changes: What is the **means** of transportation? (noun) Look up the work *mean*, and you see: **mean** [min] vt signifier; adj (miserly) radin, (nasty) méchant, (vicious) sauvage; n (math) movenne f: (method) moyen; *m* means ressources *fpl* Now try completing the following sentences with the correct form of the word mean: 1. That man is mean. Determine the part of speech. Did you choose an adjective? Good! Now complete the French sentence: *Cet homme est* . The correct choice is *méchant*. 2. What can that mean? In this sentence, did you select mean as a verb? You got it! The French sentence would read: *Qu'est-ce que ça peut* . I hope you chose *signifier*. 3. What is the mean? This term refers to the average of two numbers. Because the correct word is feminine, you will have to use the article *la* before the noun you choose. Articles will be discussed in Chapter 6. The French is: *Quelle est la* . The answer is moyenne.

4. What is the **means** of transportation? **Means** is plural in English but masculine, singular in French. Use **le** before

the noun you choose. The French is: *Quel est* de transport. The answer is le moyen.

As you can see, to successfully look up the meanings of the word you want to use, you must do three things:

- 1. Check to make sure that you are using the correct part of speech: noun, verb, adjective, or adverb.
- **2.** Check your work by looking up the French word you have chosen and by verifying that the English meaning given is the one you want.
- **3.** Check that you are using the correct form of the word: the right number (singular or plural) and the right gender (masculine or feminine).

A Proper Workout with Your Dictionary

Use a bilingual dictionary to see if you can find the correct word to complete each of the following French sentences. For now, I've supplied the proper articles. *Write all verbs in the infinitive form*. We'll move on to conjugation later, in Chapter 7.

1. Look at the fire!	Regard le
2. The boss is going to fire the employee.	Le patron va l'employeé.
3. I see the light.	Je vois la
4. I am going to light the barbecue.	Je vais le barbecue.
5. There is water in the well.	Il y a de l'eau dans le
6. He sings well.	Il chante

The Least You Need to Know

- Nouns refer to people, places, things, and ideas.
- Verbs indicate an action or state of being.
- Adjectives describe nouns.
- Adverbs describe verbs, adjectives, and other adverbs.
- You must use both sides of a bilingual dictionary to obtain the proper definition of a word.

Chapter 6 Everthing You Wanted to Know about Sex




In This Chapter

- ➤ How to determine gender
- > Sex changes
- > Producing plurals


You're really not going to find out *everything* you wanted to know about sex in this chapter, but you will get a better understanding of how the French view *gender* (a polite way of saying *sex*). Unlike English where girls are girls, and boys are boys, and everything else is neuter, every single noun (person, place, thing, or idea) in French is designated as *masculine* or *feminine*, *singular* or *plural*. How is this determination made? Sometimes it's obvious, sometimes there are clues, and sometimes it's just downright tricky. This chapter will teach you to make the right connections.

Is It a Girl or a Boy?

If you're speaking about a man or a woman, gender is obvious. But what if you want to talk about a lovely boutique you passed by the other day? There is no obvious clue to you as yet, telling you the gender of the word *boutique*. Do you assume that it's feminine because women like to go to boutiques? In this day and age, that's a dangerous thing to do. There are, however, tricks for determining gender that you will learn as you read and study the chapter.



Suppose that you want to purchase a tie that you saw in the boutique. It would be normal to assume that *cravate* is masculine because men wear ties more often than women do. But you would be wrong in your assumption. In fact, *cravate* is a feminine word. "Why?" you're probably asking yourself. "That really doesn't make any sense." You're right. It doesn't. And unfortunately, there are no clues and no tricks to help you with this word and many others like it. So what do you do? You learn which endings are usually masculine and which are feminine, and for the others, you try to learn the word with its *noun marker* (le [un] or la [une]). If you forget the noun marker, you can always resort to a good French dictionary. Just remember, even if you make a gender mistake, as long as you have the correct vocabulary word, you'll be understood.



Noun Markers


Noun markers are articles or adjectives that tell you whether a noun is masculine (m.) or feminine (f.), singular (sing.) or plural (pl.). The most common markers, shown in Table 6.1, are definite articles expressing "a," "an," "one," or "some."

Table 6.1 Singular Noun Markers

	Masculine	Feminine
the	le (l') (luh)	la (l') <i>(lah)</i>
a, an, one	un (uhN)	une (ewn)

For words beginning with a vowel or vowel sound (h, y), the definite articles le and la become l'. The masculine or feminine gender of the noun, so easily determined when the masculine le or the feminine la is used, remains a mystery when l'

(masculine or feminine) is used. Therefore, you need to learn the indefinite article *un* or *une* for any word that begins with a vowel.



Singular Nouns

The nouns in Table 6.2 are very easy to mark because they obviously refer to males or females:

Table 6.2 Gender-Obvious Nouns

Masculine Noun	Pronunciation	English	Feminine Noun	Pronunciation	English
le père	luh pehr	father	la mère	lah mehr	mother
le grand-père	luh grahN-pehr	grand- father	la grand-mère	lah grahN-mehr	grand-mother
le garçon	luh gahr-sohN	boy	la fille	la fee-y	girl
l'ami	lah-mee	friend(m.)	l'amie	lah-mee	friend(f.)
un homme	uhN nohm	man	une femme	ewn fahm	woman
un oncle	uhN nohN-kluh	uncle	une tante	ewn tahNt	aunt
un cousin	uhN koo-zaN	cousin(m.)	une cousine	ewn koo-zeen	cousin(f.)
un ami	uhN nah-mee	friend(m.)	une amie	ewn nah-mee	friend(f.)

Some nouns can be either masculine or feminine. To indicate whether you are speaking about a male or female, simply change the marker to suit the identity of the person, as listed in Table 6.3:

Example:

Le touriste (male) prend (is taking) des photos.

La touriste (female) aussi prend des photos.

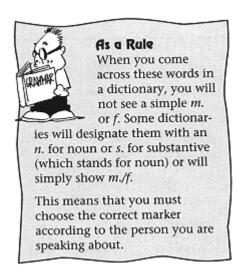
Table 6.3 Nouns for Both Sexes

Word	Pronunciation	Meaning
artiste	ahr-teest	artist
camarade	kah-mah-rahd	friend

(table continued on next page)

(table continued from previous page)

Word	Pronunciation	Meaning
concierge	kohN-syehrzh	concierge
élève	ay-lehv	student
enfant	ahN-fahN	child
malade	mah-lahd	sick person
secrétaire	seh-kray-tehr	secretary
touriste	too-reest	tourist



Let's take a look at an interesting sentence:

Jacques Cousteau est une personne importante.

Did you notice the use of the feminine indefinite article *une?* Are you perplexed? After all, Jacques Cousteau is a man. Shouldn't the indefinite article reflect this? Not really. The answer is simple, although somewhat unsatisfactory for men and women alike.

Whether we agree or not, some nouns are always masculine or feminine no matter what the sex of the person to whom you are referring. Notice that the "Always Masculine" list, which generally refers to professions, is much longer than the "Always Feminine" list.

Always Masculine	Always Feminine
agent de police (ah-zhahN duh poh- lees)/police officer	connaissance/acquaintance (koh-neh-sahNs)
artisan (ahr-tee-zahN)/artisan	personne/person (pehr-sohn)
bébé (bay-bay)/baby	star (stahr)/star
chef (shehf)/chef, head	vedette (vuh-deht)/star
dentiste (dahN-teest)/dentist	victime (veek-teem)/victim
écrivain (ay-kree-vaN)/writer	

ingénieur (aN-zhay-nyuhr)/engineer libraire (lee-brehr)/bookstore clerk mannequin (mahn-kaN)/model médecin (mayd-saN)/doctor

(table continued on next page)

(table continued from previous page)

Always Masculine

Always Feminine

pompier (pohN-pyeh)/firefighter
peintre (paNtr)/painter

professeur (proh-feh-suhr)/teacher

The endings in Table 6.4 can be helpful in determining the gender of the noun and can make marking easier. This will require some memorization and practice on your part.

Table 6.4 Masculine and Feminine Endings

Masculine Endings	Example	Feminine Endings	Example
-acle	spectacle (spehk-tahkl)	-ade	limonade (lee-moh-nahd)
-age*	garage (gah-rahzh)	-ale	cathédrale (kah-tay-drahl)
-al	animal (ah-nee-mahl)	-ance	chance (shahNs)
-eau**	château (shah-to)	-ence	essence (eh-sahNs)
-et	ticket (tee-keh)	-ette	chaînette (sheh-neht)
-ier	papier (pah-pyay)	-ie	magie (mah-zhee)
-isme	cyclisme (see-kleez-muh)	-ique	boutique (boo-teek)
-ment	changement (shahNzh-mahN)	-oire	histoire (ees-twahr)
		-sion	expression (ehks-preh-syohN)
		-tion	addition (ah-dee-syohN)
		-ure	coiffure (kwah-fewr)

^{*} except page (pahzh) (f.); plage (plahzh) (f.) beach

Marking some nouns is as easy as adding an *e* to the masculine form to get the corresponding feminine form. When you do this, there will be a change in the pronunciation of any feminine noun ending in a *consonant*. For the masculine noun, the final consonant is not pronounced. When the *e* is added to form the feminine, the consonant must then be pronounced. Another change is that the final nasal sound of a masculine *in* ending (aN) loses its nasality when the feminine ending becomes *ine* (een). Observe these changes in Table 6.5.

^{**} except eau (o) (f.) water; peau (po) (f.) skin

Table 6.5 Sex Changes

Le (L'), Un

La (L'), Une

ami (ah-mee)/friend amie (ah-mee)/friend

avocat (ah-vo-kah)/lawyer avocate (ah-vo-kaht)/lawyer


cliente (klee-yahN)/client client (klee-yahNt)/client

cousin (koo-zaN)/cousin cousine (koo-zeen)/cousin

employé (ahN-plwah-yay)/employee employée (ahN-plwah-yay)/employee

étudiant (ay-tew-dyahN)/student étudiante (ay-tew-dyahNt)/student

voisin (vwah-zaN)/neighbor voisine (vwah-zeen)/neighbor



Some masculine noun endings (usually referring to professions) very conveniently have a corresponding feminine ending. Most of the feminine endings sound different, as you will notice in Table 6.6.

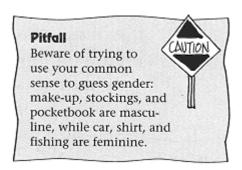
Table 6.6 More Sex Changes

Masculine Ending		Feminine Ending		
	-an	paysan (peh-ee-zahN)/peasant	-anne	paysanne (peh-ee-zahn)/peasant
	-el	contractuel (kohN-trahk-tew-ehl)/traffic enforcer	-elle	contractuelle (koh-trahk-tew-ehl)/traffic enforcer
	-er	pâstissier <i>(pah-tee-syay)/</i> pastry chef	-ère	pâtissière (pah-tee-syehr)/pastry chef
	-eur	vendeur (vahN-duhr)/salesman	-euse	vendeuse/ (vahN-duhz) saleswoman
	-ien	mécanicien/mechanic (may-kah-nee-syaN)	-ienne	mécanicienne (may-kah-nee-syehn)/mechanic
	-on	patron (pah-trohN)/boss	-onne	patronne (pah-trohn)/boss
	-teur	spectateur (spehk-tah-tuhr)/spectator	-trice	spectatrice (spehk-tah-trees)/spectator

He Is/She Is

Review what you've learned so far and then complete the list with the missing professions. Be very careful before you choose an ending. Remember, some nouns do not change.

Il est	Elle est	Il est	Elle est
avocat		infirmier	
	dentiste	pompier	
coiffeur			patronne
	factrice	mannequin	
boucher			pâtissière
	étudiante	médecin	
	chef		ouvrière
électricien			



If you did well with this exercise, then it's time to continue. The good news is: There are no more rules. However, because most nouns in French do not follow any specific set of rules, you should learn them with their markers. You'll see that you'll get the hang of it in no time. And if you make a gender mistake, it's really not that serious—as long as you've chosen the correct noun, you'll be understood.

When There's More Than One Noun

When a French noun refers to more than one person, place, thing, or idea, just like in English, it must be made plural. But it is not enough to simply change the noun—the marker must be made plural, as well. As you study Table 6.7, you will see that in the plural, the masculine and feminine noun markers for *the* and *some* are exactly the same.

Table 6.7 Plural Noun Markers

	Masculine	Feminine
the	les	les
some	des	des

What does this mean? Because *le, la,* and *l'* all become *les* in the plural, and *un* and *une* become *des,* using a plural noun marker does not enable you to determine the gender of any noun. Plural noun markers indicate only that the speaker is referring to more than one noun. This means that you must learn each noun with its singular noun marker.

Plural Nouns

Forming the plural of most nouns in French is really quite easy. All you have to do is add an *unpronounced s* to the singular form:

les garçons (lay gahr-sohN),
un garçon (uhN gahr-sohN)
la fille (lah fee-y), une file (ewn fee-y)
les filles (lay fee-y), des files (day fee-y)
l'enfant* (lahN-fahN), un enfant**
les enfants** (lay zahN-fahN)
(uhN nahN-fahN)

The letters *s*, *x*, and *z* are all letters that are used to make plurals in French. So what happens if you have a French noun that ends in one of these letters? Absolutely nothing!


le prix (luh pree)/the price, prize

le fils (luh fees)/the son

les fils (lay fees)

le nez (luh nay)/the nose

les nez (lay nay)



Common words that end in s:

l'ananas *(lah-nah-nah)/*pineapple

le héros (luh ay-ro)*/hero

l'autobus (lo-toh-bews)/bus le mois (luh mwah)/month

le bas (luh bah)/stocking le jus (luh zhew)/juice

le bras (luh brah)/arm le palais (luh pah-leh)/palace

le colis (luh koh-lee)/package le pardessus (luh pahr-duh-

sew)/overcoat

le corps (luh kohr)/body le pays (luh pay-ee)/country

le dos *(luh do)/*back le repas *(luh ruh-pah)/*meal

le tapis (luh tah-pee)/rug

la fois (lah fwah)/time

Common words that end in *x*:

la croix (lah krwah)/cross

la voix (lah vwah)/voice

Now There's More Than One



Chances are that when you travel, you're going to see more than one château, museum, church, etc. If you choose to discuss or describe these things, you'll want to make sure that you've got your plurals down pat. Practice makes perfect, so try to express that you see more than one of the things in the following list.

Example: héros/hero

Je vois (zhuh v waht I see) des héros.

boutique automobile

croix/cross tapis

restaurant magazine

palais/palace autobus

Other Plurals

The letter *x* is used in French to make plurals.

• For nouns ending in eau:

le bateau (luh bah-to)/boat	les bateaux
le bureau (luh bew-ro)/office, desk	les bureaux
le cadeau (luh kah-do)/gift	les cadeaux
le chapeau (luh shah-po)/hat	les chapeaux
le château (luh shah-to)/castle	les chateaux
le couteau (luh koo-to)/knife	les couteaux

Leau (lo) (t.)/water les eaux

le gâteau *(luh gah-to)/*cake les gateaux

le manteau *(luh mahN-to)/*coat les manteaux

le morceau (luh mohr-so)/piece	les morceaux		
`	1		
l'oiseau (lwah-zo)/bird	les oiseaux		
le rideau (luh ree-do)/curtain	les rideaux		
le tableau (luh tah-blo)/picture, chalkboard	les tableaux		
• For nouns ending in eu, except le pneu (luh pn	uh)/tire: les pneus:		
l'animal <i>(lah nee mahl)/</i> animal	les animaux		
le cheveu (luh shuh vuh)/hair	les cheveux		
le jeu (luh zhuh)/game	les jeux		
le lieu (luh lyuh)/place	les lieux		
le neveu (luh nuh-vuh)/nephew	les neveux		
• For nouns ending in al, change al to aux except for le bal (luh bahl)/ball: bals; le festival (luh fehs-tee-vahl)/festival: festivals.			
le cheval (luh shuh-vahl)/horse	les chevaux		
l'hôpital (lo-pee-tahl)/hospital	les hôpitaux		
le journal (luh zhoor-nahl)/newspaper	les journaux		
• For some nouns ending in <i>ou</i> , add <i>x</i> to form the plural:			
le bijou <i>(luh bee-zhoo)/</i> jewel	les bijoux		
le caillou (luh kah-yoo)/pebble	les cailloux		
le genou (luh zhuh-noo)/knee	les genoux		
le joujou (luh zhoo-zhoo)/toy	les joujoux		
• Just as we have some words in English that are always plural <i>(pants, sunglasses, shorts, news)</i> , so do the French. Here are some nouns that might prove useful to you:			
les ciseaux (m.) (lay see-zo)/scissors	lunettes (f.) (lay lew-neht)/eyeglasses		

les vacances (f.) (lay vah-kahNs)/vacation

les gens (m.) (lay zhahN)/people

Learning a foreign language wouldn't be a challenge if there weren't some irregularities. Here are some irregular plurals you might find useful:

les yeux (lay zyuh)

l'oeil (m.) (luhy)/eye

le travail (luh trah-vahy)/work les travaux (lay trah-vo)

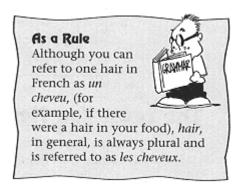
madame (mah-dahm)/Mrs. mesdames (may-dahm)

mademoiselle (mahd-mwah-zehl)/Miss

mesdemoiselles (mayd-mwah-zehl)

monsieur (muh-syuh)/Mr.

messieurs (meh-syuh)



Some compound nouns (nouns made up of two nouns usually joined by a hyphen) do not change in the plural—only their markers do:

le gratte-ciel (luh graht-syehl) les gratte-ciel/skyscrapers

le hors d'oeuvre *(luh ohr-duhvr) les hors d'oeuvre/appetizers (lay ohr-duhvr)

le rendez-vous *(luh rahN-day-voo)* les rendez-vous/appointments

Practice Those Plurals

If you're anything like me, you're always looking for something because you're either (a) very absent-minded or (b) totally lacking a sense of direction. Try your luck at telling someone what you are looking for:

Example: boats

Je cherche (zhuh shehrsh/I am looking for) les bateaux.

5. packages

2. eyeglasses **6.** palaces

3. people **7.** scissors

4. newspapers **8.** toys

What Have You Learned about Gender?

Read the following employment ads that were taken from an actual French newspaper and check whether the employer is looking for a male or female employee:







The Least You Need to Know

- You can change some nouns from masculine to feminine by adding an *e* or by changing the ending of the word.
- You must memorize the gender of most nouns.
- Most plurals end in *s* or *x*.
- Singular and plural nouns sound the same—only the markers change in pronunciation.

Chapter 7 Let's Plan a Trip



In This Chapter

- > Subject pronouns
- Verb families and conjugation
- What to do to ask a question
- > Common verbs from all the families

In the last chapter, you learned about nouns: how to determine their gender and how to make them plural. Nouns and the pronouns used to replace them are very important because you can use them as the subject of a sentence. In this chapter, you will see how you can communicate your thoughts in French by using nouns or pronouns and the verbs that convey the actions that are being performed.

To accomplish this, let's do something exciting. Let's plan a trip. Planning and taking an imaginary trip to a French-speaking country will teach you how to get along in most everyday situations where you would need French. Picture the places you could go: the bustling cities, the sandy beaches, the medieval towns. Imagine the sites you could see: the museums, the cathedrals, the parks, the gardens; and the people you could meet: French, Canadians, Haitians, Africans. The possibilities are endless. Let's start with the basics.

What's the Subject?

You're on a group tour and everyone involved seems to have his or her own agenda. *You* would like to take pictures of the beautiful stained-glass windows of Notre Dame. The woman next to you, *she* insists on the Eiffel Tower. The couple to your right, *they* would prefer to spend the day shopping. And the tour guide, well, *he's* just disgusted at this point. In order to express the things people do, you need to learn about verbs. Verbs require a *subject*, whether it is stated, as in

I would like to go to the Louvre.

The guide is waiting for us.

or understood, as in a command:

Go to the Pompidou Center. (The subject is understood to be you.)

A subject can be a noun or a pronoun that replaces the noun:

The artist is painting a landscape.

He (she) is painting a landscape.

Subject Pronouns

Just as in English, the French subject pronouns in Table 7.1 are given a person and a number (singular or plural):

Table 7.1 Subject Pronouns

Person	Singular		Plural	
first	je* (zhuh)	I	nous (noo)	we
second	tu** (tew)	you	vous** (voo)	you
third	il (eel)	he	ils*** (eel)	they
	elle (ehl)	she	elles (ehl)	they
	on (ohN)	one, you, we, they		

^{*}The subject pronoun je requires elision and becomes j' before a vowel or vowel sound (h, y).

^{**}The subject pronoun tu is used when speaking to a single (one) friend, relative, child, or pet. Tu is called the familiar form. The u from tu is never dropped for elision: tu arrives.

^{**}The subject pronoun vous is used in the singular to show respect to an older person or when speaking to someone you don't know very well. Vous is always used when speaking to more than one person, regardless of familiarity. Vous is referred to as the polite form.

^{***}The subject pronoun ils is used to refer to more than one male or a combined group of males and females.

Tu versus Vous

Would you use *tu* or *vous* when speaking to the following people? A doctor? Your cousin? Your friend? A salesman? A woman waiting in line for a bus? Two friends? A policeman from whom you are asking directions? Your friends?

Caltural Tidbits

Tu is used by the French when speaking to their pets because they are considered family members. Pets are held in very high regard in France. It is not unusual at all to see a family accompanied by its dog in a French restaurant. No, the dog doesn't sit at the table. It eats on the floor, as usual, out of its own bowl. And, believe it or not, there are special take-out restaurants catering strictly to the family canine.

Pronouns are very useful because they allow you to speak fluidly without having to constantly repeat the noun. Imagine how tedious it would be to hear: Luc is French; Luc is from Paris; Luc would make a wonderful guide. A better version would be: Luc is French; *he's* from Paris, and *he'*d make a wonderful guide. Use pronouns to replace *proper nouns* (the name of a person or persons), as follows:

Noun	Pronoun
Lucien	II
Martine	Elle
Philippe et Claude	Ils
Marie et Anne	Elles
Paul et Georgette	Ils

You can also use pronouns to replace the name of a common noun referring to a person, place, thing, or idea, as follows:

Noun	Pronoun
le restaurant	il
la boutique	elle
le restaurant et le café	ils
la boutique et la poste	elles
le restaurant et la boutique	ils

Il, Ils, Elle, Elles?

Are you like me, an incurable gossip? Imagine that you've just attended a fabulous party and now you're driving your best friend home. Of course, the two of you can't wait to talke about all the *invités* (guests). Which pronoun would you use when speaking about: Charles? Lucie et Sylvie? Berthe? Pierre? Luc et Henri? Robert et Suzette? Janine, Charolotte, Michèle, et Roger? Paul, Roland, et Annick?

And which pronoun would you substitute for these nouns, subjects which came up in your conversation about the festivities? La fête? Le bal costumé? La musique et le décor? Les vêtements? Le travail et le coût? La cuisine et la nourriture? L'ambiance? L'hôte et l'hôtesse?

Verbs in Motion

Do you like to bungee jump? Participate in ballroom dancing competitions? Skydive? Or are you a couch potato attracted to more mundane activities like reading a book or watching T.V.? No matter what your preferences, you'll have to learn to use verbs to express any action, motion, or state of being. Verbs are referred to as *regular* if they follow a set pattern of rules and *irregular* if they don't. This chapter will look at regular verbs only.

Regular Verbs

Verbs are generally shown in the infinitive, the basic "to" form of the verb: to live, to laugh, to love. An infinitive, whether in French or English, is the form of the verb before it has been conjugated. We conjugate verbs all the time in English without even paying attention to the fact that we're doing it. *Conjugation* refers to changing the ending of a regular verb so that it agrees with the subject. For example, think of the verb *dance*. The infinitive is *to dance*, and it is conjugated as follows:

I dance	We dance
You dance	You dance
He/she dances	They dance

With irregular verbs, such as the verb to be, the entire form changes:

I am	We are
You are	You are
He/she is	They are

Regular verbs in French belong to one of three large families: verbs whose infinitives end in *er*, *ir*, or *re*. The verbs within each family are all conjugated in exactly the same manner, so after you've learned the pattern for one family, you know them all. The *er* family is, by far, the largest.

In order to plan your imaginary trip, you'll need to do the following, as in Table 7.2:

Table 7.2 Regular Verbs in Families

trouver une agence de voyages	troo-vay ewn nah-zhahNs duh vwah-yahzh	to find a travel agency
contacter un agent	kohN-tahk-tay uhN nah-zhahN	to contact an agent
<i>parler</i> du voyage	pahr-lay dew vwah-yahzh	to speak about the trip
<i>préparer</i> une liste de questions	pray-pah-ray ewn leest duh kehs- tyohN	to prepare a list of questions
<i>poser</i> des questions	po-zay day kehs-tyohN	to ask questions
donner des coups de téléphone	doh-nay day koo duh-tay-lay-fohn	to make phone calls
étudier les brochures	ay-tew-dyay lay broh-shewr	to study the brochures
<i>décider</i> où aller	day-see-day oo ah-lay	to decide where to go
<i>réfléchir</i> avant d'agir	ray-flay-sheer ah-vahN dah-zheer	to think before acting
<i>choisir</i> un hôtel	shwah-zeer uhN no-tehl	to choose a hotel
<i>établir</i> un itinéraire	ay-tah-bleer uhN nee-tee-nay-rehr	to establish an itinerary.
<i>remplir</i> les documents nécessaires	rahN-pleer lay dohk-kew-mahN nay-seh-sehr	to fill out the necessary documents
attendre le passeport	ah-tahNdr luh pahs-pohr	to wait for the passport
répondre à des questions	ray-pohNdr ah day kehs-tyohN	to answer questions
rendre les papiers nécessaires	rahNdr lay pah-pyay nay-seh-sehr	to return the necessary papers

The verbs in the preceding table are written in the infinitive form. If you want to express what someone is doing, you must choose a subject pronoun and then learn the conjugations, as in Table 7.3:

Table 7.3 Family Conjugations

trouver (to find)	choisir (to choose)	attendre (to wait for)
je trouv e zhuh troov	je chois is zhuh shwah-zee	j'attend s zhah-tahN
tu trouv es tew troov	tu chois is tew shwah-zee	tu attends tew ah-tahN
il, elle, on trouve eel, ehl, ohN troov	il, elle, on chois it eel, ehl, ohN shwah-zee	il, elle, on attend eel, ehl, ohN nah-tahN
nous trouv ons noo troo-vohN	nous chois issons noo shwah-zee-sohN	nous attend ons noo zah-tahN-dohN
vous trouv ez voo troo-vay	vous chois issez voo shwah-zee-say	vous attend ez voo zah-tahN-day
ils, elles trouvent eel, ehl troov	ils, elles chois issent eel, ehl shwah-zees	ils, elles attend ent eel, ehl zah-tahN

The er Verb Family

Let's start with the biggest and easiest family. This will give you an introduction to conjugation that will put you at ease right from the start. To conjugate *er* verbs, drop *er* from the infinitive and then add the following endings:

je	e	nous	ons
tu	es	vous	ez
il, elle, on	e	ils, elles	ent

Now you can conjugate any *er* verb that belongs to the family. So, if you want to brag about your accomplishments to impress a member of the opposite sex, the sky's the limit.

Je gagne beaucoup d'argent.

Je joue très bien aux sports.

I play sports very well.

Je dîne dans les restaurants les plus élégant.

I dine in the finest restaurants.


See how easy it is?

Conjugation 101

Use the correct for	m of the ver	b to express what each	individual is doing on vacation:
For example, (rega	urder): Je re	garde le spectacle.	
1. (traverser) Il		la rue.	
2. (demander) Elle	s	l'adresse.	
3. (chercher) Nous		le musée.	
4. (accompagner) J	ŗ	ma famille.	
5. (louer) Vous		un appartement.	
6. (présenter) Sylv	ie et Luc	leurs a	amis à leurs parents.
The ir Verb Famil	'y		
To conjugate ir vei	rbs, drop ir	from the infinitive and	then add these endings:
je	is	nous	issons
tu	is	vous	issez
il, elle, on	it	ils, elles	issent
Conjugation 102			
and s 's in them. By	the time yo	ou're finished conjugation	al with infinitives like <i>choisir</i> and <i>réussir</i> that already have <i>i</i> 's ng them they may look a little strange (Nous réussissons, Tu he correct form of the verb and express what each tourist does:
1. Nous/finir		_ à huit heures.	
2. On/réfléchir		·	
3. Ils/jouir		de tout.	
4. Tu/applaudir		au théâtre.	
5. Elle/réussir		à parler français.	
6. Je/choisir		un bon tour.	
7 Vous/agir		hien	

8. Alice et Berthe/remplir ______ les formulaires.

The re Verb Family



This family is, by far, the smallest. The verbs *attendre* (to wait for), *entendre* (to hear), and *vendre* (to sell) are high-frequency verbs that you'll be using and hearing on a regular basis. So, it will be necessary to commit this conjugation to memory. To conjugate *re* verbs, drop *re* from the infinitive and then add these endings:

je	S
tu	S
il, elle, on	
nous	ons
vous	ez
ils, elles	ent

Conjugation 103

People on vacation do all sorts of different things. Use your knowledge of *re* verbs to describe their actions. In the following, choose the verb that best completes the sentence. Then, provide the correct verb form to explain what each tourist is doing:

attendre (to wait for)	perdre (to lose)	descendre (to go down)
rendre (to return)	entendre (to hear)	répondre (to answer)
1. Tu le mé	tro.	
2. Elles en	ville.	
3. Nous not	re plan de la ville.	
4. Vous à d	es questions.	
5. Il les nou	ivelles (the news).	

6. Je	les documents.

Ask Me Anything

When planning your trip, you'll find lots of questions that you'll want to ask. Let's concentrate on the easy ones—those that require a simple yes or no answer.



There are four ways to show that you're asking a question. You can use:

- 1. intonation
- **2.** the tag *n'est-ce pas* (isn't that so?)
- **3.** Est-ce que at the beginning of your phrase
- **4.** inversion.

Intonation

The easiest way to show that you're asking a question is to simply change your intonation and raise your voice at the end of the sentence. To do this, place an imaginary question mark at the end of your statement and speak with a rising inflection.

Are you thinking about the trip?

Tu penses au voyage? (tew pahNs o vwah-yahzh)

Notice how your voice starts out lower and gradually keeps rising until the end of the sentence.

You are thinking about the trip.

Tu penses au voyage.

When using the same sentence as a statement of fact, notice how your voice rises and then lowers by the end of the sentence.

N'est-ce pas?

Another simple way to ask a question is to add the tag *n'est-ce pas (nehs pas/*isn't that so) at the end of the sentence.

Tu penses au voyage, n'est-ce pas?

Est-ce que

Yet another way to ask the same question is to put *Est-ce que (ehs-kuh)* at the beginning of the sentence. *Est-ce que* is not translated but does indicate that a question follows:

Est-ce que tu penses au voyage?

Inversion



The last way to form a question is by *inversion*, which is used far more frequently in writing than in conversation. *Inversion* means reversing the word order of the *subject pronoun* and the *conjugated verb form*. Several rules govern inversion, which can get tricky—but don't despair. If you feel more comfortable using one of the other three methods mentioned, by all means, use them. You will still be speaking perfectly correct French, you will be understood, and your question will be answered. For those who are up to the challenge, the rules are as follows:

- Avoid inverting with *je*. It's awkward and is very rarely used.
- You can ONLY invert subject pronouns with conjugated verbs. DO NOT INVERT with nouns! Look at some examples to see how inversion works with the subject pronouns:

Tu penses au voyage?

Nous expliquons bien. Expliquons-nous bien?

Vous parlez français. Parlez-vous français?

Ils commandent du vin. Commandent-ils du vin?

Elles habitent à Paris. Habitent-elles à Paris?

• A -t- must be added with il and elle to avoid having two vowels together. This usually happens only with verbs in the er family. For the ir and re families, the il and elle verb forms end in a consonant:

Travaille-**t**-il aujourd'hui?

Elle contacte l'agent. Contacte-t-elle l'agent?

Il finit son dessert. Finit-il son dessert?

Il travaille aujourd'hui.

Elle attend le bus. Attend-elle le bus?

• When you have a noun subject and you want to use inversion, you MUST replace the noun with the appropriate pronoun. You may retain the noun at the beginning of the question, but then you must invert the corresponding pronoun with the conjugated verb form. For example:

Le chanteur **est-il** français? The pronoun *il* was chosen because *le chanteur* (the singer) is a singular, masculine noun. No *-t-* was necessary because the verb ends in a consonant.

La robe **est-elle** trop petite? The pronoun *elle* was chosen because *la robe* (the dress) is a feminine, singular noun. Again, no *-t-* was necessary because the verb ends in a consonant.

Le docteur et le dentiste **travaillent-ils** aujourd'hui? The pronoun *ils* was chosen because we are referring to more than one male noun.

Les brochures **sont-elles** à notre disposition? The pronoun *elles* was chosen because we are referring to a feminine, plural noun.

Le gâteau et la mousse **sont-ils** excellents? The pronoun *ils* was chosen because when referring to two nouns of different genders, the male noun is *always* given precedence.

Remember that whether you are using intonation, *est-ce que*, *n'est-ce pas*, or inversion, you are asking for exactly the same information: a yes/oui (wee) or no/non (nohN) answer:

Tu poses des questions intelligentes?

Est-ce que tu poses des questions intelligentes?

Tu poses des questions intelligentes, n'est-ce pas?

Poses-tu des questions intelligentes?

Ask Me if You Can

Imagine that you're sitting on a bus with your tour group. Unfortunately, you're stuck in horrible traffic on the autoroute and you and your fellow travelers are bored beyond belief. To keep yourselves occupied, you decide to ask questions about everyone on board, including yourselves. Using the subjects and actions listed, write questions in as many ways as you can.

5. tu/attendre toujours les autres

2. il/descendre souvent en ville 6. les garçons/jouer au tennis

3. vous/accomplir beaucoup 7. elles/écouter le guide

4. Marie/téléphoner toujours à sa famille **8.** Luc et Anne/sembler heureux

And the Answer Is...

If you're an upbeat person who enjoys doing lots of things, you'll surely want to know how to answer "yes." To answer affirmatively (yes), use *oui (wee)* and then give your statement:

Oui, je danse.

Vous dansez?

To answer yes to a negative question, use si.

Tu ne danses pas bien?

Si, je danse bien.

Perhaps you're in a foul mood and everyone and everything is getting on your nerves. Or maybe "no" is just an honest answer. To answer negatively (no), use *non* (*nohN*) and then add *ne* and *pas* (not), respectively, before and after the conjugated verb form. Remember, if there are two verbs, only the first is conjugated:

Vous fumez?

Non, je ne fume pas.

Non, je ne désire pas fumer.

You can easily vary your negative answers by putting the following negative phrases before and after the conjugated verb:

ne...jamais (nuh...zhah-meh)

never

Je ne fume jamais.

I never smoke.

ne...plus (nuh...plew)

no longer

Je ne fume plus.

I no longer smoke. (I don't smoke anymore.)

ne...rien (nuh...ryaN)

nothing, anything

Je ne fume rien.

I'm not smoking anything.

If you want to increase your vocabulary quickly, you'll need to have as many verbs as possible on the tip of your tongue. Tables 7.4, 7.5, and 7.6 provide you with practical lists of the most frequently used *er*, *ir*, and *re* verbs—these are the ones that you'll need the most in any given situation.

Verb Tables

Table 7.4 Common er Verbs

aider	eh-day	to help
annoncer	ah-nohN-say	to announce
bavarder	bah-vahr-day	to chat
changer	shahN-zhay	to change
chercher	shehr-shay	to look for
commencer	koh-mahN-say	to begin
danser	dahN-say	to dance
demander	duh-mahN-day	to ask

(table continued on next page)

(table continued from previous page)

dépenser day-pahN-say to spend (money)

donner doh-nay to give

écouter ay-koo-tay to listen (to)

étudier *ay-tew-dyay* to study

expliquer *eks-plee-kay* to explain

exprimer *eks-pree-may* to express

fermer fehr-may to close

fonctionner fohNk-syohN-nay to function

garder gahr-day to keep, watch

habiter ah-bee-tay to live (in)

indiquer aN-dee-kay to indicate

jouer zhoo-ay to play

laver lah-vay to wash

manger mahN-zhay to eat

marcher mahr-shay to walk

nager nah-zhay to swim

oublier oo-blee-yay to forget

parler pahr-lay to speak

penser pahN-say to think

préparer *pray-pah-ray* to prepare

présenter pray-zahN-tay to present, introduce

quitter kee-tay to leave, remove

regarder ruh-gahr-day to look at, watch

regretter ruh-gruh-tay to regret

rencontrer rahN-kohN-tray to meet

retourner ruh-toor-nay to return

sembler sahN-blay to seem

signer see-nyay to sign

téléphoner tay-lay-foh-nay to telephone

travailler *trah-vah-yay* to work

voyager vwah-yah-zhay to travel

Table 7.5 Common ir Verbs

agir ah-zheer to act

avertir ah-vehr-teer to warn

blanchir blahN-sheer to bleach, whiten

choisir shwah-zeer to choose

finir fee-neer to finish

guérir gay-reer to cure

jouir zhoo-eer to enjoy

maigrir *meh-greer* to become thin

obéir oh-bay-eer to obey

punir *pew-neer* to punish

réfléchir ray-flay-sheer to reflect, think

réussir ray-ew-seer to succeed

Table 7.6 Common re Verbs

attendre ah-tahNdr to wait (for)

descendre deh-sahNdr to go (come) down

entendre ahN-tahNdr to hear

perdre pehrdr to lose

répondre ray-pohNdr ah to answer

vendre vahNdr to see

The Least You Need to Know

- Subject pronouns can be used to replace any subject noun.
- Any verb that follows a subject noun or pronoun must be properly conjugated.
- There are different rules for conjugating verbs belonging to the *er*, *ir*, and *re* families.
- The easiest way to indicate that you're asking a question is to raise the intonation in your voice.

PART 2 TRAVEL

8 Meetings and Greetings	<u>81</u>
9 I'd Like to Get to Know You	<u>91</u>
10 Finally, You're at the Airport	<u>107</u>
11 Getting to the Hotel	<u>119</u>
12 Hooray, You've Made It to the Hotel!	133



Chapter 8 Meetings and Greetings



In This Chapter

- ➤ Greetings and salutations
- ➤ All about être (to be)
- > The different professions
- > Getting the information you need

You planned your trip in Chapter 7, and the time has come to put what you've learned to good use. Now that you can create simple French sentences (using subject nouns, pronouns, and regular verbs) and ask yes-no questions, you're ready to engage in a short conversation.

While you're sitting on the plane on your way to a glorious vacation in a French-speaking country, you might want to strike up a conversation with the person sitting next to you. If that person speaks French, you're in luck. This is an excellent opportunity for you to introduce yourself and, perhaps, to get a few helpful hints and recommendations about places to visit, restaurants to go to, and things to do in the country you're visiting.

Making Friends

Even though you've read every travel book in your local bookstore, you may still be a little nervous about your trip. What you really need to do is speak to someone from the country—someone who lives there and can fill you in on everything you can do and see and everywhere to go. Where can you find this person? Probably sitting right next to you on the plane! There's plenty of time before you arrive at your destination, so why not strike up a conversation?

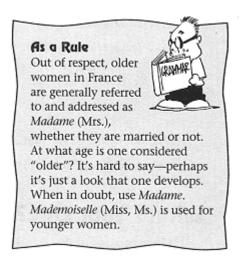
Since you don't know the person at all, a formal approach is *de rigueur* (mandatory). A typical opening conversation might start with many of these phrases:

Bonjour	bohN-zhoor	Hello.
Bonsoir	bohN swahr	Good evening.
monsieur	muh-syuh	Sir
madame	mah-dahm	Miss, Mrs.
mademoiselle	mahd-mwah-zehl	Miss
Je m'appelle	zhuh mah-pehl	My name is (I call myself)
Comment vous appelez-vous?	kohN-mahN voo zah-play voo	What is your name?
Comment allez-vous?	kohN-mahN tah-lay voo	How are you?
Très bien.	treh byaN	Very well.
Pas mal.	pah mahl	Not bad.
Comme ci comme ça.	kohm see kohm sah	So so.

During an informal opening conversation (between young people or friends), you might use these phrases:

Salut!	sah-lew	H1!
Je m'appelle.	zhuh mah-pehl	My name is (I call myself)
Comment t'appelles- tu?	kohN-mahN tah-pehl tew	What's your name?
Ça va?	sah vah	How's it going?
Ça marche?	sah mahrsh	How's it going?
Ça va.	sah vah	O.K.
Ça marche.	sah mahrsh	O.K.

To Be or Not To Be



If you'd really like to get to know the person you are talking to, ask him or her a few questions about himself or herself: Where he or she is from, for example. You'll also want to respond correctly when others ask where you are from. To do this, you will need the verb *être* (to be). Just as it is in English, the verb *to be* (*être*) is irregular, and all of its forms must be memorized. Because you will be using this verb so frequently, make it a top priority to memorize its forms. Compare the conjugations in Table 8.1. As you will see, there are more irregular forms in French than there are in English.

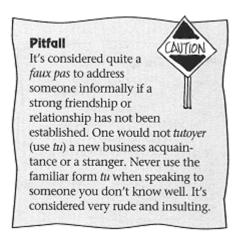


Table 8.1 The Verb être (to be)

je suis	zhuh swee	I am
tu es	tew eh	you are
il, elle, on est	eel (ehl) (ohN) eh	he, she, one is
nous sommes	noo sohm	we are
vous êtes	voo zeht	you are
ils, elles sont	eel (ehl) sohN	they are

Do you detect an unfamiliar accent when speaking to an acquaintance? Get ready to satisfy your curiosity by using the verb être to ask about a person's origins. You're ready to proceed:

Formal use:			
Vous êtes d'où?	voo zeht doo	Where are you from?	
Informal use:			
Tu es d'où?	tew eh doo	Where are you from?	
Je suis de (city).	zhuh swee duh	I am from (city).	

To express the state you come from, keep the following in mind:

Use de (from) for all feminine states; that is, any state ending in e and for any state whose name has an adjective:

Je suis de Maine.

Je suis de New York.

Use du (from) for all masculine states; that is, states ending in any letter other than e.

Je suis du Vermont.

Use des (from) to say that you come from the U.S.

Je suis des États-Unis.

What's Your Line?



You can also use *être* to ask about a person's job or to talk about your own job. The feminine forms are given in parentheses in Table 8.2. Some occupations have only masculine or feminine forms despite the gender of the person employed. Other professions use the same word for masculine and feminine employees, but require the genderappropriate noun marker (le [un] or la [une]).

Formal use:

0 1 4	kehl eh vohtr	What is your
Quel est votre métier?	may-tyay	profession?
mener?		

Informal use:

Quel est ton métier?	kehl eh tohNmay-tyay may-tyay	What is your profession?
Je suis	zhuh swee	I am

Table 8.2 Professions

Profession	Pronunciation	Meaning
agent de police m.	ah-zhahN duh poh-lees	police officer
avocate	ah-voh-kah(t)	lawyer
bijoutier (bijoutière)	bee-zhoo-tyay (bee-zhoo-tyehr)	jeweler

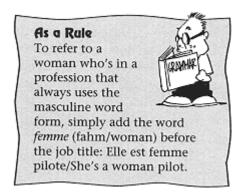
caissier (caissière)	keh-syay (keh-syehr)	cashier
coiffeur (coiffeuse)	kwah-fuhr (kwah-fuhz)	hairdresser
commerçante	koh-mehr-sah $N(t)$	merchant
dentiste m.	dahN-teest	dentist

(table continued on next page)

(table continued from previous page)

Profession	Pronunciation	Meaning
docteur m.	dohk-tuhr	doctor
électricien(ne)	ay-lehk-tree-syaN (ay-lehk-tree- syehn)	electrician
étudiante	ay-tew-dyahN (ay-tew-dyahNt)	student
facteur (factrice)	fahk-tuhr (fahk-trees)	postal worker
gérante	zhay-rahN(t)	manager
infirmier (infirmière)	aN-feer-myay (ahN-feer-myehr)	nurse
mécanicien(ne)	may-kah-nee-syaN (may-kah-nee-syehn)	mechanic
médecin m.	mayd-saN	doctor
musicien(ne)	mew-zee-syaN (mew-zee-syehn)	musician
pompier m.	pohN-pyay	firefighter
secrétaire m. or f.	seh-kray-tehr	secretary
serveuse f.	sehr-vuhz	waitress

Idioms with être



Imagine that you are on the phone with your French-speaking relative, Uncle Gaston. You think you hear him say to you, "Je suis en train de préparer le dîner." Hearing the cognates *train*, *preparer*, and *diner*, you immediately assume that Uncle Gaston is a chef on one of France's trains, perhaps on the T.G.V. (Train à Grande Vitesse—a very modern and fast train). But how could this be? The last you heard, he was a nephrologist at a leading teaching hospital in Paris. Did he have a change of heart? If you think you hear something that sounds wildly implausible, chances are you're right. Just when you think you have a handle on the language, *idioms*, those linguistic bugaboos, are ready to trip you up. In this case, your Uncle was using an idiomatic expression that means he's busy preparing dinner (bouillabaisse perhaps?). Table 8.3 will show you some new idioms with *être*.

Table 8.3 Idioms with être

être à ehtr ah to belong to

être d'accord (avec) ehtr dah-kohr to agree (with)

être de retour ehtr duh ruh-toor to be back

être en train de + infinitive ehtr ahN traN duh to be in the act of, busy

être sur le point de + infinitive ehtr sewr luh pwaN duh to be on the verge of

Make sure to conjugate the verb when you use it in context:

This newspaper is mine.

Ce journal est à moi.

Je suis d'accord. I agree.

Est-il de retour? Is he back?

Nous sommes en train de

manger.

We are busy eating.

Es-tu sur le point de finir? Are you on the verge of finishing?

Become Very Nosy

Picture this: That sublime hunk in seat 6B—you think he's cute. What phrases do you need to probe more deeply and develop the relationship of your dreams? You have a million questions and you want thorough answers. You're going to have to ask *information questions* to find out all the relevant facts you seek. Whatever the situation or problem, you'll be able to see it through with the words and expressions in Table 8.4.

Table 8.4 Information Questions

à quelle heure ah kehl uhr at what time
à qui ah kee to whom
à quoi ah kwah to what

avec qui ah-vehk kee with whom

avec quoi ah-vehk kwah with what

de qui duh kee of, about, from whom

de quoi duh kwah of, about, from what

combien (de + noun) kohN-byaN (duh) how much; many

comment kohN-mahN how

(table continued on next page)

(table continued from previous page)

où	00	where
d'où	doo	from where
pourquoi	poor-kwah	why
quand	kahN	when
qui	kee	who, whom
que	kuh	what
qu'est-ce que	kehs-kuh	what

Obtaining Information the Easy Way

You're ready to make your move. What's your opening line? Something corny like, "Excuse me, where are you from?" Or, "Where are you going?" Or perhaps you have a more interesting question that will break the ice. No matter how you choose to pursue your line of questioning, you'll find that the easiest way to ask for information is to put the question word (as listed in Table 8.4) immediately after the verbal phrase or thought. Here are some questions you might want to ask a traveling companion:

Vous voyagez (Tu voyages) avec qui?

Vous voyagez (Tu voyages) pourquoi?

Vous voyagez (Tu voyages) comment?

Vous parlez (Tu parles) de qui? de quoi?

Vous regardez (Tu regardes) quoi?

Vous êtes (Tu es) d'où?

Vous habitez (Tu habites) où en France?

Le vol (the flight) arrive quand? à quelle heure?

Un soda coûte combien?

Obtaining Information by Using est-ce que

Information questions can also be asked by using *est-ce que*. This is done by putting the question word at the very beginning of the sentence and then adding *est-ce que* before the verbal phrase or thought:

Avec qui est-ce que vous voyagez (tu voyages)?

Pourquoi est-ce que vous voyagez (tu voyages)?



Comment est-ce que vous voyagez (tu voyages)?

De qui? De quoi est-ce que vous parlez (tu parles)?

Qu'est-ce que vous regardez (tu regardes)?

D'où est-ce que vous êtes (tu es)?

Où est-ce que vous habitez (tu habites) en France?

Quand? À quelle heure est-ce que le vol (the flight) arrive?

Combien est-ce que un soda coûte?

Obtaining Information by Using Inversion

Finally, you can use inversion to ask information questions. Put the question word(s) (as listed in Table 8.4) before the inverted subject pronoun and conjugated verb form:

Avec qui voyagez-vous (voyages-tu)?

Pourquoi voyagez-vous (voyages-tu)?

Comment voyagez-vous (voyages-tu)?

De qui? De quoi parlez-vous (parles-tu)?

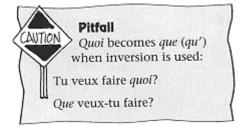
Que regardez-vous (regardes-tu)?

D'où êtes-vous (es-tu)?

Où habitez-vous (habites-tu) en France?

Quand? À quelle heure le vol (the flight) arrive-t-il?

Combien coûte-t-il un soda?



You will probably ask for information in a variety of different ways. No doubt you'll choose the way that feels more comfortable and seems to flow. Most of the time, however, you will probably tack the question word or phrase onto the end of your statement (Vous êtes d'où?). Why not? It's easy and it works. Using *est-ce que* may be your choice on occasion, especially if you have a noun subject (A quelle heure est-ce que I'avion arrive?). At other times, you might find it preferable to invert (Que cherches-tu?). Whichever way you choose, you will be perfectly understood and will get the information you need.

Ask Away

Read each of the following paragraphs. Ask as many questions as you can, based on the information given to you in each selection. In paragraph A, you are asking about Robert. In paragraph B, you must ask Georgette questions about herself:

- A. Robert est des États-Unis. Il voyage avec sa famille en France en voiture. Ils passent deux mois en France. Is désirent visiter tous les villages typiques. Ils retournent à Pittsburgh en septembre.
- **B.** Je m'appelle Georgette. Je suis de Nice. Je cherche une correspondante américaine parce que je désire pratiquer l'anglais. Je parle anglais seulement quand je suis en classe. J'adore aussi la musique. Je suis sérieuse.

The Least You Need to Know

- Choose your words carefully! The greeting words you use depend upon your familiarity with that person.
- The verb *être* is one of the most useful verbs in French. It is essential to memorize it because it is irregular.
- You can ask yes/no questions by using intonation, the tag *n'est-ce pas, est-ce que* at the beginning of a sentence, and inversion.
- You can get information easily by learning a few key words and phrases, and by placing them at the end of the thought, before *est-ce que* at the beginning of the sentence, or before an inverted question form.

Chapter 9 I'd Like to Get to Know You



In This Chapter

- > Family members
- Expressing possession
- Making introductions
- ➤ All about avoir (to have)
- > Descriptions

If you've successfully used the linguistic tools provided in the preceding chapter, then you should be well on your way to introducing yourself and making new friends. You certainly don't want to appear rude, so how about introducing your family members to your new acquaintances? Perhaps you, too, will meet a new friend and be introduced to members of his or her family. Whatever the circumstances, it helps to be prepared.

Let's say there is someone in particular you think you would like to meet. But before you make your introduction, you'd like to find out a few things about this person. This chapter will give you the tools you need to find out what your potential pal is really like.

What a Family!

How many times have you opened your mouth during the course of a conversation only to find that you've done a magnificent job of sticking your foot in it? If you're anything like me, it's probably happened more often than you care to remember. Have you ever (as I have done) mistaken someone's father for his grandfather? Or worse yet, someone's wife for his mother? I've learned not to make any assumptions when I meet someone. Table 9.1 will help you to avoid a potentially embarrassing situation.

Table 9.1 Family Members

Male	Pronunciation	Meaning	Female	Pronunciation	Meaning
le père	luh pehr	father	la mère	lah mehr	mother
le grand- père	luh grahN-pehr	grandfather	la grand-mère	lah graN-mehr	grandmother
le beau-père	luh bo- pehr	father-in-law	la belle-mère	lah behl- mehr	mother-in-law
l'enfant	lahN-fahN	child	l'enfant	lahN-fahN	child
le frère	luh frehr	brother	la soeur	lah suhr	sister
le demi-frère	luh duh-mee frehr	step-brother	la demi-soeur	lah duh-mee suhr	step-sister
le beau-fils	luh bo- fees	stepson, son-in- law	la belle-fille	lah behl- fee-y	step-daughter
le fils	luh fees	son	la fille	lah fee-y	daughter
l'oncle	lohNkl	uncle	la tante	lah tahNt	aunt
le cousin	luh koo-zahN	cousin	la cousine	lah koo-zeen	cousin
le neveu	luh nuh-vuh	nephew	la nièce	lah nyehs	niece
le mari	luh mah-ree	husband	la femme	lah fahm	wife
le gendre	luh zhahNdr	son-in-law	la belle-fille	lah behl-fee-y	daughter-in-law
le petit ami	luh puh-tee tah- mee	boyfriend	la petite amie	lah puh-tee tah- mee	girlfriend

So, you've got a large family. How much easier it is to group our kids, parents, and grandparents together when we speak about them. Here are some useful plurals and their spellings:

les enfants	lay zahN-fahN	the children
les parents	lay pah-rahN	the parents
les grands-parents	lay grahN-pah-rahN	the grandparents
les beaux-parents	lay bo pah-rahN	the in-laws

Are You Possessed?

Don't be upset, but you're probably possessed. That is, you're somebody's somebody: your mother's child, your friend's friend, your brother's sister, or your sister's brother. There are two ways to show possession in French: by using the preposition *de* and by using possessive adjectives.

Possession with de

To show possession in English, we put 's or s' after a noun. But there are no apostrophes in French. In order to translate Roger's mother into French, a speaker would have to say The mother of Roger = la mère de Roger. The preposition de means of and is used to express possession or relationship. De is repeated before each noun and becomes d' before a vowel:

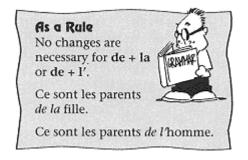
C'est le père de Jean et d'Anne.

He's John and Anne's father.

If the possessor is referred to not by name but by a common noun such as *the boy* or *the parents* (*He is the boy*'s *father*: The father of the boy; or *That's the parents' car*: The car of the parents), then *de* contracts with the definite articles *le* and *les* to express *of the*, as shown in Table 9.2.

Table 9.2 Contractions with de

de +	le	DU
de +	les	DES



Examples using contractions with de are:

Ce sont les parents du garçon.

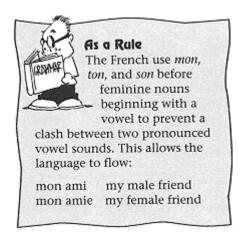
Ce sont les parents *des* jeunes filles.

Express These Relationships

Now that you understand how to use *de* to express possession, how would you say: Michael's mother? André and Marie's father? The girls' grandparents? The boy's uncle? The family's grandfather? The child's brother?

Possessive Adjectives

The possessive adjectives *my*, *your*, *his*, *her*, and so on, show that something belongs to someone. In French, possessive adjectives agree with the nouns they describe (the person or thing that is possessed) and not with the subject (the person possessing them). See how this compares with English:



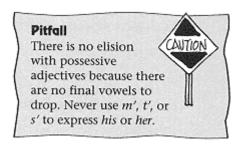
English	French
He loves his mother.	Il aime sa mère.
She loves her mother.	Elle aime sa mère.
He loves his father.	Il aime son père.
She loves her father.	Elle aime son père.

Son and sa both mean his or her because the possessive adjective agrees with the noun it modifies, not with the subject. Therefore, her father = son père because son agrees with the word père, which is masculine; and his mother = sa mère because sa agrees with the word mère, which is feminine. This difference makes French very tricky to English speakers. Just remember that it is important to know the gender (masculine or feminine) of the noun possessed. When in doubt, look it up! Table 9.3 summarizes the use of possessive adjectives.

Table 9.3 Possessive Adjectives

Used before masculine singular nouns or feminine singular nouns beginning with a vowel	Used before feminine singular nouns beginning with a consonant only	Used before all plural nouns
mon (mohN) my	ma (mah) my	mes (may) my
ton (tohN) your (fam.)	ta (tah) your (fam.)	tes (tay) your (fam.)
son (sohN) his, her	sa (sah) his, her	ses (say) his, her
notre (nohtr) our	notre (nohtr) our	nos (no) our
votre (vohtr) your (pol.)	votre (vohtr) your (pol.)	vos (vo) your (pol.)
leur (luhr) their	leur (luhr) their	leurs (luhr) their

State Your Preference



Do you have a favorite song, color, restaurant, vacation spot? We all have our own individual preferences. What are yours? Express them by using the correct possessive adjective (mon, ma, mes).

Examples:

Mon acteur favori est Danny DeVito.

acteur favori

acteurs favoris

Mes acteurs favoris sont Mel Gibson et Patrick Swayze.

actrices favorites

restaurants favoris

couleur favorite

chanson (song) favorite

sport favori

film favori

Let Me Introduce You

Let me introduce myself. My name is Gail. And I'd love for you to meet my husband, Doug, who's helped me tremendously with this book. Do you know my sons Eric and Michael? Eric is a computer wiz. This manuscript couldn't have been typed without him. And Michael, well, he's my source of moral support. Now, let's make some introductions in French:

Permettez-moi de me présenter. Je m'appelle .

Pehr-meh-tay mwah duh muh pray-zahN-tay. Zhuh mah-pehl .

You might ask about a companion:

Vous connaissez (Tu connais) mon cousin, Roger?

voo koh-neh-say (tew koh-neh) mohN koo-zahN roh-zhay?

If the answer is *no (non)*, then you would say:

Je vous présente (Je te présente) mon cousin, Roger.

zhuh voo pray-zahNt (zhuh tuh pray-zahNt) mohN koo-zahN roh-zhay.

or

C'est mon cousin, Roger.

seh mohN koo-zahN roh-zhay.

To express pleasure at having met someone, you might say:

Formally

Je suis *content(e)* [heureux (heureuse), enchanté(e)] de vous connaÎtre. zhuh swee kohN-tahN [zuh-ruh(z), zahN-shahN-tay] duh voo koh-nehtr I am glad (happy, delighted) to know you.

Informally

Enchanté(e), C'est un plaisir *ahN-shahN-tay*, *seh tuhN pleh-zeer* Delighted. It's a pleasure.

The correct reply to an introduction is:

Moi de même. *mwah dmehm* The pleasure is mine.

Can You?

Are you interested in initiating a conversation and getting your family or traveling companion involved? If so, see if you can do the following in French:

- **1.** Introduce yourself to someone.
- **2.** Ask someone if they know a member of your family.
- **3.** Introduce a member of your family to someone.
- **4.** Express pleasure at having met someone.
- **5.** Respond to someone who says how glad they are to have met you.

Taking the Conversation a Little Further

Perhaps you would like to discuss how many children you have or your age; or you might want to describe family members or friends who aren't present. A verb that you will find most helpful is *avoir* (to have). Like the verb *être* (to be), *avoir* is an irregular verb, and all of its forms (as seen in Table 9.4) must be memorized.

Table 9.4 The Verb avoir (to have)

j'ai	zhay	I have
tu as	tew ah	you have
il, elle, on a	eel, (ehl), (ohN) ah	he, she, one has
nous avons	noo zah-vohN	we have

(table continued on next page)

(table continued from previous page)

vous avez voo zah-vay you have

ils, elles ont *eel, (ehlz) ohN* they have

Idioms with avoir

In Chapter 4, you were given many idioms with *avoir* that express physical conditions. To refresh your memory, review Chapter 4.

Now you are ready for some new *avoir* idioms. Perhaps you would like to thank a family for giving you the *opportunity* to stay in their home. You might be tempted to give a French twist to our word *opportunity*. After all, *opportunité* does have a French ring to it. When you look up your creation (*opportunité*) in a bilingual dictionary, you will find that the word does exist, but it doesn't mean what you had hoped (in fact, it means *expediency*, *advisability*, *fitness*). To avoid other mistakes, study the *avoir* idioms in Table 9.5.

Table 9.5 Idioms with avoir

avoir l'occasion de	ah-vwahr loh-kah-zyohN duh	to have the opportunity to

avoir de la chance ah-vwahr duh lah shahNs to be lucky

avoir l'habitude de ah-vwahr lah-bee-tewd duh to be accustomed to

avoir l'intention de ah-vwahr laN-tahN-syohn duh to intend to

avoir le temps de ah-vwahr luh tahN duh to have the time to

avoir lieu ah-vwahr lyuh to take place

Make sure to conjugate the verb when you use it in context:

J'ai l'occasion de voyager I have the opportunity to travel.

Tu as de la chance. You're lucky.

J'ai l'habitude de dÎner à at six heures. I'm accustomed to dining at six o'clock.

Avez-vous l'intention de partir bientôt? Do you intend to leave soon?

Ils n'ont pas le temps d' attendre. They don't have the time to wait.

Le rendez-vous a lieu à midi. The meeting is taking place at noon.

Using avoir

Avoir is a verb that you'll be constantly using. Now that you've taken the time to learn all of its forms and useful idiomatic expressions, see if you can properly complete the following thoughts:

avoir de la chance	avoir l'occasion de			
avoir l'habitude de	avoir le temps de			
avoir l'intention de	avoir lieu			
1. Tu ne travailles pas. Alors tuaider tes parents.				
2. Il regarde la télévision tous les jours. Ilregarder la télévision.				
3. Vous avez gagné (won) la loterie. Vous				
4. Elles sont riches. Elles	visiter la France chaque année (every year).			
5. J'étudie le français. Un jour j'		d'aller (to go) à Paris.		
6. La cérémonie aujourd'hui (today).				

What's He/She Like?

I've been blabbing about myself for several chapters now. Are you curious to know what I'm like? Do you have a mental picture of what a French author looks like? Did you guess brunette (thank you, L'Oréal), brown eyes, 5'4", thin, and young at heart? (I'd tell you my real age, but my students might be curious enough to read this book and discover the answer to a very well-kept secret.) That's me.

If you want to describe a person, place, thing, or idea in detail, you must use adjectives. French adjectives always agree in gender (masculine or feminine) and number (singular or plural) with the nouns or pronouns they modify. In other words, all the words in a French sentence must match:

Her father is happy. Son père est *content*.

Her mother is happy. Sa mère est *contente*.

Fortunately, many adjectives follow the same, or almost the same, rules for gender and plural formation as the nouns you've studied in Chapter 6.

Gender of Adjectives

With most adjectives, you form the feminine by simply adding an *e* to the masculine form, as shown in Table 9.6. You will notice that a pronunciation change occurs when an *e* is added after a consonant. That consonant, which was silent in the masculine, is now pronounced in the feminine form. When the *e* is added after a vowel, there is no change in pronunciation.

Table 9.6 Forming Feminine Adjectives

Masculine		Feminine		Meaning
âgé	ah-zhay	âgée	ah-zhay	old, aged
américain	ah-may-ree-kahN	américaine	ah-may-ree-kehn	American
amusant	ah-mew-zahN	amusante	ah-mew-zahNt	amusing, fun
bleu	bluh	bleue	bluh	blue
blond	blohN	blonde	blohNd	blond
charmant	shahr-mahN	charmante	shahr-mahNt	charming
content	kohN-tahN	contente	kohN-tahNt	glad
court	koor	courte	koort	short
dévoué	day-voo-ay	dévouée	day-voo-ay	devoted
élégant	ay-lay-gahN	élégante	ay-lay-gahNt	elegant
fatigué	fah-tee-gay	fatiguée	fah-tee-gay	tired
fort	fohr	forte	fohrt	strong
français	frahN-seh	française	frahN-sehz	French
grand	grahN	grande	grahNd	big
haut	0	haute	ot	tall, big
intelligent	aN-teh-lee-zhahN	intelligente	aN-teh-lee- zhahNt	intelligent
intéressant	aN-tay-reh-sahN	intéressante	aN-tay-reh-sahNt	interesting
joli	zhoh-lee	jolie	zhoh-lee	pretty
lourd	loor	lourde	loord	heavy
occupé	oh-kew-pay	occupée	oh-kew-pay	busy
ouvert	oo-vehr	ouverte	oo-vehrt	open
parfait	pahr-feh	parfaite	pahr-feht	perfect
petit	puh-tee	petite	puh-teet	small
poli	poh-lee	polie	poh-lee	polite
prochain	proh-shahN	prochaine	proh-shehn	next
situé	see-tew-ay	située	see-tew-ay	situated

If an adjective already ends in an e, it is not necessary to make any changes at all. Both the masculine and feminine forms are spelled and pronounced exactly the same (see the adjectives in Chapter 3, pages 27–29).

malade (*mah-lahd*) sick

célibataire (say-lee-bah-tehr) single mince (maNs) thin

célèbre (say-lehbr) famous

chauve (shov) bald moderne (moh-dehrn) modern

comique (koh-meek) comical pauvre (pohvr) poor

drôle (*drohl*) funny propre (*prohpr*) clean

facile (fah-seel) easy sale (sahl) dirty

faible (fehbl) weak splendide (splahN-deed)

formidable (fohr-mee-dahbl) great sympathique (saN-pah-teek) nice

honnête (*oh-neht*) honest triste (*treest*) sad

maigre (mehgr) thin vide (veed) empty

If a masculine adjective ends in x, the feminine is formed by changing x to se, which gives the feminine ending a z sound, as seen in Table 9.7.

Table 9.7 Adjectives Ending in eux and euse

Masculine		Feminine	
affectueux	ah-fehk-tew-uh	affectueuse	ah-fehk-tew-uhz
ambitieux	ahN-bee-syuh	ambitieuse	ahN-bee-syuhz
courageux	koo-rah-zhuh	courageuse	koo-rah-zhuhz
curieux	kew-ryuh	curieuse	kew-ryuhz
dangereux	dahNzh-ruh	dangereuse	dahNzh-ruhz
délicieux	day-lee-syuh	délicieuse	day-lee-syuhz
furieux	few-ryuh	furieuse	few-ryuhz
généreux	zhay-nay-ruh	généreuse	zhay-nay-ruhz
heureux (happy)	uh-ruh	heureuse	uh-ruhz
malheureux (unhappy)	mahl-uh-ruh	malheureuse	mahl-uh-ruhz
paresseux (lazy)	pah-reh-suh	paresseuse	pah-reh-suhz
sérieux	say-ryuh	sérieuse	say-ryuhz

If a masculine adjective ends in *f*, the feminine is formed by changing *f* to *ve*. See Table 9.8 for pronunciation changes.

Table 9.8 Adjectives Ending in f and ve

Masculine		Feminine	
actif	ahk-teef	active	ahk-teev
attentif	ah-tahN-teef	attentive	ah-tahN-teev
imaginatif	ee-mah-zhee-nah-teef	imaginative	ee-mah-zhee-nah-teev
impulsif	aN-pewl-seef	impulsive	aN-pewl-seev
intuitif	aN-tew-ee-teef	intuitive	aN-tew-ee-teev
naÏf	nah-eef	naÏve	nah-eev
neuf (new)	nuhf	neuve	nuhv
sportif	spohr-teef	sportive	spohr-teev
vif lively	veef	vive	veev

If a masculine adjective ends in er, the feminine is formed by changing er to ère, as shown in Table 9.9.

Table 9.9 Adjectives Ending in er and ère

Masculine		Feminine		Meaning
cher	shehr	chère	shehr	dear, expensive
dernier	dehr-nyay	dernière	dehr-nyehr	last
entier	ahN-tyay	entière	ahN-tyehr	entire
étranger	ay-trahN-zhay	étrangère	ay-trahN-zhehr	foreign
fier	fyehr	fière	fyehr	proud
léger	lay-zhay	légère	lay-zhehr	light
premier	pruh-myay	première	puh-myehr	first

Some masculine adjectives double the final consonant and then add e to form the feminine, as shown in Table 9.10.

Table 9.10 Adjectives that Double Their Consonants

Masculine		Feminine		Meaning	
ancien	ahN-syaN	ancienne	ahN-syehn	ancient, old	
bas	bah	basse	bahs	low	

(table continued on next page)

(table continued from previous page)

Masculine		Feminine		Meaning
bon	bohN	bonne	bohn	good
européen	ew-roh-pay-aN	européenne	ew-roh-pay-ehn	European
gentil	zhahN-tee-y	gentille	zhahN-tee-y	nice, kind
gros	gro	grosse	gros	fat, big
mignon	mee-nyohN	mignonne	mee-noyhn	cute

Finally, the adjectives in Table 9.11 list irregular feminine forms that must be memorized.

Table 9.11 Irregular Adjectives

Masculine		Feminine		Meaning
beau*	bo	belle	behl	beautiful
blanc	blahN	blanche	blahNsh	white
complet	kohN-pleh	complète	kohN-pleht	complete
doux	doo	douce	doos	sweet, gentle
faux	fo	fausse	fos	false
favori	fah-voh-ree	favorite	fah-voh-reet	favorite
frais	freh	fraÎche	frehsh	fresh
long	lohN	longue	lohNg	long
nouveau*	noo-vo	nouvelle	noo-vehl	new
vieux*	vyuh	vieille	vyay	old

^{*}The French use special forms: bel, nouvel, and vieil **before** masculine nouns beginning with a vowel or vowel sound to prevent a clash between two pronounced vowel sounds. This allows the language to flow.

un nouvel appartement un vieil appartement un vieil appartement

If the adjective comes after the noun, then the regular masculine form is used:

L'appartement est nouveau. L'appartement est vieux.


Caltural Tidbits

Although French men become âgé or vieux as they mature, French women are considered forever young. Until her teens, a girl is tout jeune (very young). During adolescence and her 20s, she becomes une jeune fille (a young girl). In her 30s she is referred to as encore jeune (still young). A middle-aged woman remains jeune toujours (as young as ever). And an older woman, in her 70s or 80s, is considered éternellement jeune (forever young).

More Than One? What Are They Like?

Perhaps you'd like to describe a physical or personality trait that is common to more than one of your family members. This is now a relatively simple task to perform because adjectives are often made plural in the same way as the nouns you've already studied.

The plural of most adjectives is formed by adding an unpronounced s to the singular form:



Singular	Plural
timide	timide(s)
charmant(e)	charmant(e)s
joli(e)	joli(e)s
fatigué(e)	fatigué(e)s

If an adjective ends in s or x, it is unnecessary to add the s:

Singular	Plural
exquis	exquis
heureux	heureux

Most masculine singular adjectives ending in al change al to aux in the plural:

Singular	Plural
spécial	spéciaux

For the irregular, masculine, singular adjectives *beau*, *nouveau*, and *vieux*, the problem of having two conflicting vowel sounds (one at the end of the adjective and the other at the beginning of the noun that follows) is eliminated by adding an *s* or an *x* when the plural is formed. This eliminates the need for a plural form for the special masculine singular

adjectives *bel, nouvel,* and *vieil* that are used only before nouns beginning with a vowel or a vowel sound. Note the plural formation for these masculine adjectives.

Singular	Plural	Example
beau	beaux	de beaux films
bel	beaux	de beaux appartements
nouveau	nouveaux	de nouveaux films
nouvel	nouveaux	de nouveaux appartements
vieux	vieux	de vieux films
vieil	vieux	de vieux appartements

What's Your Position?

In French, most adjectives are placed after the nouns they modify. Compare this with English, where we do the opposite:



un homme intéressant an interesting man

Adjectives showing:

BEAUTY: beau, joli

A

GE: jeune, nouveau, vieux

GOODNESS (or lack of it): bon, gentil, mauvais, vilain

SIZE: grand, petit, court, long, gros, large

generally precede the nouns they modify. Remember **BAGS**, and you'll have no trouble with these adjectives:

un beau garçon	a handsome boy
une large avenue	a wide avenue

Complete the Descriptions


How would you describe the Eiffel Tower, the car of your dreams, the mayor of your city? Here's an opportunity to
give your opinions about certain things by using appropriate adjectives. Complete your descriptions carefully using
the rules you've learned.

1. La Tour Eiffel est une	tour	
2. Les film français sont de	films	

3. Le président des	États-Unis est un	homme	
=			

- **4.** Les boutiques parisiennes sont de_____boutiques____
- **5.** Le musée du Louvre est un ____ musée ____

Personal Ads



Read the following personal ads taken from a few French magazines and newspapers. Describe the person writing the ad and the type of person being sought.

FRANCAIS, 25 ans, plein de charme, romantique et cultivé aimerait rencontrer Jeune Française pour sorties sympathiques 27 ANS, excellent situation de dentiste, célibataire, BC.BG, il est dynamique et sympa, il est sentimental, il voudrait faire connaissance d'une J.F. tendre en vue de relations sérieuses et durables.

JEUNE AMERICAIN, 26 ans, séduisant sincère, intelligent, bonne situation financière, 1m79, cherche française pariant anglais. App. Victor

Ingénieur, Alexis, 30 ans, du charme et de l'élégance. C'est un homme sincère, courtois, généreux, qui souh, renc. une J.F. simple et naturelle pour s'investir dans une union durable. Célib.

FRANCINE, maman divorcée, simple, sage et dévouée, 35 ans, technicienne, offre son charme et sa tranquillité, à monsieur stable, courtois, aimant les enfants, la nature et la vie paisible.

Homme d'affaire, la trentaine, distingué, raffiné, aisé, généreux. Bel homme. Almant le beau (Porsche, Cartier), désire combler belle jeune femme 20/25 ans, pour vie dorée, fuxueuse et enviée.

The Least You Need to Know

- There is no 's in French. To show possession use the following formula: thing possessed + de + possessor.
- To show possession using an adjective, the adjective must agree with the person or thing possessed, not with the possessor.
- *Avoir* is an important irregular verb that expresses not only physical conditions, but also luck, intention, and opportunity.
- Adjectives agree in number and gender with the nouns they describe.
- Many adjectives follow the same rules for gender and plural formation as nouns.
- Irregularities must be memorized.

Chapter 10 Finally, You're at the Airport



In This Chapter

- ➤ What you need to know about airplanes and airports
- ➤ All about aller (to go)
- > Giving and receiving directions
- What to say if you don't understand something

Congratulations! You've planned a trip, you've gotten on the plane, and you've had a very pleasant conversation with the person sitting next to you. You've gotten the names of some good restaurants, places you want to be sure to visit, and perhaps the phone number of someone to call who will show you around town.

Your plane hasn't even landed yet, but you are mentally preparing for all the things you'll have to do before you even start off for your hotel: you must get your bags, go through customs, change some money, and find a means of transportation to get to your hotel. By the end of this chapter, you'll have accomplished these things and more.

The Plain Plane

A plane ride is often long and tedious. Sometimes you might experience some minor inconveniences or delays. During your trip, you might want to see about changing your seat, or perhaps you have some questions for the flight crew. Maybe they've stuck you in the smoking section, and you're a militant nonsmoker; or your traveling companion is seated a few rows in front of you, and you'd like to join him or her; or perhaps you'd simply like to ask the crew about takeoff and landing. The words and phrases in Table 10.1 will help you get information and solve simple problems you may encounter on board.

Caltaral Tidbits

When your flight finally does arrive at the airport, you'll see the sign Bienvenue (Welcome). If a friend or relative is there to greet you, expect to hear them wish you welcome by saying Bienvenue. A more formal greeting is:

Soyez le bienvenue (addressed to one male)

Soyez la bienvenue (addressed to one female)

Soyez les bienvenus (addressed to more than one male or a mixed group of males and females)

Soyez les bienvenues (addressed to more than one female)

Table 10.1 Inside the Plane

airline	la ligne aérienne	lah lee-nyuh ahy-ryehn
airline terminal	l'aérogare (f.), le terminal	lahy-roh-gahr, luh tehr- mee-nahl
airplane	l'avion (m.)	lah-vyohN
airport	l'aéroport	lahy-roh-pohr
aisle	le couloir	luh kool-wahr
on the aisle	côté couloir	koh-tay kool-wahr
board, embark	embarquer	ahN-bahr-kay
crew	l'équipage (m.)	lay-kee-pahzh
deboard, disembark, exit	débarquer	day-bahr-kay
emergency exit	la sortie (l'issue) de secours	lah sohr-tee (lee-sew) duh suh-koor
gate	la porte	lah pohrt

(table continued on next page)

(table continued from previous page)

landing l'atterrissage lah-teh-ree-sahzh

life vest le gilet de sauvetage luh zhee-leh duh sohv-tahzh

(non) smokers (non) fumeurs (nohN) few-muhr

row le rang *luh rahN*

seat la place, le siège lah plahs, luh syehzh

takeoff le décollage *luh day-koh-lahzh*

trip le voyage *luh vwah-yahzh*

by the window côté fenêtre koh-tay fuh-nehtr

Airline Advice

If you've flown before, you know that airlines always have instructions about boarding, safety, and emergency procedures. Once on board, you will find an emergency card in your seat pocket, and your flight attendant will demonstrate any number of devices, from seat belts to oxygen masks. Read the following information to see if you can decipher the information the airline is trying to convey:

En cabine...

Pour votre confort et votre sécurité, n'emportez avec vous qu'un seul bagage de cabine

N'y placez pas d'objects considerés comme dangereux (armes, couteaux, ciseaux, etc.). Ils seront retirés lors des contrôles de sécurité.

What advice are they giving about your bags?

En soute... (In the hold...)

Choisissez des bagages solides, fermant à clé. Fixez à l'intérieur et à l'extérieur une étiquette d'identification. Évitez les articles suivants: médicaments, devises (securities), chèques, papiers d'affaires ou importants, bijoux et autres objects de valeur. Conservez-les avec vous en cabine

On the Inside

There is a lot to do after you are inside the airport, but don't worry—there will be plenty of signs to point you in the right direction. Sometimes it's hard to judge where to go first. My first stop is usually the bathroom. After that, I slowly progress from one area to the next, taking care of all my business at a slow and steady pace. Table 10.2 will give you all the words you'll need to know after you're in the airport as well as outside on the way to your first destination!

Table 10.2 Inside the Airport

arrival l'arrivée lah-ree-vay

baggage claim area la bande, les bagages (m.) lah bahnde, lay bah-gahzh

bathrooms les toilettes (f.) lay twah-leht

bus stop l'arrêt de bus lah-reh duh bews

car rental la location de voitures lah loh-kah-syohN duh vwah-

tewr

carry-on luggage les bagages à main lay-bah-gahzh ah maN

cart le chariot luh shah-ryoh

departure le départ luh day-pahr

destination la destination lah dehs-tee-nah-syohN

elevators les ascenseurs (m.) lay-zah-sahN-suhr

entrance l'entrée lahN-tray

exit la sortie lah-sohr-tee

flight le vol luh vohl

information les renseignements (m.) lay rahN-seh-nyuh-mahN

lost and found les objets trouvés lay zohb-zheh troo-vay

miss the flight manquer (rater) le vol mahN-kay (rah-tay) luh vohl

money exchange le bureau de change luh bew-ro duh shahNzh

passport control le contrôle des passeports luh kohN-trohl day pahs-pohr

porter le porteur luh pohr-tuhr

security check le contrôle de sécurité luh kohN-trohl duh say-kew-

ree-tay

stop-over l'escale lehs-kahl

suitcase la valise lah vah-leez

taxis les taxis lay tahk-see

ticket le billet, le ticket luh bee-yeh,luh tee-keh

Signs Everywhere

With airport security at a maximum today due to terrorist threats and bomb scares, you can be sure that you will see many signs indicating the rules and procedures that must be followed. It is very important that you understand what you may and may not do. Even if you break a rule unintentionally, it can be scary to be approached by a *gendarme* speaking

a language in which you have limited fluency. Following are the signs you can expect to see in Charles de Gaulle airport. Read them carefully and then match each sign with the information it gives you:

AVIS AUX PASSAGERS

Il est formellement interdit par la loi de transporter une arme dissimulée à bord d'un avion.

Les règlements en vigeur imposent l'inspection des passagers et des bagages à main lors de contrôle de sécurité.

Cette inspection peut être refusé. Les passagers refusant cette inspection ne seront pas autorisés à passer le contrôle de sécurité. Chariot reservé aux passagers; utilisation interdite au delà du trottoir de l'aérogare.

В

ATTENTION:

Pour des raisons de sécurité, tout objet abandonné peut être détruit par les services de police.

Les passagers sont donc instamment priés de conserver leurs bagages avec eux.

Α

ATTENTION:

Ne mettez pas votre sécurité en péril:n'acceptez aucun bagage d'une autre personne.

D

Veuillez présenter tous vos bagages à l'enregistrement, y compris vos bagages à main.

Ε

TRANSPORT DES ARMES À FEU

Les armes à feu transportées dans les bagages enregistrés doivent être déchargés et faire l'objet d'une déclaration auprès de nos services.

Les passagers transportant des armes sans les déclarer ou chargées sont passibles d'une amende de 1000 dollars ou équivalent.

F

Which sign is telling you that:

- 1. If you leave something behind, it might be destroyed
- **2.** All of your baggage will be checked, even carry-ons
- **3.** You can be searched for hidden weapons
- **4.** You may carry a weapon if you declare it
- **5.** You can only use the baggage cart within the airport
- **6.** You shouldn't carry a suitcase for someone else

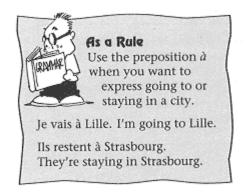
Going, Going, Gone

It's easy to get lost in sprawling international airports. To get yourself back on track, you'll need to know how to ask the right questions. One of the verbs you'll use a lot is *aller* (to go), an irregular verb that must be memorized (see Table 10.3 for conjugation).

Table 10.3 The Verb aller (to go)

je vais	zhuh veh	I go
tu vas	tew vah	you go
il, elle, on va	eel, (ehl) (ohN) vah	he, she, one goes
nous allons	noo zah-lohN	we go
vous allez	voo zah-lay	you go
ils, elles vont	eel (ehl) vohN	they go

Can You Tell Me How to Get to ...?



If the airport is unfamiliar to you, you may need to ask for directions. This is relatively easy to do. There are two different ways of asking:

Où est le comptoir? oo eh luh kohN-twahr? Where is the counter?	Le comptoir, s'il vous plaÎt. <i>luh kohN-twahr seel voo pleh</i> . The counter, please.
---	--

Où sont les bagages? Les bagages, s'il vous plaÎt. oo sohN lay bah-gahzh? lay bah-gahzh seel voo pleh. The baggage claim, please.

So That's Where It Is

Sometimes, the place you are trying to find is right in front of you. For instance, suppose that you're trying to locate the ticket counter. With all the noise and confusion, you lose your bearings, and you don't realize that you are standing near the very place you are trying to find. When you ask the gentlemen next to you for directions, he may reply:

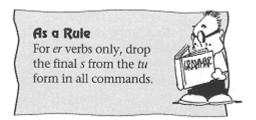
Voici le comptoir. *vwah-see luh kohN-twahr*. Here is the counter. Voilà le comptoir. *vwah-lah luh kohN-twahr*. There is the counter.

Giving and Receiving More Complicated Directions

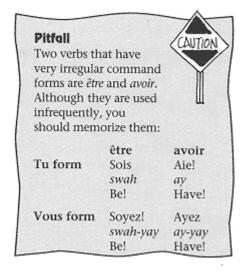
If the place you want to get to is not within pointing distance, you'll need other directions. The verbs in Table 10.4 will be very helpful in getting you where you want to go or perhaps in helping someone else who is lost.

Table 10.4 Verbs Giving Directions

aller	ah-lay	to go
continuer	kohN-tee-new-ay	to continue
descendre	day-sahNdr	to go down
marcher	mahr-shay	to walk
monter	mohN-tay	to go up
passer	pah-say	to pass
prendre	prahNdr	to take
tourner	toor-nay	to turn
traverser	trah-vehr-say	to cross



When someone directs you to a location, that person is giving you a command. The subject of a command is understood to be *you* since *you* are being told where to go or what to do. Because there are two ways to say *you* in French (the familiar *tu* and the polite, and always plural, *yous*), there are two different command forms. Choose the form that best suits the situation. To form commands, simply drop the *tu* or *yous* subject pronoun:



Va tout droit. *vah too drwah*. Go straight ahead.

Allez à gauche. *ah-lay ah gohsh.* Go to the left.

Using Commands

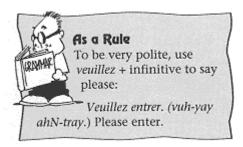
Imagine for a moment that, in Orly Airport, a Hungarian tourist approaches and asks you for directions. He doesn't speak English and you don't know a word of Hungarian. Fortunately, you both bought Idiot's Guides and know a little French. Help the poor lost Hungarian man by practicing your

commands. Complete Table 10.5 by filling in the missing command forms and their meanings.

Table 10.5 Command Forms

Verb	Tu	Vous	Meaning
aller	Va!	Allez!	Go!
continuer			
descendre			
marcher			
monter			
passer			
prendre (Chapter 11)	Prends!	Prenez!	Take!
tourner			
traverser			

Prepositions



Prepositions are used to show the relation of a noun to another word in a sentence. Refresh your memory with the idiomatic expressions for direction and location in Chapter 4 that are, in fact, prepositional phrases. Then add these simple prepositions in Table 10.6 that might also be useful for giving or receiving directions.

Table 10.6 Prepositions

à	ah	to, at
après	ah-preh	after
avant	ah-vahN	before
chez	shay	at the house (business) of
contre	kohNtr	against
dans	dahN	in
de	duh	from
derrière	deh-ryehr	behind
devant	duh-vahN	in front of



(table continued from previous page)

en	ahN	in
entre	ahNtr	between
loin (de)	lwaN (duh)	far (from)
par	pahr	by, through
pour	poor	for, in order to
près (de)	preh (duh)	near
sans	sahN	without
sous	soo	under
sur	sewr	on
vers	vehr	toward

Contractions

In certain cases, contractions form with the prepositions \hat{a} and de, whether they are used alone or as part of a longer expression:

	Le	Les
à	au	aux
de	du	des

La porte est à côté de la douane.

Allez à la douane.

Allez à l'entrée.


La porte est à côté de l'entrée.

BUT

Allez **au** bureau de change. La porte est à côté **du** bureau de change.

Allez aux bagages. La porte est à côté des

bagages.



Are You Dazed and Confused?

What if someone gives you directions, and you don't understand? Perhaps the person to whom you are speaking is mumbling, speaking too fast, has a strong accent, or uses words you don't know. Don't be embarrassed. Ask for help in a kind, polite manner. You'll find the phrases in Table 10.7 to be an invaluable aid if you need to have something repeated or if you need more information.

Table 10.7 Expressing Lack of Understanding and Confusion

Excusez (Excuse)-moi ehk-skew-zay (ehk-skewz) mwah Excuse me Pardon Pardon me pahr-dohN Je ne comprends pas I don't understand *zhuh nuh kohN-prahN pah* Je ne vous (t') ai pas entendu. zhuh nuh voo zay (tay) pah zahN-I didn't hear you tahN-dew Répétez (Répète), s'il vous ray-pay-tay (ray-peht)seel voo Please repeat it (te) plaÎt (tuh) pleh Parlez (Parle) plus lentement. pahr-lay (pahrl) plew lahNt-Speak more slowly Qu'est-ce que vous avez (tu kehs-kuh voo zah-vay (tew ah) What did you say?

Caltural Tidbits

It always pays to know the word for thank you! After getting directions from a French-speaking person, you may respond with a simple merci (mehr-see), which means thank you. If you are feeling profoundly grateful, you may wish to say merci beaucoup, meaning thank you very much. In either case, the person will likely respond Je vous en prie (zhuh voo zahN pree), which means not at all. (This phrase may also mean Please or Please do). Another possible reply is De rien (duh ryaN), which simply means You're welcome.

Get There!

as) dit?

You've been invited to spend your vacation in Canada at a friend's house. You've got all your bags and you're ready to leave the airport now. You take out the directions he gave you to his house and realize they are in French! Trace the correct route and then put an **X** on the map where his house should be.



Prends le bus numéro 7. Quand tu arrives en ville, descends à l'avenue Mont-Royal. Prends l'avenue Mont-Royal et tourne à droite à la rue St.-Denis. Va tout droit. Passe par le boulevard St.-Joseph. Tu vas voir une école sur ta gauche. Puis tu vas voir une église à ta droite. Juste après l'église, tourne à gauche. Prends l'avenue Laurier. Passe près du cinéma. Juste après le cinéma, à la prochaine rue, tourne à droite. C'est l'avenue du Parc. Ma maison est là, sur la gauche, au coin de l'avenue du Parc et de l'avenue Laurier.

The Least You Need to Know

- The irregular verb *aller* is used to give directions and to speak about health and well-being.
- There are a few verbs that are tremendously useful in giving and taking directions: aller (to go), continuer, descendre, marcher, monter, passer, prendre (to take), tourner, and traverser (to cross).
- Leave out the subject (tu or vous) when you give a command.

Chapter 11 Getting to the Hotel



In This Chapter

- ➤ Planes, trains, and automobiles—the best way of getting around the city
- ➤ All about prendre (to take)
- > Renting a car
- ➤ Cardinal numbers
- ➤ Telling time

You'll probably find that it's far less painful and far more time-consuming than you thought to get through customs, find your bags, and change some money into francs. If you're lucky, you will have *transfers* (transportation provided as part of your travel package) to your hotel and someone waiting to whisk you away. If not, then you must figure out on your own how you are going to get to the hotel. This chapter discusses your options.

Cultural Tidbits

If it's Paris you're visiting, the R.A.T.P. (Régie Autonome des Transports Parisiens) directs the user-friendly bus and subway system. Green Parisian buses post their route and destination on the outside, front of the bus and their major stops on the bus's sides. The route of each line is indicated on a sign at every stop it makes. Free bus maps (autobus Paris—Plan du Réseau) are readily available at tourist offices and some métro booths. Because tickets may not be purchased aboard the bus, they must be bought ahead of time at a métro station or bureau de tabac (tobacconist).

Planes, Trains, and Automobiles

From the airport, there are several different means of transportation that can get you to your hotel: bus, subway, train, taxi, or car. To make the decision that is right for you, keep the following considerations in mind: Do you really want to carry your bags on a bus or the subway? (Remember what you packed!) Although taxis are fast and efficient, they are costly. Do you feel up to renting a car in a foreign country where you are unfamiliar with the traffic laws and street signs? Think carefully before you make a choice.

l'auto (f.)	lo-to	car
la voiture	lah vwah-tewr	car
le taxi	le tahk-see	taxi
le bus (l'autobus)	le bews (loh-toh-bews)	bus
le train	luh traN	train
le métro	luh may-tro	subway

Taking the Best Means of Transportation

However you decide to get where you are going, you will need to use the irregular verb *prendre* (*prahNdr*) (to take) to express which mode of transportation you have chosen. *Prendre* is a tricky verb: all singular forms end in a nasal sound, but the third person plural, *ils/elles*, is pronounced quite differently. The double *ns* eliminate the need for an initial nasal sound and give the first *e* a more open sound. Pay close attention to Table 11.1.

Table 11.1 The Verb prendre (to take)

je prends	zhuh prahN	I take
tu prends	tew prahN	you take
il, elle, on prend	eel (ehl) (ohN) prahN	he, she, one takes
nous prenons	noo pruh-nohN	we take
vous prenez	voo pruh-nay	you take
ils, elles prennent	eel (ehl) prehn	they take

If you've done your homework well, you should be able to tell someone which means of transportation you use to get to the following places: work and/or school, the supermarket, the nearest department store, downtown, a neighboring city.

Something New

Travelers interested in visiting from England and Belgium may now make use of the Chunnel. Although you can't drive through these new tunnels, *Le Shuttle* carries freight and cars with passengers (up to 180 vehicles) between Folkestone, England and Calais, France. Just drive a car onto a train at one end and drive off at the other—in just 35 minutes. Service is available 24 hours a day, and at peak times, trains depart every 15 minutes. No reservations are accepted, so drivers will be accommodated on a first-come, first-served basis. Drivers pay a charge per car, regardless of the number of occupants.


The other Chunnel service, *Eurostar*, carries only passengers (each train carries 800 people) and provides through service from London to Paris and London to Brussels.

Which Do You Prefer?

When you ask questions about the mode of transportation you've chosen, you'll use the interrogative adjective *quel* (which, what). Just like all adjectives, *which* agrees with the noun it modifies. Table 11.2 shows you how easy it is to make a match between the correct form of *quel* (keeping gender and number in mind) and the noun that follows it.

Table 11.2 The Possessive Adjective quel

	Masculine	Feminine
Singular	quel	quelle
Plural	quels	quelles



Be prepared for questions like these:

Quel bus est-ce que vous prenez (tu prends)?

kehl bews ehs-kuh vous pruh-nay (tew prahN)

Which bus are you taking?

Quelle marque de voiture est-ce vous louez (tu loues)?

kehl mahrk duh vwah-tewr ehs-kuh voo loo-ay (tew loo)

What make of car are you renting?

Using quel

Did you ever have a conversation with a friend who rambles on and on about a fabulous film she's just seen, but never mentions the title? You're about ready to explode from frustration when she finally decides to come up for air. You grab your chance and quickly interject: Which film? Here are some typical answers that don't give enough information. Pursue your line of questioning by using *quel*:

J'aime le film. Quel film?

Je prends le train. Je loue une voiture.

J'aime la couleur. Je cherche de bonnes cassettes.

J'achète(buy) les jolies blouses. Je regarde le match.

Je lis (read) de bons journaux. Je prépare des plats délicieux.

Fill 'er Up

If you are adventurous, you might want to rent a car at *une location de voitures*. Check out rates of a few car rentals before you make a decision because rates vary from agency to agency. Keep in mind that gasoline is very expensive in most foreign countries, usually more than double the price Americans generally pay. Familiarize yourself with all driving and traffic laws. The following phrases are very useful when renting a car:

Je voudrais louer une (give	e make of car).
zhuh voo-dreh loo-ay ewn_	<u> </u>
I would like to rent a	

Je préfère la transmission automatique. zhuh pray-fehr lah tranhz-mee-syohN o-toh-mah-teek. I prefer automatic transmission.

Quel est le tarif à la journée (à la semaine) (au kilomètre)? kehl eh luh tah-reef ah lah zhoor-nay (ah la suh-mehn) (o kee-lo-mehtr)? How much does it cost per day (per week) (per kilometer)?

Quel est le montant de l'assurance? kehl eh luh mohn-tahN duh lah-sew-rahNs? How much is the insurance?

Le carburant est compris? *luh kahr-bew-rahN eh kohN-pree?* Is the gas included?

Acceptez-vous des cartes de crédit? Lesquelles? *ahk-sehp-tay voo day kahrt duh kray-dee? lay-kehl?* Do you accept credit cards? Which ones?

lah bah-tree

If you've decided to rent a car, take a tip from me: Carefully inspect the car—inside and out—because you never know what might go wrong after you're on the road. Make sure there is *un cric (uhN kreek)* a jack and *un pneu de secours (uhN pnuh duh suh-koor)* a spare tire in the trunk.

battery

Outside the Car

la batterie

la poignée	lah pwah-nyay	door handle
le carburateur	luh kahr-bew-rah-tuhr	carburetor
le coffre	luh kohfr	trunk
le phare	luh fahr	headlight
le moteur	luh moh-tuhr	motor
le pare-choc	luh pahr-shohk	bumper
l'essuie-glace (m.)	leh-swee glahs	windshield wiper
le capot	luh kah-po	hood
le radiateur	luh rahd-yah-tuhr	radio
le feu arrière	luh fuh ah-ryehr	tail light
la transmission	lah trahNz-mee-syohN	transmission
le ventilateur	luh vahN-tee-lah-tuhr	fan
le réservoir à essence	luh ray-sehr-vwahr ah eh-sahNs	gas tank

l'aile	lehl	fender
la plaque d'immatriculation	lah plahk dee-mah-tree-kew-lah-syohN	license plate
le pneu	luh pnuh	tire
la roue	lah roo	wheel

Inside the Car

l'accélérateur (m.)	lahk-say-lay-rah-tuhr	accelerator
le clignotant	luh klee-nyoh-tahN	directional signal
le changement de vitesses	luh shahNzh-mahN duh vee-tehs	gear shift
le klaxon	luh klahk-sohN	horn
l'allumage	lah-lew-mahzh	ignition
la radio	lah rahd-yo	radio
le volant	luh voh-lahN	steering wheel
les freins (m.)	lay fraN	brakes
la pédale d'embrayage	lah pay-dahl dahN-brah-yahzh	clutch pedal
la boÎte à gants	lah bwaht ah gahN	glove compartment
le frein à main	luh fraN ah maN	hand brake
le coussin (sac) gonflable	luh koo-saN (sahk) gohn-flahbl	air bag
le freinage anti-blocage	luh freh-nahzh ahn-tee bloh-kahzh	antilock brake system

In Europe, distance is measured by kilometers. Refer to Table 11.4 for the approximate equivalents.

Table 11.4 Distance Measures (Approximate)

Miles	Kilometers
62	1
3	5
6	10
12	20
31	50
62	100

Caltural Tidbits

The French use the word feu (which really means "fire") to refer to a traffic light. Just as in the United States, you are required to stop au feu rouge (at the red light) and to go au feu vert (at the green light). Should you get stopped for running un feu rouge by a gendarme, you could always try using your foreign nationality as an excuse: Mais, je suis américain(e). Perhaps a simple apology might work: Pardon (Excusez-moi). Je le regrette.

Point Me in the Right Direction

By all means, learn those road signs—some of them are not as obvious as they should be. It took a one-week vacation and a near accident in Saint-Martin for me to figure out that the sign with a horizontal line through it meant NO ENTRY. Here are some road signs you need to be familiar with before you venture out on your own in a car.



My husband and I were driving along when all of a sudden we came to a fork in the road. I screamed, "Quick, go this way!" Unfortunately, he went "that" way. Maybe next time I'll remember to tell him whether to go east or west, north or south. If you plan on driving, make sure to know your compass directions. They're all masculine.

au nord	à l'est	au sud	à l'ouest
o nohr	ah lehst	o sewd	ah lwehst
to the north	to the east	to the south	to the west

How Much Is It?



In order to tell someone what flight or bus you are taking or to figure out how much a rental car is going to set you back, you'll need to learn the French numbers listed in Table 11.5. Believe it or not, these very same numbers will come in handy when you want to tell time, count to ten, or reveal your age.

Table 11.5 Cardinal Numbers

zéro	zay-ro	0
un	uhN	1
deux	duh	2
trois	trwah	3
quatre	kahtr	4
cinq	saNk	5
six	sees	6
sept	seht	7
huit	weet	8
neuf	nuhf	9
dix	dees	10
onze	ohNz	11
douze	dooz	12
treize	trehz	13
quatorze	kah-tohrz	14
quinze	kaNz	15
seize	sehz	16
dix-sept	dee-seht	17
dix-huit	dee-zweet	18
dix-neuf	dee-znuhf	19
vingt	vaN	20
vingt et un	vaN tav uhN	21

vingt-deux	vaN-duh	22
trente	trahNt	30

(table continued on next page)

(table continued from previous page)

quarante	kah-rahNt	40
cinquante	saN-kahNt	50
soixante	swah-sahNt	60
soixante-dix	swah-sahNt-dees	70
soixante et onze	swah-sahNt ay ohNz	71
soixante-douze	swah-sahNt-dooz	72
soixante-treize	swah-sahNt-trehz	73
soixante-quatorze	swah-sahNt-kah-tohrz	74
soixante-quinze	swah-sahNt-kaNz	75
soixante-seize	swah-sahNt-sehz	76
soixante-dix-sept	swah-sahNt-dee-seht	77
soixante-dix-huit	swah-sahNt-dee-zweet	78
soixante-dix-neuf	swah-sahNt-dee-znuf	79
quatre-vingts	kahtr-vaN	80
quatre-vingt-un	kahtr-vaN-uhN	81
quatre-vingt-deux	kahtr-vaN-duh	82
quatre-vingt-dix	kahtr-vaN-dees	90
quatre-vingt-onze	kahtr-vaN-onze	91
quatre-vingt-douze	kahtr-vaN-dooz	92
cent	sahN	100
cent un	sahN uhN	101
deux cents	duh sahN	200
deux cent un	duh sahN uhN	201
mille	meel	1000
deux mille	duh meel	2000
un million	uhN meel-yohN	1,000,000
deux millions	duh meel-yohN	2,000,000
un milliard	uhN meel-yahr	1,000,000,000
deux milliards	duh meel-yahr	2,000,000,000

When numbers are used before plural nouns beginning with a vowel, the pronunciation of the numbers changes to allow for elision:

Before a Consonant Before a Vowel Sound

deux jours (duh zhoor) deux oncles (duh zohNkl)

trois cartes (trwah kahrt) trois opinions (trwah zoh-pee-nyohN)

quatre valises (kaht vah-leez) quatre hôtels (kaht ro-tehl)

cinq dollars (saN doh-lahr) cinq années (saN kah-nay)

six femmes (see fahm) six hommes (see zohm)

sept francs (seht frahN) sept heures (seh tuhr)

huit mois (wee mwah) huit enfants (wee tahN-fahN)

neuf billets (*nuhf bee-yeh*) neuf artistes (*nuh fahr-teest*)

dix personnes (dee pehr-sohn) dix ans (dee zahN)

Caltaral Tidbits

The French write the number one with a little hook on top. In order to distinguish a 1 from the number 7, they put a line through the 7 when they write it: 7.

In numerals and decimals, where we use commas the French use periods and vice versa:

English	French
1,000	1.000
.25	0,25
\$9.95	\$9,95


French numbers are a little tricky until you get used to them. Look carefully at Table 11.5 and pay special attention to the following:

- The conjunction *et* (and) is used only for the numbers 21, 31, 41, 51, 61, and 71. Use a hyphen in all other compound numbers through 99.
- *Un* becomes *une* before a feminine noun:

vingt et un hommes et vingt et une femmes

- To form 71-79, use 60 + 11, 12, 13, and so on.
- To form 91–99, use 80 (4 20s) + 11, 12, 13, and so on.

• 80 (quatre-vingts) and the plural of *cent* for any number over 199 drop the *s* before another number, but not before a noun:



quatre-vingts dollars

quatre-vingt-trois dollars 83 dollars

deux cents dollars 200 dollars

deux cent cinquante dollars 250 dollars

- Do not use *un* (one) before *cent* and *mille*.
- *Mille* doesn't change in the plural.

What's Your Number?

Parisian phone numbers consist of eight numbers grouped in pairs of two. The regional code for Paris is (1). You must dial this number before the phone number when calling from outside the city. How would you ask the operator for these numbers?

45 67 89 77 48 21 15 51 46 16 98 13 43 11 72 94 41 34 80 61 42 85 59 02

What Time Is It?

Now that you are familiar with French numbers, it will be relatively easy to learn how to tell time, as explained in Table 11.6. A question that you will probably ask or hear asked very often is:

Quelle heure est-il?

kehl uhr eh-teel?

What time is it?

Table 11.6 Telling Time

Il est une heure.	eel eh tewn nuhr	It is 1:00.
Il est deux heures cinq.	eel eh duh zuhr saNk	It is 2:05.
Il est trois heures dix.	eel eh trwah zuhr dees	It is 3:10.
Il est quatre heures et quart.	eel eh kahtr uhr ay kahr	It is 4:15.
Il est cinq heures vingt.	eel eh saN kuhr vaN	It is 5:20.
Il est six heures vingt-cinq	eel eh see zuhr vaN-saNk	It is 6:25.

(table continued on next page)

(table continued from previous page)

Il est sept heures et demie. eel eh seh tuhr ay duh-mee It is 7:30. Il est huit heures moins vingteel eh wee tuhr mwaN vaN-It is 7:35 (25 minutes to cinq. saNk eight). Il est neuf heures moins vingt. eel eh nuh vuhr mwaN vaN It is 8:40 (20 minutes to Il est dix heures moins le eel eh dee zuhr mwaN luh It is 9:45 (a quarter to quart. (uhN) kahr ten). Il est onze heures moins dix. eel eh ohN zuhr mwaN dees It is 10:50 (10 minutes to eleven). Il est midi moins cinq. eel eh mee-dee mwaN saNk It is 11:55 (5 minutes to noon). Il est minuit. eel eh mee-nwee It is midnight.

- To express the time after the hour, the number of minutes is simply added; use *et* only with *quart et demi(e)*.
- To express time before the hour, use *moins le* (before, less, minus).
- To express half past noon or midnight, use the following:

Il est midi et demi.

Il est minuit et demi.

• With all other hours, *demie* is used to express half past.

It's not just enough to know how to say what time it is—you might want to know *at what time* an activity is planned or whether it is taking place in the morning, afternoon, or evening. Imagine that you asked someone at what time a play was being presented, and he responded. "Il y a deux heures." You might mistake this as meaning "at two o'clock" or "there are two hours" which, to you, means you have two hours before the play begins. In fact, you've missed the play because it started two hours ago. The expressions in Table 11.7 will help you deal with time.

Table 11.7 Time Expressions

une seconde	ewn suh-gohNd	a second
une minute	ewn mee-newt	a minute
une heure	ewn nuhr	an hour
du matin	dew mah-taN	in the morning (A.M.)

(table continued on next page)

(table continued from previous page)

de l'après-midi	duh lah-preh mee-dee	in the afternoon (P.M.)
du soir	dew swahr	in the evening (P.M.)
à quelle heure	ah kehl uhr	at what time?
à minuit précis	ah mee-nwee pray-see	at exactly midnight
à une heure précise	ah ewn uhr pray-seez	at exactly 1:00
à deux heures précises	ah duh zuhr pray-seez	at exactly 2:00
vers deux heures	vehr duh zuhr	at about 2:00
un quart d'heure	uhN kahr duhr	a quarter of an hour
une demi-heure	ewn duh-mee uhr	a half hour
dans une heure	dahN zew nuhr	in an hour
jusqu'à deux heures	zhew-skah duh zuhr	until 2:00
avant trois heures	ah-vahN trwah zuhr	before 3:00
après trois heures	ah-preh trwah zuhr	after 3:00
depuis quelle heure	duh-pwee see zuhr	since what time?
depuis six heures	duh-pwee see zuhr	since 6:00
il y a une heure	eel yah ewn nuhr	an hour ago
par heure	pahr uhr	per hour
tôt (de bonne heure)	to (duh boh nuhr)	early
tard	tahr	late
en retard	ahN ruh-tahr	late (in arriving)

The Least You Need to Know

- The irregular verb *prendre* is used when taking transportation.
- Quel is an adjective expressing which.
- If you plan on renting a car, you'll need to know French numbers and the metric system.
- Tell time easily by giving the hour and the number of minutes past the hour.

Chapter 12 Hooray, You've Made It to the Hotel!



In This Chapter

- > Getting the most from your hotel
- ➤ Ordinal numbers
- > Shoe verbs

You've successfully chosen a suitable means of transportation to get you where you want to go. Now, as you ride along, you try to get a feel for your new environment. You can hardly wait to get to your hotel so you can unpack and start your glorious vacation. Just as your patience is wearing thin, you catch a glimpse of your hotel in the distance. Your first impression reassures you that you've chosen wisely.

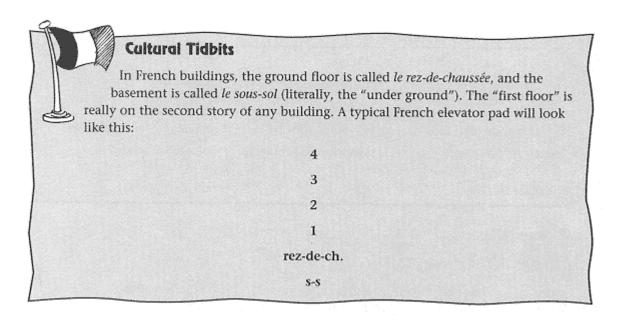
Are you a traveler who is happy with the bare minimum in accommodations? Do you feel that because you won't be spending much time in your room, you'd be wasting money on something that you wouldn't truly enjoy? Perhaps you'd rather spend more money on consumables: food, drink, side trips, and souvenirs. Or, on the other hand, are you someone who prefers the creature comforts of home at the very least and, at most, outright luxury. Do you want it all and expect to be treated royally? In this chapter, you will learn how to get the room and the services you expect from your hotel.

What a Hotel! Does It Have...?

Before leaving home, you will probably want to check with your travel agent or the hotel management to be sure that the hotel you've chosen has the amenities you desire. Depending upon your requirements, you will need to know the words for everything from *bathroom* to *swimming pool*. In the 1970s, my husband and I backpacked around Europe with a copy of Arthur Frommer's *Europe on \$5 a Day* under our arms. We hadn't made any reservations, so most nights we had to take whatever room we could get. In Paris, we wound up in a small room in the red-light district. The room didn't have its own bathroom, and we were not thrilled with having to share the W.C. down the hall—sometimes the wait was unbearable. Even with reservations, you may end up with some surprises—but it never hurts to ask questions when you are making your arrangements. See Table 12.1 for a basic list of hotel amenities.

Table 12.1 Hotel Facilities

bar	le bar	luh bahr
business center	le centre d'affaires	luh sahNtr dah-fehr
cashier	la caisse	lah kehs
concierge (caretaker)	le (la) concierge	luh (lah) kohN-syehrzh
doorman	le portier	luh pohr-tyay
elevator	l'ascenseur (m.)	lah-sahN-suhr
fitness center	le club santé	luh klewb sahN-tay
gift shop	la boutique	lah boo-teek
laundry and dry cleaning service	la blanchisserie	lah blahN-shees-ree
maid service	la gouvernante	lah goo-vehr-nahNt
restaurant	le restaurant	luh rehs-toh-rahN
swimming pool	la piscine	lah pee-seen
valet parking	l'attendance (f.) du garage	lah-tahN-dahNs dew gah-rahzh



When I was planning a trip to Martinique, my travel agent told me about a terrific hotel whose best rooms had balconies facing the ocean. She described the views as breathtaking. Unfortunately, we were not able to confirm a room with a balcony at the time of the reservation, but I figured I'd give it a shot after we arrived. As fate would have it, a travel agent and her large family arrived just as we did. She, too, was eager to trade up to a room with a view. Unfortunately, she was not able to make herself understood to the French-speaking staff. My husband and I, however, were rewarded for our fluency—we got a spectacular room overlooking the ocean! Study Table 12.2 to get a jump on the others, just as we did.

Table 12.2 Getting What You Want Nicely Furnished

a single (double) room	une chambre à un (deux) lits	ewn shahNbr ah uhN (duh) lee
air conditioning	la climatisation	lah klee-mah-tee-zah-syohN
alarm clock	le réveil	luh ray-vehy
balcony	le balcon	luh bahl-kohN
bathroom (private)	la salle de bains (privée)	lah sahl duh baN (pree-vay)
key	la clé (clef)	lah klay (klay)
on the courtyard	coté cour	koh-tay koor
on the garden	côté jardin	koh-tay zhahr-daN

(table continued on next page)

(table continued from previous page)

on the sea côté mer koh-tay mehr

safe (deposit box) le coffre luh kohfr

shower la douche lah doosh

telephone (dial-direct) le téléphone (direct) luh tay-lay-fohn (dee-rehkt)

television (color) la télévision (en couleurs) lah tay-lay-vee-zyohN (ahN koo-

luhr)

toilet facilities le W.C. luh doobl-vay say

Cultural Tidbits

In many foreign countries, the sink and bathtub (and/or shower) are located in what is called the bathroom, while the toilet and bidet are in the W.C. (water closet). Showers are often the hand-held type and are not affixed to the wall, which sometimes makes them rather difficult to negotiate.

Expressing Need

Don't you just hate it when your hotel skimps on towels? They often give four small bath towels and expect them to be enough for a couple with two kids. I alone could use three just for myself: hair, top half, and bottom half. Imagine how the rest of my family feels when they're left with my soggy remains! If you need something for your room to make your stay more enjoyable, the following phrases may help you:

Je voudrais zhuh voo-dreh I would like

Il me faut un (une)(des) eel muh foh tuhN (tewn) (day) I need a (some)

J'ai besoin d'un (une) zhay buh-zwaN duhN (ewn) I need a (for plural use de + noun)

Okay. You're all checked in, you've even unpacked, and now you're ready for a nice hot bath. But wait! The housekeeper has forgotten to provide you with any towels at all! Rather than making your sheets do double duty, call the front desk and ask for towels. The management, after all, is there to make sure that your stay is enjoyable. Table 12.3 lists a few things you might need.

Table 12.3 Necessities

une serviette	ewn sehr-vyeht	a towel
un drap de bain	uhN drah dbaN	a beach towel
une savonnette	ewn sah-voh-neht	a bar of soap
des cintres (m.)	day saNtr	hangers
un oreiller	uhN noh-reh-yay	a pillow
une couverture	ewn koo-vehr-tewr	a blanket
des glacons (m.)	day glah-sohN	ice cubes
un cendrier	uhN sahN-dree-yay	an ashtray
de l'eau minérale	duh lo mee-nay-rahl	mineral water
un rouleau de papier hygiénique	uhN roo-lo duh pah-pyay ee-zhyay- neek	a roll of toilet paper
des mouchoirs en papier	day moo-shwahr ahN pah-pyay	tissues
un transformateur	uhN trahnz-fohr-mah-tuhr	a transformer (an electric adaptor)

Just in Case

When you check into a hotel room there is usually a sign or two tacked onto the inside of the entry door. These notices often give important information to guests. Read a copy of the sign that I copied off the back of my hotel room door the last time I was in Paris. What did it tell everyone to do?

CONDUITE À TENIR EN CAS D'INCENDIE

En cas d'incendie dans votre chambre si vous ne pouvez pas maîtriser le feu :

- --Gagnez la sortie en fermant blen la porte de votre chambre et en suivant le balisage (floor lights).
- --Prévenez la réception

En cas d'audition du signal d'alarme :

- --Gagnez la sortie en refermant bien la porte de votre chambre et en suivant le balisage.
- --Si la fumée rend le couloir ou l'escalier impracticable :

Restez dans votre chambre;

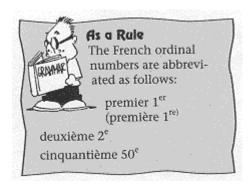
Manifestez votre présence à la fenêtre, en attendant l'arrivée des sapeurs-pompiers.

Going to the Top

We've all had an elevator experience where we've felt like a large sardine in a small can. When you're pushed to the back or squished to the side, you have to hope that a kind and gentle soul will wiggle a hand free and ask: *Quel étage, s'il vous plaÎt (kehl ay-tahzh seel voo pleh)?* You will need the ordinal numbers in Table 12.4 to give a correct answer: *Le deuxième étage, s'il vous plaÎt (luh duh-zyehm ay-tahzh see voo pleh)*.

Table 12.4 Ordinal Numbers

premier (première)	pruh-myay (pruh-myehr)	1st
deuxième (second[e])	duh-zyehm (suh-gohN[d])	2nd
troisième	trwah-zyehm	3rd
quatrième	kah-tree-yehm	4th
cinquième	saN-kyehm	5th
sixième	see-zyehm	6th
septième	seh-tyehm	7th
huitième	wee-tyehm	8th
neuvième	nuh-vyehm	9th
dixième	dee-zyehm	10th
onzième	ohN-zyehm	11th
douzième	doo-zyehm	12th
vingtième	vaN-tyehm	20th
vingt et un (e)ième	vaN-tay-uhN (ewn)-nyehm	21st
soixante-douzième	swah-sahNt doo-zyehm	72nd
centième	sahN-tyehm	100th



• *Premier* and *second* are the only ordinal numbers that must agree in gender (masculine or feminine) with the noun they describe. All other ordinal numbers must agree in number with the noun:

son premier fils

his (her) first son

sa première fille


his (her) first daughter

Les dixièmes anniversaries

Tenth wedding anniversaries

de mariage sont spéciaux.

are special.



- Except for *premier* and *second*, *ième* is added to all cardinal numbers to form the ordinal number. Drop the silent *e* before *ième*.
- Note that *u* was added in *cinquième*, and *v* replaced *f* in *neuvième*.
- Second(e) is generally used in a series that does not go beyond two.
- There is no elision with *huitième* and *onzième*. The definite article *le* or *la* does not drop its vowel:

the eighth day

le huitième jour

la onzième personne the eleventh person

• In French, cardinal numbers precede ordinal numbers:


the first two times

les deux premières fois

I'm Afraid There'll Have to Be a Change

Imagine that you want to sample a famous French delicacy, eat in a special restaurant, pay with your credit card, or buy a special gift. Naturally, you'll want some recommendation and will probably get opinions from everyone from the concierge to the chambermaid. In the course of your conversations, you'll have to use many verbs to get the information you seek. There are a few categories of regular *er* verbs whose endings require spelling changes in certain forms. In some instances, this is necessary to maintain the proper sound of the verb. In other instances, it's just one of the idiosyncrasies of the language. You should familiarize yourself with some of these verbs in each group because they are high-frequency words that you will use and see quite often.

These verbs are referred to as *shoe verbs* because the rules of conjugation work as if you put the subject pronouns that follow one set of rules within the shoe, and the others, outside the shoe. To make that more clear, look at the pronouns that go in and out of the shoe:



In other words, for all verbs in these categories, *je, tu, il, elle, on, ils,* and *elles* will follow one set of rules, while *nous* and generally, but not always, *vous* will follow a different set of rules. Now let's look at the different categories.

cer Verbs

For *cer* verbs, the *nous* form needs φ to maintain the soft sound of the e (s). This cedilla is added before the vowels e0, and e1.

placer (to place, set)

je place	nous plaçons
tu places	vous placez
il, elle, on place	ils, elles placent

Other verbs conjugated just like *placer* include:

annoncer	ah-nohN-say	to announce
avancer	ah-vahN-say	to advance (be fast—clocks and watches)
commencer (à)	koh-mahN-say (ah)	to begin
menacer	muh-nah-say	to threaten
remplacer	rahN-plah-say	to replace
renoncer à	ruh-nohN-say ah	to give up, renounce

Using cer Verbs

You should find *cer* verbs quite easy since there is really only one small change involved. Practice vocabulary and conversation by completing the sentence with the correct form of the appropriate verb from the list in the preceding section:

1. Le spectacle (commencer)	à neuf heures.
2. Nous (renoncer à)	à faire des projets.
3. Tu (remplacer)	_ta valise?
4. Ma montre (avancer)	
5. Ils (annoncer)	le départ du train.

ger Verbs

For ger verbs, the *nous* form needs an extra e to maintain the soft sound of the g (zh). This extra e is always added after g before the vowels a, o, and u.

manger (to eat)

je mange nous mangeons
tu manges vous mangez
il, elle, on mange ils, elles mangent

Other verbs that are conjugated just like *manger* are:

arranger	ah-rahn-zhay	to arrange
changer	shahN-zhay	to change
corriger	koh-ree-zhay	to correct
déranger	day-rahN-zhay	to disturb
diriger	dee-ree-zhay	to direct
nager	nah-zhay	to swim
obliger	oh-blee-zhay	to oblige
partager	pahr-tah-zhay	to share, divide
ranger	rahN-zhay	to tidy

Using ger Verbs

Like *cer* verbs, *ger* verbs have only one change to memorize. Giving the correct form of the verb in each sentence should prove to be a snap:

1. La fille de chambre/(rang	ger)la chambre.
2. Tu/(déranger)	_les autres clients.
3. Nous/(partager)	notre sandwich parce qu'il est très grand.
4. Vous/(nager)	_bien.
5. Ils/(arranger)	_tout.

ver Verbs

In *yer* verbs, the *y* is retained in the *nous* and *vous* forms. Within the shoe, an *i* is used instead of the *y*:

employer (to use)

j'emploie nous employons

tu emploies vous employez

il, elle, on emploie ils, elles emploient

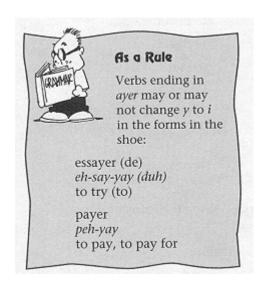
Other verbs that are conjugated just like *employer* are:

ahN-nwee-yay to bother, bore

ennuyer

envoyer *ahN-vwah-yay* to send

nettoyer *neh-twah-yay* to clean



payer (to use)

je paie (paye) nous payons

tu paies (payes) vous payez

il, elle, on paie (paye) ils, elles paient

(payent)

essayer (to try)

j'essaie (essaye) nous essayons

tu essaies (essayes) vous essayez

il, elle, on essaie (essaye) ils, elles essaient

(essayent)

Using yer Verbs

2. Il (employer)_____un plan de la ville.

3. Vous (ennuyer)_____les autres.

Do you feel confident with yer verbs? Keep the shoe image in your mind and remember that y changes to i. No	ЭW
have a go at conjugating the verbs below.	
1. Tu (payer)trop.	

- **4.** La fille de chambre (nettoyer) bien.
- **5.** J' (essayer) de parler français.

e+consonant+er Verbs

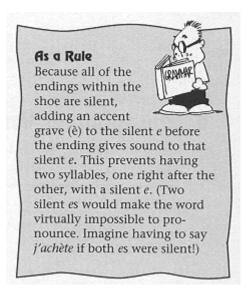
Verbs with a silent e in the syllable before the er infinitive ending (acheter: to buy; peser: to weigh) change the silent e to e for all forms in the shoe. Within the shoe, all the endings of the verbs are silent.

acheter (to buy)(

j'achè (ah-sheht) nous achetons (ahsh-tohN)

tu achètes (ah-sheht) vous achetez (ahsh-tay)

il, elle, on achète (ah-sheht) ils, elles achètent (ah-sheht)



Notice the difference in pronunciation of the verb inside and outside the shoe. Within the shoe, the first e has an accent grave, and \dot{e} is pronounced. Outside the shoe, the first e is unpronounced.

Other verbs that are conjugated just like *acheter* are:

achever	ahsh-vay	to finish, complete
amener	ahm-nay	to bring, lead to
emmener	ahNm-nay	to take, lead away
enlever	ahN-lvay	to take off, remove
peser	puh-zay	to weigh
promener	prohm-nay	to walk

Two verbs with silent *e* that double the consonant before the *er* infinitive ending, instead of adding the accent grave, are:

appeler (to call)

j'appelle (ah-pehl) nous appelons (ah-plohN)

tu appelles (ah-pehl) vous appelez (ah-play)

il, elle, on appelle (ah-pehl) ils, elles appellent (ah-pehl)

jeter (to throw)

je jette (zheht) nous jetons (zhuh-tohN)
tu jettes (zheht) vous jetez (zhuh-tay)
il, elle, on jette (zheht) ils, elles jettent (zheht)

Using e+consonant+er Verbs

It's very important to practice the correct spelling of e + consonant + er verbs—and not because spelling is so important. Let's face it, you're probably not going to be writing many letters in French. Why spend time on this? Because if you understand that accents give sounds to silent letters, then you'll be much more successful at perfecting your pronunciation. Take this opportunity to read and write at the same time:

1. (walk) Il	son chien.
2. (call) Vous	votre ami.
3. (take) J'	mon chapeau.
4. (throw) On	les papiers dans la poubelle.
5. (bring) Nous	nos enfants au cinéma.

é+consonant+er Verbs

Verbs with \acute{e} in the syllable before the infinitive ending change \acute{e} to \grave{e} in the shoe, where the endings to the conjugated verb forms are all silent:

préférer (to prefer)

je préfère (pray-fehr) nous préférons (pray-feh-rohN)
tu préfères (pray-fehr) vous préfèrez (pray-feh-ray)
il, elle, on préfère (pray-fehr) ils, elles préfèrent (pray-fehr)

Other verbs that are conjugated just like *préférer* are:

célébrer	say-lay-bray	to celebrate
espérer	ehs-pay-ray	to hope
posséder	poh-say-day	to own, possess
protéger	proh-tay-zhay	to protect
répéter	ray-pay-tay	to repeat

Using é+consonant+er Verbs

Once again	using accents	correctly will	ensure that yo	ou're speak	ring properly.	You can practice	vocabulary,
spelling, an	d pronunciatio	n all in one fel	1 swoop by co	ompleting t	the following	sentences:	

1. (celebrate) Je	mon anniversaire demain.
2. (Repeat)	_la phrase, s'il vous plaÎt.
3. (protect) Nous_	nos amis.
4. (hope) Ils	voyager.
5. (owns) Elle	une jolie voiture.

The Least You Need to Know

- To be happy in your hotel, learn the vocabulary for facilities and furnishings in order to ask for what you want and need.
- Ordinal numbers (except for *premier*: first) are formed by adding *ième* to the cardinal number.
- "Shoe verbs" follow a pattern of conjugation that resembles the outline of a shoe. Remember the shoe, and you'll remember how to conjugate the verb.

PART 3 FUN AND GAMES

13 What's the Weather?	<u>149</u>
14 Let's Sightsee	<u>161</u>
15 I Wanna Shop Till I Drop	<u>173</u>
16 Finally, A Home-Cooked Meal	<u>187</u>
17 Let's Eat Out	<u>205</u>
18 Let's Have Fun	227



Chapter 13 What's the Weather?



In This Chapter ➤ The weather ➤ Days of the week ➤ Months of the year ➤ Seasons ➤ Keeping a date ➤ All about faire (to make, do)

Your hotel is fabulous. Your room suits you to a *T* and has all the creature comforts, and then some. But it is time to get up and out. Before you head to the lobby, you glance out the window and notice that the sky is overcast, and you want to be prepared in case it rains. By the way, what are you going to do if that happens?

If you were at home, you'd probably tune into the weather channel to get the latest forecast. You could give this approach a shot, but remember, in a French-speaking country, all the announcers will be speaking French—and when it comes to weather, your knowledge of cognates won't take you too far. In this chapter, you'll tackle the weather report, and you'll also learn what you need to know to find out the hours at museums, movie theatres, and other places that may beckon on a rainy day.

It's 20 Degrees, but They're Wearing Shorts!

Let's say that you've turned on the television and manage to understand the weatherman when he reports that it is 20 degrees. But it's summer—how can this be? Is it possible that *La météo* (the forecast) is wrong? Perhaps it's time to consult the friendly *concierge* (care-taker/manager) at the front desk. The phrases in Table 13.1 will help you talk about the weather.

Table 13.1 Weather Expressions

Quel temps fait-il?	kehl tahN feh-teel	What's the weather?
Il fait beau.	eel feh bo	It's beautiful.
Il fait chaud.	eel feh sho	It's hot.
Il fait du soleil.	eel feh dew soh-lehy	It's sunny.
Il fait mauvais.	eel feh moh-veh	It's nasty (bad).
Il fait froid.	eel feh frwah	It's cold.
Il fait frais.	eel feh freh	It's cool.
Il fait du vent.	eel feh dew vahN	It's windy.
Il fait des éclairs (m.)	eel feh day zay-klehr	It's lightning.
Il fait du tonnerre.	eel feh dew toh-nehr	It's thundering.
Il fait du brouillard.	eel feh dew broo-yahr	It's foggy.
Il y a du brouillard.	eel yah dew broo-yahr	It's foggy.
Il fait humide.	eel feh tew-meed	It's humid.
Il y a de l'humidité.	eel yah duh lew-mee-dee-tay	It's humid.
Il y a des nuages.	eel yah day new-ahzh	It's cloudy.
Le ciel est nuageux.	luh syehl eh new-ah-zhuh	It's cloudy.
Le ciel est couvert.	luh syehl eh koo-vehr	It's overcast.
Il pleut.	eel pluh	It's raining.
Il pleut à verse.	eel pluh ah vehrs	It's pouring.
Il neige.	eel nehzh	It's snowing.
Il y a des rafales (f.).	eel yah day rah-fahl	There are gusts of wind.
Il y a de la grêle.	eel yah duh lah grehl	There's hail.
Il y a des giboulées (f.)	eel yah day zhee-boo-lay	There are sudden showers.

Before you get to the récéption (or concierge's desk), you suddenly remember that the French use Celsius (centigrade) rather than Fahrenheit. This means that when it is 20 degrees Celsius—it's a pleasant 68 degrees Fahrenheit.

To convert Fahrenheit to Centigrade, subtract 32 from the Fahrenheit temperature and multiply the remaining number by 5/9. This will give you the temperature in degrees Centigrade.

To convert Centigrade to Fahrenheit, multiply the Centigrade temperature by 9/5, then add 32. This will give you the temperature in degrees Fahrenheit.

What's the Temperature?

You never were that great in math, but you're determined to have a pretty good idea of what the temperature is. You arm yourself with a mini-solar calculator and ask the concierge:

Il fait quelle temperature?

eel feh kehl tahN-pay-rah-tewr?

What's the temperature?

If someone asks you what the temperature is (and you happen to know!), respond with the phrase *il fait* followed by the number of degrees. If it is below zero, throw a *moins* (minus) before the number.

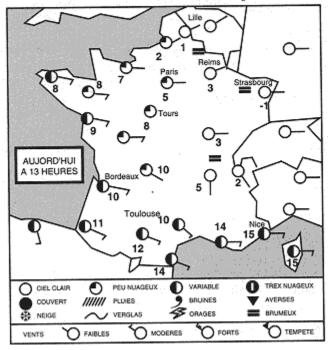
Il fait moins dix.	Il fait zéro.	Il fait soixante.
eel feh mwaN dees	eel feh zay-ro	eel feh swah-sahNt
It's 10 below.	It's zero.	It's sixty degrees.

But It Says in the Paper...

French newspapers, like American newspapers, contain weather information, complete with maps and symbols. Take a look at the following map to see if you can decipher the symbols. If you have trouble, consult the guide for help.

MÉTÉO

Brouillards et fraîcheur puis soleil



brouillards

broo-yahr

fog

fraÎcheur

freh-shuhr

chilly

soleil

soh-lehy

sun

ciel clair

syehl klehr

clear sky

couvert

koo-vehr

cloudy

neige

nehzh

snow

peu nuageux

puh new-ah-zhuh

slightly cloudy

pluies

plwee

rain

verglas

vehr-glah

sleet

variable

vah-ree-yahbl

changeable

bruines

brween

drizzle

orages	oh-rahzh	storms
très nuageux	treh new-ah-zhuh	very cloudy
averses	ah-vehrs	showers (heavy rain)
brumeux	brew-muh	hazy, foggy
vent	svaN	winds
faibles	fehbl	weak
modérés	moh-day-ray	moderate
fort	fohr	strong

The Forecast

tempête

You're undecided about what to do today. So, you open the newspaper to the weather page to get a better idea of what plans would be appropriate. According to the headline, what weather is predicted for this day?

storm

You're intrigued by the French weather map you see and decide to bone up on your forecast reading abilities. Give the temperature and the weather for the following cities in France at 1 p.m.:

Lille	Strasbourg	Tours
Reims	Paris	Nice

tahN-peht

What Day Is It?



If you're anything like me, the day your vacation starts is the day your watch comes off. You get so involved in having a good time that you lose all track of time. Every day seems like Saturday or Sunday, and you frequently have to ask: "What day is it, anyway?" If you're on a sightseeing vacation, you really have to keep track of the days of the week so that you don't wind up at the attraction you were dying to see on the day that it's closed. That can happen very easily in Paris, where schedules differ from museum to museum. When you study the days of the week in Table 13.2, you'll notice that they all end in *di*, except for Sunday, which begins with *di*.

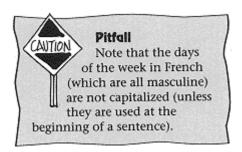
Table 13.2 Days of the Week

samedi

lundi luhN-dee Monday mardi mahr-dee Tuesday mercredi mehr-kruh-dee Wednesday jeudi zhuh-dee Thursday vendredi vahN-druh-dee Friday

dimanche dee-mahNsh Sunday

sahm-dee



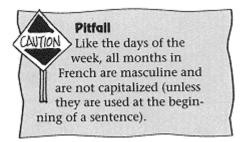
To express on when talking about a certain day, the French use the indefinite article le:

Saturday

Le lundi je vais en ville. luh luhN-dee zhuh veh zahN veel. On Monday(s) I go downtown.

On what days do you go to the movies; go to the supermarket; do laundry; go out with friends; eat out; work hard?

This Is the Best Time of the Month



It's August and you want to go to Nice. Disappointment sets in when your travel agent says, "Sorry. There's nothing available." So, you book your own trip to Paris during this same time period. When you get there, the city is empty. Where *is* everyone? In France, many stores and businesses are closed during the month of August, when everyone seems to head south to La Côte d'Azur (the Riviera) for a vacation. Table 13.3 gives you the months of the year. Thus, when you glance through all those glossy vacation brochures, you can figure out the best time to take your trip.


Table 13.3 Months of the Year

janvier	zhahN-vyay	January
février	fay-vree-yay	February
mars	mahrs	March
avril	ah-vreel	April

(table continued on next page)

(table continued from previous page)

mai	meh	May
juin	zhwaN	June
juillet	zhwee-eh	July
août	oo(t)	August
septembre	sehp-tahNbr	September
octobre	ohk-tohbr	October
novembre	noh-vahNbr	November
décembre	day-sahNbr	December



To make clear that something is expected to happen *in* a certain month, use the preposition *en*. For example:

Je vais en France en avril.

zhuh veh zahN frahNs ahN nah-vreel

I am going to France in April.

Practice this usage with everyday information. In which month does your birthday fall? When do you usually take a vacation? During which month do you watch the most TV or play your favorite sport?

The Four Seasons

Some seasons are better for traveling in certain countries than in others. Make sure to plan a trip when the weather will be great so you don't have to worry about hurricanes, storms, or other adverse conditions. Maybe you're not a traveler, but enjoy doing cross-word puzzles where clues often call for "season (fr.)." Perhaps you'd like to know what sports and activities are performed in each season. Whatever your reason, Table 13.4 gives you the names of the seasons:

Table 13.4 The Seasons

l'hiver	lee-vehr	winter
le printemps	luh praN-tahN	spring
l'été	lay-tay	summer
l'automne	lo-tohn	autumn, fall

To express *in* with the seasons, the French use the preposition *en* for all the seasons, except the spring, when *au* is used:

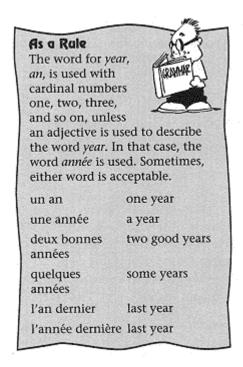
Je vais en France en hiver (en été, en automne, au printemps).

zhuh veh zahN frahNs ahN nee-vehr (ahN nay-tay, ahN o-tohn, o praN-tahN)

I'm going to France in the winter (summer, fall, spring).

In which season do you go to the beach; watch a football game; go on outdoor picnics; watch the leaves turn colors?

You Have a Date for What Date?



Do you also lose track of the date while you're away from home or work? The date is something people tend to forget on a fairly regular basis, especially when they're on vacation. (I finally broke down and bought a minicomputer so that I can always have a calendar on hand.) A few words you will need to know when making plans are:

un jour	uhN zhoor	a day
une semaine	ewn suh-mehn	a week
un mois	uhN mwah	a month
un an	uhN nahN	a year
une année	ewn ah-nay	a year

You've decided to take the plunge and get a new French coif. Perhaps you're on a business trip and have to arrange for an important meeting. Or maybe you've decided to make unexpected travel plans. Whatever the reason, you'll have to know how to express the date for your appointment.

• Dates in French are expressed as follows:

(le) day of week + (le) (cardinal) number + month + year lundi onze juillet 1996 lundi le onze juillet 1996 le lundi onze juillet 1996 • The first day of each month is expressed by *premier*. Cardinal numbers are used for all other days:

January 1st

le premier janvier

le deux janvier January 2nd

• Just as in English, years are usually expressed in hundreds. When the word for *thousand* is written in dates only, *mil* is often used instead of *mille*:

1996 dix-neuf cent quatre-vingt seize

mil neuf cent quatre-vingt seize

• In order to get information about the date, you need to ask the following questions:

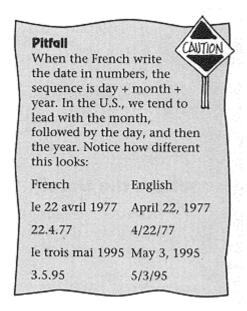
Quelle est la date d'aujourd' hui?

Quel jour est-ce aujourd'hui?

kehl eh lah daht doh-zhoor-dwee? kehl zhoor ehs oh-zhoor-dwee?

What is today's date? What day is today?

OR



Quel jour sommes-nous aujourd'hui?

kehl zhoor sohm noo oh-zhoor-dwee?

What day is today?

The answer to your questions would be one of the following:

C'est aujourd'hui + (day) date

Aujourd'hui nous sommes + (day)

date

sehh toh-zhoor-dwee

oh-zhoor-dwee

noo sohm

Today is

Today is

Heaven help those of us who forget important dates. It's not done intentionally, but it often creates problems. Practice what you've learned by giving the day and dates for these important events of the year:

your birthday, the birthday of a friend, Thanksgiving, New Year's, Mother's Day, Valentine's Day, Father's Day, Memorial Day

When you have to make plans and schedule your time wisely, you'll need certain time-related words and expressions. Keep the expressions in Table 13.5 in mind when time is of the essence.

Table 13.5 Time Expressions

dans	dahN	in
il y a	eel yah	ago
par	pahr	per
pendant	pahN-dahN	during
prochain(e)	proh-shahN (proh-shehn)	next
dernier (dernière)	dehr-nyah (dehr-nyehr)	last
passé(e)	pah-say	last
la veille	la vehy	eve
avant-hier	ah-vahN yehr	day before yesterday
hier	yehr	yesterday
aujourd'hui	oh-zhoor-dwee	today
demain	duh-maN	tomorrow
après-demain	ah-preh duh-maN	day after tomorrow
le lendemain	luh lahN-duh-maN	next day
dès	deh	from
d'aujourd'hui en huit	doh-zhoor-dwee ahN weet	a week from today
de demain en quinze	duh duh-maN ahN kaNz	two weeks from tomorrow

What's the Date?

Yesterday? Tomorrow? Two weeks from today? What if you don't have a calendar on you and you need the exact date? Practice your understanding of the phrases above. If today were *le sept août*, give the date for the following:

avant-hier	de demain en huit	d'aujourd'hui en quinze
demain	la veille	il y a sept jours

What Do You Make of This?

A French friend has phoned and says to you, "Il fait si beau aujourd'hui. On fait du golf?" We've already seen that, in speaking about the weather, we can use the irregular verb *faire*, in an impersonal way: *il fait* + the weather condition. The verb *faire*, shown in Table 13.6, means *to make* or *to do*, and is often used to speak about household chores. *Faire* can

also be used to speak about playing a sport, even though it translates poorly into English. So, will you be playing golf with your friend today?

Table 13.6 The Verb faire (to make, to do)

je fais	zhuh feh	I make, do
tu fais	tew feh	you make, do
il, elle, on fait	eel (ehl, ohN) feh	he (she, one) makes, does
nous faisons	noo fuh-zohN	we make, do
vous faites	voo feht	you make, do
ils, elles font	eel (ehl) fohN	they make, do

Expressions with faire

Let's say you don't want to talk about sports or the weather. How else can you use the verb *faire* to your best advantage? There are many useful idioms with the verb *faire*. If your host asked you, "*Voudriez-vous faire une partie de tennis*?" would you think he was inviting you to a tennis party? Common sense and a knowledge of cognates would trick you into thinking so. In reality, he'd only be inviting you to play in a match. Similarly, if he told you, "*Je l'ai fait exprès*" would you think he did something in a rush? Again, your knowledge of English would make you think so. Actually, whatever he did, he did it on purpose. You can see why it is very important to study the idiomatic expressions with *faire* in Table 13.7.

Table 13.7 More Idioms with faire

faire attention à	fehr ah-tahN-syohN ah	to pay attention to
faire des achats (emplettes)	fehr day zah-shah (ahN-pleht)	to go shopping
faire des courses	fehr day koors	to do errands (shop)
faire exprès	fehr ehks-preh	to do on purpose
faire la connaissance de	fehn lah koh-neh-sahNs duh	to meet, become acquainted with
faire la queue	fehr lah kuh	to stand on line
faire une partie de	fehr ewn pahr-tee duh	to play a game of
faire une promenade	fehr ewn prohm-nahd	to take a walk
faire un voyage	fehr uhN vwah-yahzh	to take a trip
faire venir	fehr vuh-neer	to send for

Make sure to conjugate the verb when you use it in context:

Je fais les courses le lundi.

Ils font un voyage en France. They are taking a trip to France.

Faites venir le médecin. Send for the doctor.

Using faire

Because the verb *faire* has so many different uses, it's quite important to practice it thoroughly. After you feel confident with the conjugation of *faire* and have learned its various idioms, complete the following sentences:

1. (to take a trip) Ils	
2. (to wait on line) Vous	
3. (to send for) Tu	_le docteur.
4. (to take a walk) Nous	
5. (to meet) Elle	M. Renaud.
6. (to go shopping) Je	·
7. (to pay attention) On	au directeur.
8. (to play a game of) Elles_	golf.

The Least You Need to Know

- Use "il fait" to express weather conditions and the temperature.
- To express the date, use the day of the week + the number of the day + the month + the year.
- The irregular verb *faire* is used to discuss sports and household chores and in some very useful idiomatic expressions.

Chapter 14 Let's Sightsee



In This Chapter

- > Sightseeing delights
- > Animals are everywhere
- ➤ How to make suggestions and plans
- How to give your opinion
- > Other countries
- ➤ How to use the pronoun y

The weather in today's paper is calling for a mild and sunshiny day. It's perfect weather to have a café au lait at a sidewalk café, visit Notre Dame, and finally take a stroll down the Champs-Elysées. You've checked your guidebook to see what's open and at what times. Now it's time to take out your metro or bus map and plan your day so that you can leisurely enjoy the sights you long to see.

In this chapter you will be given a choice of things to do and interesting places to visit. You will become proficient in making suggestions and giving your opinions about things. And if you should decide to travel far and wide, you will be able to get there—in French.

Where Do You Want to Go?

There's so much to do and so much to see in all of the French-speaking countries. Are you in the mood for sightseeing or relaxing? Do you want to pack your day with activity or do you prefer to proceed at a leisurely pace? The brochures you've picked up at your hotel or at the tourist office offer many suggestions. Table 14.1 gives you the words and phrases you need to talk about your choices.

Table 14.1 Where to Go and What to Do

Le Lieu (luh lyuh)/the Place	L'Activité (lahk-tee-vee-tay)/the Activity
l'aquarium (lah-kwah-ryuhm)/the aquarium	voir les poissons/see the fish
l'église (lay gleez)/the church	voir l'architecture /see the architecture
la boÎte de nuit (<i>lah bwaht duh nwee</i>), le cabaret (<i>luh kah-bah-reh</i>)/the nightclub	voir un spectacle/see a show
la cathédrale (lah kah-tay-drahl)/the cathedral	voir les vitraux /see the stained glass windows
la foire (lah fwahr)/the fair	regarder les expositions/look at the exhibits
la fontaine (lah fohn-tehn)/the fountain	regarder les jets d'eau/look at the spray of water
la place (lah plahs)/the public square	voir la statue/see the statue
le carnaval (luh kahr-nah-vahl)/the carnival	regarder le défilé, les chars/look at the parade, floats
le château (<i>luh shah-to</i>)/the castle	voir les salles/see the room
le cirque (luh seerk)/the circus	voir les spectacles/see the shows
le jardin (luh zhahr-daN)/the garden	voir les fleurs/see the flowers
le jardin zoologique, le zoo (<i>luh zhahr-daN zoh-oh-loh-geek</i> , <i>luh zo</i>)/the zoo	voir les animaux/see the animals
le marché aux puces (<i>luh mahr-shay o pews</i>)/the flea market	regarder la marchandise /look at the merchandise
le musée (<i>luh mew-say</i>)/the museum	voir les tableaux, les scupltures/see the paintings, sculptures
le parc d'attractions (<i>luh pahrk dah-trahk-syohN</i>)/amusement park	monter sur les manèges/go on the rides
le quai (luh kay)/the quay	faire une croisière/take a cruise

Caltaral Tidbits

Euro-Disney's theme park is just 20 miles east of Paris (45 minutes by train), at Marne-La-Vallée. The 29 attractions in 5 different "lands" (Main St. USA, Fantasyland, Discoveryland, Frontierland, and Adventureland), six hotels, artificial lakes and entertainment grounds cover an area one-fifth the size of Paris. The Disney company claims that the food in Euro-Disney is the best in all of its theme parks. It would be surprising if it weren't! Before the grand opening, there was quite a debate about serving wine in the park. The French were adamant about maintaining their tradition while the Americans wanted to uphold their sense of family values. It took some persuading, but the French finally prevailed. Today, beer and wine can be enjoyed, but not abused, at Euro-Disney.

What Do You Want to See?

So will it be the exquisite painting and sculptures of a particular museum, the stained glass windows of a cathedral, the luxurious rooms of a château, or perhaps a famous monument? To express what you would like to see or are going to see, you will need the irregular verb *voir* (to see) that is presented in Table 14.2. *Voir* is similar to a shoe verb in that the *nous* and *vous* forms change. These forms do not, however, look like the infinitive. In this case, the forms inside the shoe do! Consider *voir* a reverse shoe verb.

Table 14.2 The Verb voir (to see)

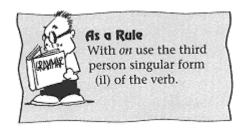
je vois	zhuh vwah	I see
tu vois	tew vwah	you see
il, elle, on voit	eel, (ehl, ohN) vwah	he, she, one sees
nous voyons	noo vwah-yohN	we see
vous voyez	voo vwah-yay	you see
ils, elles voient	eel (ehl) vwah	they see

I See...

You've visited the Tuileries Gardens and walked along the banks of the Seine. You're having a wonderful time taking in all the sights. You're so captivated by everything around you that you feel you must express what you see: a parade, a fountain, animals, stained glass windows, a garden, flowers.

Making Suggestions in More Ways Than One

You've always had your heart set on seeing the Folies Bergères. The glamorous ads, posters, and pictures you've seen have enticed you and piqued your curiousity. You don't know, however, how the others in your group feel about accompanying you. Live it up! Make the suggestion. There are two options in French that you'll find quite simple.




You may use the pronoun on + the conjugated form of the verb that explains what it is you want to do:

Ohn va aux Folies Bergères?

On fait une croisière?

ohN vah o foh-lee behr-zhehr ohN feh tewn krwah-zyehr

How about going to the Folies Bergères? How about going on a cruise?



Another way to propose an activity is to use the command form that has **nous** as its understood subject:

Allons aux Folies Bergères! Faisons une croisière!

 $ah\hbox{-loh}N\hbox{-}zo\hbox{-}foh\hbox{-lee behr--}zhehr \qquad fuh\hbox{-}zohN\hbox{-}zewn\hbox{-}krwah\hbox{-}zyehr$

Let's go to the Folies Bergères! Let's go on a cruise!

Making Suggestions

It's a gorgeous day and you're eager to go out and have a great time. Suggest five things that we can do together and express each suggestion in two different ways.

Other Phrases You Might Find Useful

If you're feeling rather confident with the language at this point, you might want to take a more sophisticated approach. There are a number of phrases you can use, all of which are followed by the infinitive of the verb (The familiar forms [tu] are in parenthesis.):

Ça vous (te) dit de...sah voo (tuh) dee duhDo you want to...Ça vous (t')intéresse de...sah voozaN(taN)-tay-rehs duhAre you interested in...Ça vous (te) plairait de...sah voo (tuh) pleh-reh duh...Would it please you to...

Do you want to...

voo voo-lay (tew vuh)

Vous voulez (Tu veux...)

Ça vous (te) dit de (d')

Ça vous (t') intéresse de (d') aller au cinéma?

Ça vous (te) plairait de (d') faire une croisière?

Vous voulez (Tu veux)

Any of the phrases listed above can be made negative by using *ne...pas*:

Ça ne te dit pas de (d')

(Don't you want to...?)

Ça *ne* t'intéresse *pas* de (d') aller au cinéma?


(Aren't you interested in...) (going to the movies?)

Ça *ne* te plairait *pas* de (d') faire une croisière?

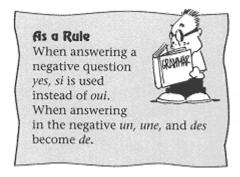
(Wouldn't it please you to...) (go on a cruise?)

Tu ne veux pas

(Don't you want to...?)



Only petulant teenagers give abrupt yes or no answers to questions. Most of the rest of us say "yes, but..." or "no, because...." If you'd like to elaborate on your answer, here's what you'll have to do: change the pronoun *vous* or *te* (t') from the question to *me* (m') in your answer.



Oui (Si), ça me dit de (d')

Oui (Si), ça m'intéresse de (d') aller au cinéma.

Oui (Si), ça me plairait de (d') faire une croisière.

Oui (Si), je veux

Non, ça ne me dit pas de (d')

Non, ça ne m'intéresse pas de (d') aller au cinéma.

Non ça ne me plairait pas de (d') faire **de** croisière.

Non, je ne veux pas

What Do You Think?

How do you feel about a suggestion that was made to you? Does the activity appeal to you? If so, then you would say:

J'aime la musique classique.

J'adore l'opéra. Je suis fana de ballet.

When you do something or go somewhere new, different, exotic, out of the ordinary, you're bound to have an opinion on whether you liked it or not. Was it fun? You had a good time? You were amused? Give your positive opinion by saying:

C'est (seh)... super (sew-pehr)! extra (ehks-trah)!

chouette (shoo-eht)! great formidable! great génial (zhay-nyahl)! fantastic

(fohr-mee-dahbl)

superbe (sew-pehrb)! sensationnel (sahN- magnifique (mah-nyee-feek)!

sah-syoh-nehl)!

merveilleux (*mehr-veh-yuh*)!

Perhaps you don't like the suggestion presented. Maybe the activity bores you. To express your dislikes you might say:

I hate

Je n'aime pas I don't like

Je déteste zhuh day-tehst

Je ne suis pas fana de zhuh nuh swee pah fah-nah duh I'm not a fan of

Je n'aime pas la musique classique.

Je déteste l'opéra.

Je ne suis pas fana de ballet.

Just to be a good sport, you tried it anyway. It was just as you thought: not your cup of tea. To give your negative opinion about an activity you could say:

C'est...

la barbe (lah bahrb) boring

désagréable (day-zah-gray-ahbl)

affreux (ah-fruh) frightful, horrible

horrible (oh-reebl)!

dégoûtant (dav-goo-tahN) disgusting

ennuyeux (ahN-nwee-yuh)

boring

embêtant (ahN-beh-tahN)

boring

ridicule (ree-dee-kewl)

ridiculous

Beyond the Blue Horizon

Years ago, when my husband and I backpacked throughout Europe, we used our French in every single country we visited (except England, naturally). Since France borders Belgium, Luxembourg, Germany, Switzerland, Italy, and Spain, it is easily understood why French would be spoken and understood in all of those countries, and why the people in France are familiar with those languages as well. Furthermore, due to France's importance in the European Economic Community (formerly, the Common Market), French is spoken in all other European countries too. Your travels may take you to many different places where French is spoken. It would prove quite helpful to learn the French names of the countries in Tables 14.4 and 14.5, especially those countries in Europe.

In order to talk correctly about travel to, in, or from a country, city, state, or province, it is necessary to learn the gender (masculine or feminine) of the place to which you are referring.

If you look closely at the names of the feminine countries, you will notice that, except for Haïti (which is also the only country in the group that does not use a definite article: la, l'), they all end in e. This makes them very easy to identify.

Table 14.4 Feminine Countries

l'Algérie	lahl-zhay-ree	Algeria
l'Allemagne	lahl-mah-nyuh	Germany
l'Angleterre	lahN-gluh-tehr	England
l'Autriche	lo-treesh	Austria
la Belgique	lah behl-zheek	Belgium
la Chine	lah sheen	China
l'Égypte	lay-zheept	Egypt

l'Espagne Spain lehs-pah-nyuh la France France lah frahNs lah grehs la Grèce Greece HaÏti ah-ee-tee Haiti l'Italie lee-tah-lee Italy la Pologne lah poh-loh-nyuh Poland la Roumanie Rumania lah roo-mah-nee

lah rew-see

Russia

la Suisse Switzerland lah swees

la Tunisie Tunisia lah tew-nee-zee

la Russie

Table 14.5 Masculine Countries


Canada le Canada luh kah-nah-dah luh kahN-bohdzh Cambodia le Cambodge les États-Unis **United States** lay zay-tah-zew-nee Israël eez-rah-ehl Israel le Japon luh zhah-pohN Japan le Liban luh lee-bahN Lebanon le Maroc luh mah-rohk Morocco le Mexique luh mehk-seek Mexico le ZaÏre luh zah-eer Zaire

Do your travels take you far and wide? Are you fortunate enough to be able to plan a trip to another continent? The names of the seven continents in Table 14.6 are also feminine.

Table 14.6 The Continents

l'Afrique	lah-freek	Africa
l'Amérique du Nord	lah-may-reek dew nohr	North America
l'Amérique du Sud	lah-may-reek dew sewd	South America
l'Antarctique	lahn-tahrk-teek	Antarctica
l'Asie	lah-zee	Asia
l'Australie	loh-strah-lee	Australia
l'Europe	lew-rohp	Europe

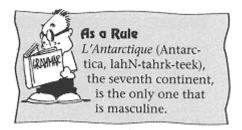
Going to Stay?



On your next trip to Europe, will you be going to Italy? Will you be staying with your relatives in Spain or in Portugal? To express that you are going *to* or staying *in* another country use the preposition *en* to express *to*, and also to express *in* before the names of feminine countries, continents, provinces, islands, and states and before masculine countries starting with a vowel:

I am going to Italy.
Je vais en Italie.
zhuh veh zahN nee-tah-lee

I'm staying in Spain. Je reste en Espagne. zhuh rehst ahN nehs-pah-nyuh I am going to travel to (in) Israel. Je vais voyager en Israël. zhuh veh vwah-yah-zhay ahN neez-rah-ehl



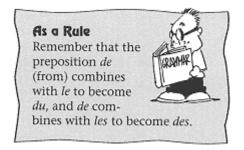
The preposition *au* (*aux* for plurals) is used to express *to*, *in* before the names of some masculine countries, islands, provinces, and states that start with a consonant:

I am going to Japan. Je vais au Japon. zhuh veh zo zhah-pohN I am staying in the United States. Je reste aux États-Unis. zhuh rehst o zay-tah-zew-nee

Use *dans le* to express *to, in* before geographical names that are modified by an adjective:

Je vais dans le Dakota du Nord. J'habite dans l'État de New Jersey.

Coming



Every traveler has an accent, albeit sometimes almost imperceptible, that alerts native speakers to the fact that he (or she) is from another region or country. My French nasal sounds give me away as a New Yorker. My consultant Roger's "th" that comes out "z," is typically French. And the fact that my friend Carlos drops his final "s" is a dead give-away that he's a native Hispanic. If your accent reveals your identity and you want to say that you are from (or that you are coming from) a country, use the preposition *de* to express *from* before the names of feminine countries, continents, provinces, islands, and states and before masculine countries starting with a vowel:

I am from France. Je suis de France. zhuh swee duh frahNs I am from Israel. Je suis d'Israël. zhuh swee deez-rah-ehl

The preposition de + the definite article (le, l', les) is used to express from before masculine countries and geographical names that are modified by an adjective:

I am from Canada. Je suis du Canada. zhuh swee dew kah-nah-dah

I am from beautiful France. Je suis de la belle France. zhuh swee duh lah behl frahns I am from the United States. Je suis des États-Unis. zhuh swee day-zay-tah-zew-nee

I am from North America. Je suis de l'Amérique du Nord. zhuh swee duh lah-may-reek dew nohr

Where Are You Going?

Start your sentence with *Je vais* (I'm going) and tell what country you are going to if you plan to see: a bullfight, the Great Wall, Mexican jumping beans, the Moscow circus, the leaning Tower of Pisa, Big Ben, the pyramids, the Eiffel Tower, home.

Y Gads!

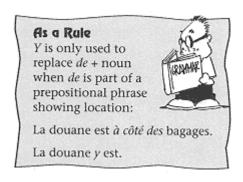


Table 14.7 Prepositions of Location

chez	shay	at the house (business) of
contre	kohNtr	against
dans	dahN	in
derrière	deh-ryehr	behind
devant	duh-vahN	in front of
en	ahN	in
entre	ahNtr	between
sous	soo	under
sur	sewr	on
vers	vehr	toward

You received a letter today from your French friend. I, of course, would never open your mail, but I sure am curious about that letter. Is it on your desk? Are you going to answer it

immediately? Are you going to go to France to visit your friend? Are you going to stay at your friend's house? Will your family say, "Go there and have a good time"? All of these questions can be answered in French by using the pronoun *y*.



Y means there when the place has already been mentioned, and can also mean it, them, in it/them, to it/them, or on it/them

Il va à Paris.

He goes there. Il ν va.

eel ee vah

Mon billet est dans ma poche. Je réponds à la lettre.

My ticket is in it (there).

Mon billet *y* est. mohN bee-veh ee eh

I answer it. J'y réponds. *zhee ray-pohN*

Sometimes *y* is used in French and is not translated into English:

La valise est sur la table?

Oui, elle *y* est.

Is the valise on the table?

Yes, it is.

Y is placed before the verb to which its meaning is tied. When there are two verbs, y is placed before the infinitive:

J'y vais.

Je n'y vais pas. Je désire *y* aller.

N'v va pas.

I am going there.

I'm not going there. I want to go there.

Don't go there.

In an affirmative command y changes position and is placed immediately after the verb and is joined to it by a hyphen:

Vas-y! (vah zee) Allez-y! (ah-lay zee) Go (there)! (Familiar) Go (there)! (Polite)

Using v

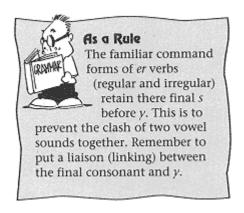
Word has gotten out that you'll be going to Europe this summer. Your nosy next door neighbor has heard the rumor and can't wait to pump you for information. Use y to efficiently answer her questions and make a rapid getaway:

1. Vous allez en France?

- 2. Vous restez à Paris?
- **3.** Vous passez vos vacances chez votre famille?
- **4.** Vous allez descendre en ville?

- **5.** Vous allez dîner dans des restaurants élégants?
- **6.** Vous allez penser à votre travail?

Make a Suggestion



Let's say you are planning a trip with a group of friends. Your friends are spirited and lively—and none are shy about expressing an opinion about where the group should go. It's your turn to react to the various suggestions:

Example: aller en Italie

Allons-y!

N'y allons pas!

voyager en Grèce

aller à l'aquarium

rester dans un hôtel chic

passer la journée au carnaval

assister à une exposition d'art moderne

The Least You Need to Know

- To suggest an activity use on + the conjugated verb or the *nous* form conjugated without *nous*.
- Simple phrases can express your likes (C'est super!) and dislikes (C'est la barbe!).
- Countries that end in *e* are usually feminine. The rest are masculine.
- The pronoun y can be substituted for a preposition + a location. Y means there.

Chapter 15 I Wanna Shop Till I Drop



In This Chapter

- > Stores and what they sell
- Clothing, colors, sizes, materials, and designs
- ➤ All about mettre (to put [on])
- > Getting what you like
- ➤ This, that, these, and those (a.k.a. demonstrative adjectives)

You've visited just about everything on your "Must See" list, compiled with the help of your friends. For the time being you've had your fill of sightseeing. Now you would like to pick up some souvenirs of your trip, or those gifts you promised family and friends at home.

Are you particular about what you buy? Is it important to you to pick out the "perfect" gift or memento? Do you spend time agonizing over the right color, size, material, design? Or is shopping a chore and you choose almost anything you feel will be appropriate? This chapter will help you make the decisions that are best for you. Read and study all the information before you "shop till you drop."

Now That's My Kinda Store!

Today has been designated as a shopping day. Do you prefer to browse in a small boutique or are you attracted by a large, elegant mall (*un centre commercial*—uhN sahNtr koh-mehr-syahl) such as le Forum des Halles in Paris or the underground Place Bonaventure in Montreal. Table 15.1 will point you in the direction of stores that might interest you and the merchandise you can purchase in them.

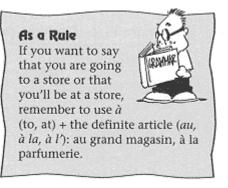
Table 15.1 Stores (Les magasins—lay mah-gah-zaN)

la parfumerie, perfume store lah par-fuhNdu parfum, perfume ree la librairie, book store lah lee-breh-ree des livres, books le magasin de fleuriste, florist luh mah-gahdes fleurs, flowers saN duh fluh-reest la boutique, boutique *lah boo-teek* des vêtements, clothing le grand magasin, department store luh presque tout, almost everything grahN mah-gah-zaN le bureau de tabac, tobacconist luh bew-ro du tabac, tobacco, des cigarettes (f.), cigarettes, duh tah-bah des pipes (f.), pipes, des cigares (f.), cigars, des allumettes (f.), matches, des briquets (m.), lighters le kiosk à journaux, newsstand luh kee-ohsk des journaux (m.), newspapers, des revues (f.), ah zhoor-noh des magazines (m.), magazines le magasin de disques, record store luh des disques (m.), records, des cassettes (f.), mah-gah-zaN duh deesk cassettes, des C.D. (m.), compact disks la bijouterie, jewelry store lah bee-zhoodes bijoux (m.), jewels, des bagues (f.), rings, des bracelets (m.), bracelets, des montres (f.), tree watches, des boucles (f.) d'oreille, earrings, des colliers (m.), necklaces la maroquinerie, leather goods store lah des portefeuilles (m.), wallets, des sacs (m.), mah-roh-kaN-ree pocket books, des valises (f.), suitcases, des serviettes (f.), briefcases le magasin de souvenirs, souvenir shop luh des tee-shirt (m.), T-shirts, des posters (m.), mah-gah-zaN duh soo-vuh-neer posters, des monuments en miniature (m.), miniature monuments, des tableaux (m.), paintings

Caltaral Tidbits

Do you want to bring home something that is inexpensive (what could be cheaper than a \$20 T-shirt!), elegant, typically French, and appropriate to both genders? For as little as \$10 you can purchase an original watercolor painted by an artist in Montmartre, along the banks of the Seine, or in front of a wide variety of tourist attractions.

Know Your Jewels



Some people feel, and rightfully so, that they can get a very good bargain when they purchase jewelry in a foreign country because they can avoid certain taxes and duties. Here's the living proof of that. In honor of our wedding anniversary my husband purchased a beautiful watch for me during a trip to Saint Martin (French side, of course). The exact watch, a well-known brand name, was double the price in a popular stateside store, reputed far and wide to give the best deals on jewelry. He really got an incredible deal. If you know your prices and are a good shopper, or if you're simply in the mood to buy some jewelry, you can use Table 15.2 to get exactly what you want.

Table 15.2 Jewels (les bijoux—lay bee-zhoo)

amethyst	une améthyste	ewn ah-may-teest
aquamarine	une aige-marine	ewn ehg mah-reen
diamond	un diamant	uhN dee-ah-mahN
emerald	une émeraude	ewn aym-rod
ivory	un ivoire	uhN nee-vwahr
jade	un jade	uhN zhahd
onyx	un onyx	uhN noh-neeks
pearls	des perles (f.)	day pehrl
ruby	un rubis	uhN rew-bee
sapphire	un saphir	uhN sah-feer
topaz	une topaze	ewn toh-pahz
turquoise	une turquoise	ewn tewr-kwahz

If you are buying jewelry you might want to ask:

ehs ahN nohr Is it gold?

Est-ce en argent? *ehs ahN nahr-zhahN* Is it silver?

Clothing

It's simply impossible to take a trip to France, the fashion capital of the world, and not come home with at least one article of clothing. You want to have one French label so that you can brag that you are *dans le vent (dahN luh vahN)*, in fashion. Table 15.3 will help you in your quest for something *au courant*.

Table 15.3 Clothing (les vêtements—lay veht-mahN)

For One and All

bathing suit le maillot luh mah-yo

bikini le bikini *luh bee-kee-nee*

string bikini la ficelle lah fee-sehl

belt la ceinture lah saN-tewr

bikini briefs le slip *luh sleep*

boots les bottes (f.) lay boht

gloves les gants (m.) lay gahN

handkerchief le mouchoir luh moo-shwahr

hat le chapeau *luh shah-po*

jacket la veste lah vehst

outer jacket le blouson *luh bloo-zohN*

jeans le jean *luh zheen*

jogging suit le survêt, le jogging luh sewr-veh, luh zhoh-geeng

overcoat le manteau *luh mahN-to*

pants le pantalon *luh pahN-tah-lohN*

pullover le pull *luh pewl*

pajamas le pyjama luh pee-zhah-mah

raincoat l'imperméable (m.) laN-pehr-may-ahbl

robe la robe de chambre lah rohb duh shahNbr

sandals (f.) les sandales lay sahN-dahl

(table continued on next page)

(table continued from previous page)

For One and All

scarf l'écharpe (f.), le foulard lay-shahrp, luh foo-lahr shirt (man-tailored) la chemise lah shuh-meez les chaussures (f.), les shoes lay sho-sewr, lay sool-lyay souliers (m.) luh shohrt shorts le short sneakers les tennis lay tuh-nees socks les chaussettes (f.) lay sho-seht T-shirt le tee-shirt luh tee-shehrt umbrella le parapluie luh pah-rah-plwee underwear les sous-vêtements(m.) lay soo-veht-mahN le gilet luh zhee-leh vest

You want to make sure that you get your right size. Tell the salesperson:

Je porte du zhuh pohrt dew I wear	petit	moyen	grand
	puh-tee	mwah-yaN	grahN
	small	medium	large
Ma taille est Ma tahy eh My size is	petite puh-teet small	moyenne <i>mwah-yehn</i> medium	grande grahNd large

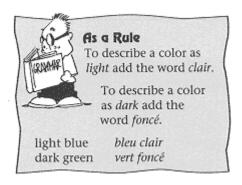
For shoes you would say:

Je chausse du... + size zhuh shohs dew I wear shoe size...

Cultural Tidbits

All products in France (except medicine, food, and books) have a T.V.A. (taxe à la valeur ajoutée), a value-added tax added on to the price of the item. This tax varies depending on the purchase. Visitors from outside the European Economic Community (E.E.C.) may receive a reimbursement of the tax if they spend above a certain amount (often 13 percent on a minimum purchase of 2,000F). Visitors from within the E.E.C. must spend more to receive the discount. So always save your sales receipts and present them at the T.V.A. desk at the airport.

Colors



My friend Vivian, an *artiste*, has taught her four-year-old daughter to describe things as chartreuse, teal, aubergine, and tangerine. I, on the other hand, see the world in primary colors. Whether you go for the *exotique* or the *ordinaire*, Table 15.4 will help you with the basic colors that will get you by.

Table 15.4 Colors (les couleurs—lay koo-luhr)

beige	beige	behzh	gray	gris(e)	gree(z)
black	noir(e)	nwahr	green	vert(e)	vehr(t)
blue	bleu(e)	bluh	orange	orange	oh-rahNzh
brown	brun(e)	bruhN (brewn)	pink	rose	roz
purple	mauve	mov	white	blanc(he)	blahN(sh)
red	rouge	roozh	yellow	jaune	zhon

Materials

While travelling, you might be tempted to make a clothing purchase. Do you find linen sexy? Do you love the feel of silk? Do you crave the coolness of cotton? Is leather a turn-on? Are you into wrinkle-free? We choose or reject different fabrics for a wide variety of reasons. Table 15.5 will help you pick the material you prefer for your special purchases:

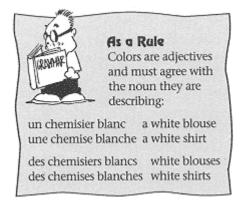


Table 15.5 Materials (Les tissus—lay tee-sew)

cashmere	en cachemire	ahN kahsh-meer
corduroy	en velours côtelée	ahN vuh-loor koht-lay
cotton	en coton	ahN koh-tohN
denim	en jean	ahN zheen
flannel	en flanelle	ahN flah-nehl
gabardine	en gabardine	ahN gah-bahr-deen
knit	en tricot	ahN tree-ko
leather	en cuir	ahN kweer
linen	en lin	ahN laN

(table continued on next page)

(table continued from previous page)

silk	en soie	ahN swah
suede	en daim	ahN daN
wool	en laine	ahN lehn

Read the Labels

Have you ever accidentally washed a "dry clean only" shirt? Or, have you ever washed a 100% cotton pair of jeans that could never be worn again? Make sure to read all labels carefully for the following information:

non-rétrécissable	nohN-ray-tray-see-sahbl	non-shrinkable
lavable	lah-vahbl	washable
en tissu infroissable	ahN tee-sew aN-frwah-sahbl	wrinkle-resistant


You're Putting Me On

Now that your wardrobe is full, you will have to decide what to put on. The verb *mettre* in Table 15.7 will help you express this concept. Because it is an irregular verb, you should probably commit its forms to memory.

Table 15.7 The Verb mettre (to put [on])

je mets	zhuh meh	I put (on)
tu mets	tew meh	you put (on)
il, elle, on met	eel (ehl, ohN) meh	he, she, one puts (on)
nous mettons	noo meh-tohN	we put (on)
vous mettez	voo meh-tay	you put (on)
ils, elles mettent	eel (ehl) meht	they put (on)

What Do You Put On?

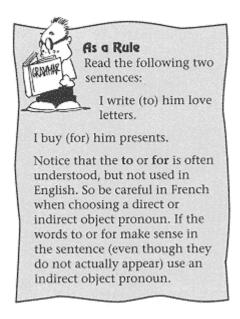


Does your life style demand an extensive wardrobe or are you strictly a jeans and T-shirt kind of person? Imagine that you've found yourself in the following situations. Describe in detail (including jewelry) what you put on to go to: work, the beach, a formal dinner party, your friend's house, skiing.

What's the Object?

I have an absolutely fabulous red dress. Imagine that I was telling you about it and said: "I put on my red dress to go to parties. I love my red dress. I wear my red dress very often." How tedious and boring! It sounds much better to say: "I put my red dress on to go to parties. I love it and I wear it often."

What did I do to improve my conversation? I stopped repeating **my red dress** (a direct object noun) and replaced it with it (a direct object pronoun). Just what exactly are direct objects? Let's take a closer look:



Direct objects (which can be nouns or pronouns) answer the question **whom** or **what** the subject is acting upon and may refer to people, places, things, or ideas:

I see him.

I see the boy.

I like the dress.

He pays **John and me.** He pays **us.**

Indirect object nouns can be replaced by indirect object pronouns. Take the story of my friend Georgette who is crazy about her new boyfriend, Paul. This is what she told me: "I write to Paul. Then I read my love letters to Paul. I buy presents for Paul. I make cakes for Paul. I cook dinners for Paul." To get to the point more efficiently, all she had to say was: I write to Paul and then I read him (to him) my love letters. I buy him (for him) presents. I make him (for him) cakes and I cook him (for him) dinners."

How do indirect objects differ from direct objects? We'll need a closer look:

Indirect objects answer the question to whom the subject is doing something or for whom the subject is acting. Indirect objects only refer to people.

I speak to them.

I speak to the boys.

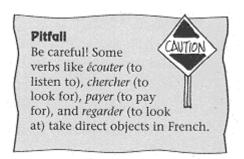
I buy a gift **for Mary.** I buy a gift **for her.** (I buy her a gift.)

He gives **(to)** me a tie every Christmas.

We use direct and indirect pronouns automatically in English all the time to prevent the constant, monotonous repetition of a word and to allow our conversation to flow naturally. Direct and indirect object nouns in French may be replaced by the pronouns in Table 15.8.

Table 15.8 Object Pronouns

Direct Object Pronouns		Indirect Object Pronouns			
me (m')	muh	me	me (m')	muh	me
te (t')	tuh	you (familiar)	te (t')	tuh	(to) you (familiar)
le (l')	luh	he, it	lui	lwee	(to) him
la (l')	lah	her, it	lui	lwee	(to) her
nous	noo	us	nous	noo	(to) us
vous	voo	you (polite)	vous	voo	(to) you
les	lay	them	leur	luhr	(to) them



The clue to the correct usage of an indirect object is the French preposition \dot{a} (au, \dot{a} la, \dot{a} l', aux) followed by the name of or reference to a person. Some verbs like *répondre* (\dot{a}), *téléphoner* (\dot{a}), and *ressembler* (\dot{a}) are always followed by \dot{a} + person and will, therefore, always take an indirect object pronoun.

As you can see, you should have little problem using the direct or indirect object pronouns for me (to me), you, (to you), or us (to us) because these pronouns are all exactly the same. You must be careful, however, when expressing him, her, or to/for him, her, and them, or to/for them because there are now two sets of pronouns. Sometimes this does get a bit tricky. Remember to choose the pronoun that reflects the number and gender of the noun to which you are referring:

Elle met *le pantalon noir*.

Il met *la chemise blanche*.

Je mets *mes gants bruns*.

Elle *le* met.

Il *la* met.

Je *les* mets.

Il téléphone à Marie. Il lui téléphone. Il téléphone à Marie et à Luc. Il leur téléphone.

Position of Object Pronouns

Although we can automatically place object pronouns in their proper place in English, correct placement in French does not follow English rules and requires some practice. Let's take a closer look.

Object pronouns are placed before the verb to which their meaning is tied (usually the conjugated verb). When there are two verbs, object pronouns are placed before the infinitive:

Je *lui* parle.

Je *la* mets.

Je ne *lui* parle pas.

Je ne vais pas *lui* parler.

Je vais *la* mettre. Ne *lui* parle pas!

Ne *la* mets pas!

In an affirmative command, object pronouns change position and are placed immediately after the verb and are joined to it by a hyphen. *Me* becomes *moi* when it follows the verb:

Mets-*la!* Parle-*lui!* Parlez-*lui!*

Mettez-la! Donnez-moi la robe!

Using Direct Object Pronouns

Imagine that you are on a shopping spree in the Samaritaine department store in Paris and your arms are loaded with all your "finds." Your friend joins you and questions your choices. Answer all his or her questions efficiently by using a direct object pronoun:

1. Aimez-vous le pantalon bleu? **4.** Regardez-vous les chaussures brunes?

2. Prenez-vous les gants noirs?

5. Achetez-vous la chemise blanche?

3. Choisissez-vous la cravate rouge?

6. Adorez-vous le blouson beige?

Using Indirect Object Pronouns

Your friend doesn't know what to buy her friends and family members as gifts. Offer suggestions, following the examples:

Example: Paul/une radio

Offre-lui une radio

ses frères/une chemise

Offre-leur une chemise.

1. Robert/une montre 4. ses soeurs/des robes

2. ses parents/un tableau5. son amie/un bracelet

3. Luc et Michel/des cravates 6. sa grand-mère/un pull

Asking for What You Want

Sometimes you just want to browse and resent having a salesperson hover over you waiting to make a sale. At other times, you have specific wants and needs and require assistance. Here are some phrases to help you deal with most common situations

Upon entering a store an employee might ask you:

Est-ce que je peux vous aider? *ehs-kuh zhuh puh voo zeh-day* May I help you?

Puis-je vous aider? pweezh voo zeh-day

Vous désirez? *voo day-zee-ray*

If you are just browsing, you would answer:

Non, merci, je regarde (tout simplement). *nohN mehr-see zhuh ruh-gahrd (too saN-pluh-mahN)* No, thank you, I am (just) looking.

If you want to see or buy something, you would answer:

Oui, je voudrais voir...s'il vous plaÎt. wee zhuh voo-dreh vwahr...seel voo pleh Yes, I would like to see...please.

Je cherche...

zhuh shehrsh
I'm looking for...

And of course, if you're a shopper like I am, you'd want to know:

Y a-t-il des soldes? ee ah teel day sohld? Are there any sales? Avez-vous cassé les prix? ah-vay-voo kah-say lay pree? Have you slashed your prices?

What Do You Prefer?

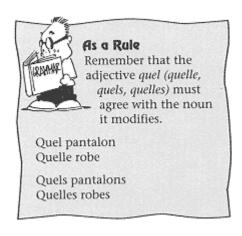
To be of proper assistance to you and to help you make the decision that's right for you the salesperson has to understand your preferences. Here are a few questions you may hear:

Quel pull est-ce que vous préférez? kehl pewl esh-kuh voo pray-fay-ray Which pullover do you prefer?

If you are deciding between two different items, the salesperson would ask which one(s) you preferred by using one of the interrogative adjectives in Table 15.9.

Table 15.9 Interrogative Adjectives

	Masculine	Feminine
Singular	lequel (luh-kehl)	laquelle (lah-kehl)
Plural	lesquels (lay-kehl)	lesquelles (lay-kehl)



These interrogative adjectives must agree with the nouns to which they refer:

Lequel de ces pulls est-ce que vous préférez? *luh-kehl duh say pewl ehs-kuh voo pray-fay-ray* Which one of these pullovers do you prefer?

Lesquelles de ces robes est-ce que vous prenez? *lay-kehl duh say rohb ehs-kuh voo pruh-nay* Which ones of these dresses are you taking?

To express your preference (to say *the ... one* or *the ... ones*), simply use the appropriate definite article plus an adjective that agrees. When speaking about the pullover you might say:

Je préfère le bleu clair. zhuh pray-fehr luh bluh klehr I prefer the light blue one. Je préfère le grand. zhuh pray-fehr luh grahN I prefer the big one.

When speaking about the dresses you might say:

Je prends les petites. zhuh prahN lay puh-teet I am taking the small ones. Je prends la rouge et la bleue. zhuh prahN lah roozh ay lah bluh I am taking the red one and the blue one.

Expressing Opinions

That shirt is you. You just love those pants. What a perfect jacket! If you are happy with an item you will want to express your pleasure by saying one of the following:

I like it

Ça me plaÎt.	za prem	1 11110 101
Ça me va.	sah muh vah	It suits (fits) me.
C'est agréable.	seh tah-gray-ahbl	It's nice.

sah muh pleh

Clast (16 gapt(a) gal, two laws and M. His alone

C'est élégant(e). seh tay-lay-gahN It's elegant.

C'est pratique. seh prah-teek It's practical.

If you are unhappy with what you see, you might use:

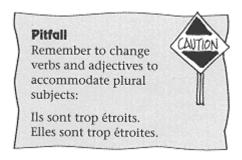
Ça ne me plaÎt pas. sah nuh muh pleh pah I don't like it.

Ça ne me va pas. sah nuh muh vah pah It doesn't suit (fit) me.

Il (elle) est abominable. *eel (ehl) eh tah-boh-mee-* It's horrible.

nahbl

Il (elle) est trop petit(e).	eel (ehl) eh tro puh-tee(t)	It's too small.
Il (elle) est trop serré(e).	eel (ehl) eh tro suh-ray	It's too tight.
Il (elle) est trop court(e).	eel (ehl) eh tro koor(t)	It's too short.
Il (elle) est trop long(ue).	eel (ehl) eh tro lohN(g)	It's too long.
Il (Elle) est trop criard(e).	eel (ehl) eh tro kree-ahr	It's too loud.
Il (Elle) est trop étroit(e).	eel (ehl) eh tro pay-trwaht	It's too narrow.



If you're not satisfied and want something else:

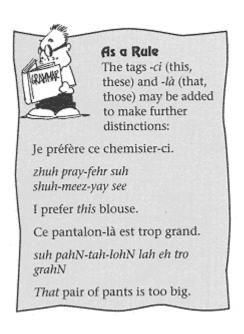
Je cherche quelque chose de plus (moins) + adjective *zhuh shehrsh kehl kuh shooz duh plew (mwaN)* I'm looking for something more (less)...

I'll Take This, That, One of These, and Some of Those

While considering a purchase, it's not uncommon to ask a friend or salesperson for an opinion of this suit, that shirt, these shoes, or those ties. A demonstrative adjective points out someone or thing being referred to and allows you to be specific by expressing this, that, these, and those as shown in Table 15.10.

Table 15.10 Demonstrative Adjectives: This, That, These, Those

used before masculine singular nouns beginning with a consonant	used before masculine singular nouns beginning with a vowel	used before all feminine singular nouns	used before all plural nouns
ce (suh)	cet (seht)	cette (seht)	ces (say)
ce sac	cet imperméable	cette écharpe	ces sacs
		cette robe	ces écharpes




- Demonstrative adjectives precede the nouns they modify and agree with them in number and gender. The special masculine form *cet* is used to prevent a clash of two vowel sounds together.
- Demonstrative adjectives are repeated before each noun:

Ce pantalon et cette chemise sont formdables.

The Least You Need to Know

- To shop successfully in a French-speaking country you must use the metric system.
- To make your conversation more fluid, use object pronouns to replace object nouns.
- If you know how to ask for what you want, you'll probably get it.
- Demonstrative adjectives (ce, cet, cette, ces) agree in number and gender with the nouns they describe.

Chapter 16 Finally, A Home-Cooked Meal



In This Chapter

- > Where to buy different foods
- > How to read a wine label
- ➤ How to express quantity
- ➤ All about irregular ir verbs
- > A special treat

In the last chapter you learned to shop for souvenirs, gifts, and some everyday odds and ends. You also picked out some fabulous French fashions and even managed, despite the metric system, to get the right size. Shopping is hard work and you've really worked up an appetite. It's a bit early for dinner. What should you do next?

Your best bet is to stop in one of the local food stores to pick up a snack to tide you over until your next meal. You can grab a sandwich (*un sandwich—uhN sahNd-weesh*) made on a long loaf of French bread (*une baguette—ewn bah-geht*), a pastry (*une pâtisserie—ewn pah-tees-ree*), or just a large chunk of cheese (*du fromage—dew froh-mahzh*). This chapter will provide you with many alternatives, and assure that you get the right quantities. In the end, there's a special treat.

Shopping Around

I loved going on a class trip to Paris in 1990 with my younger son, Michael. Like his mother, he's an incorrigible junk food addict and truly appreciates the sweet things in life. It seems that there are pastry shops on every corner in Paris and he and I enjoyed many an *éclair* together. Are you like us? Do you like to keep snacks in your hotel room, just in case you get the midnight munchies? Or have you rented a condo or an apartment and prefer to do your own cooking? In any French-speaking country you will be able to enjoy the culinary delights in the shops listed in Table 16.1.

Caltural Tidbits

Bread and rolls are generally sold in a boulangerie. You can choose from croissants, crescent rolls made from a puff-pastry dough; pains au chocolat, croissants filled with bittersweet chocolate; brioches, soft, sweet rolls made of butter, eggs, flour, and yeast; and baguettes, French loaves. Pastries, such as éclairs, charlottes russes, and napoléons, are sold in a pâtisserie.

Table 16.1 Food Shops and Provisions

l'épicerie	lay-pees-ree	grocery (vegetable) store
les légumes (m.)	lay lay-gewm	vegetables
les provisions (f.)	lay proh-vee-zyohN	provisions
la boucherie	lah boosh-ree	butcher shop
la viande	lah vyahNd	meat
la boulangerie	lah boo-lahNzh-ree	bakery
les desserts	lay duh-sehr	desserts
la charuterie	lah shahr-keww-tree	delicatessen
les viandes froides	lay vyahNd frwahd	coldcuts
la confiserie	lah kohN-feez-ree	candy store
les bonbons (m.)	lay bohN-bohN	candies
la crémerie	lah kraym-ree	dairy store
les produits (m.) laitiers	lay proh-dwee leh-tyay	dairy products
la fruiterie	la frwee-tree	fruit store

(table continued on next page)

(table continued from previous page)

les fruits (m.) lay frwee fruits

la pâtisserie lah pah-tees-ree pastry shop

la pâtisserie lah pah-tees-ree pastry

fish store la poissonnerie lah pwah-sohn-ree

le poisson luh pwah-sohN fish

le hypermarché luh ee-pehr-mahr-shay large supermarket

le magasin de vins luh mah-gah-zaN duh vaN liquor store

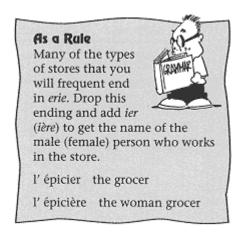
les vins (m) et les spiritueux lay vaN ay lay spee-ree-tew-uh

(m.)

wines and liquors

le supermarché luh sew-pehr-mahr-shay supermarket

Where Are You Going?



You've scouted out the shops in the area where you are staying and now you're ready to venture out on your own and do some serious shopping. When it's time to stock up and you're ready to leave, use the verb *aller* and the preposition \dot{a} + the appropriate definite article (au, \dot{a} la, \dot{a} l') to indicate the store to which you are going:

I'm going to the grocery store. Je vais à l'épicerie.

Je vais à la boulangerie.

I'm going to the bakery.

It is very common to use the preposition *chez* (to [at] the house [business] of) + *the person* to express where you are going:

- Je vais chez l'épicier (épicière).
- Je vais chez le (la) boulanger (boulangère).

Write where you would go to buy: vegetables, pastry, meat, fruits, fish, wine, candy, and milk.

Caltaral Tidbits

Many French shoppers still do most of their shopping at smaller neighborhood shops, despite the convenience of the larger *supermarchés* or *hypermarchés*. Favoring quality over convenience, many French people would rather make numerous stops—at their favorite bread shop, cheese shop, butcher, and so forth—than settle for supermarket brands.

The delectable displays of food in the windows of various food stores across France just beckon you to enter and try something new and exotic. What foods (*aliments* m.) are among your favorites: fruits? vegetables? pastries? cheeses? Are you interested in trying different meat, poultry, game, or fish? Perhaps there's a wine that has caught your fancy? Tables 16.2–16.9 will help you enjoy the culinary experience of your choice.

Table 16.2 At the Grocery Store

Vegetables	Les Légumes	
asparagus	les asperges (f.)	lay zahs-pehrzh
broccoli	le brocoli	luh broh-koh-lee
carrot	la carotte	lah kah-roht
corn	le maÏs	luh mah-ees
eggplant	l'aubergine	lo-behr-zheen
lettuce	la laitue	lah leh-tew
mushroom	le champignon	luh shahN-pee-nyohN
onion	l'oignon	loh-nyohN
pepper	le piment, le poivron	luh pee-mahN, luh pwah-vrohN
potato	la pomme de terre	lah pohm duh tehr
rice	le riz	luh ree
shallot	l'échalote (f.)	lay-shah-loht
spinach	les épinards (m.)	lay zay-pee-nahr
sweet potato	la patate douce	lah pah-taht doos
tomato	la tomate	lah toh-maht

Table 16.3 At the Fruit Store

Fruits	Les Fruits	
apple	la pomme	lah pohm
apricot	l'abricot (m.)	lah-bree-ko
banana	la banane	lah bah-nahn
blueberry	la myrtille	lah meer-tee-y
cherry	la cerise	lah suh-reez
date	la datte	lah daht
fig	la figue	lah feeg
grape	le raisin	luh reh-zahN
grapefruit	le pamplemousse	luh pahNpl-moos
lemon	le citron	luh see-trohN
melon	le melon	luh muh-lohN
orange	l'orange(f.)	loh-rahNzh
peach	la pêche	lah pehsh
pear	la poire	lah pwahr
pineapple	l'ananas (m.)	lah-nah-nah
prune	le pruneau	luh prew-no
raisin	le raisin sec	luh reh-zaN sehk
raspberry	la framboise	lah frahN-bwahz
strawberry	la fraise	lah frehz
Nuts	Les Noix	
almond	l'amande	lah-mahNd
chestnut	le marron	luh mah-rohN
hazelnut	la noisette	lah nwah-zeht
walnut	la noix	lah nwah

Table 16.4 At the Butcher or Delicatessen

Meats Les Viandes

bacon le lard, le bacon *luh lahr, luh bah-kohN*

beef le boeuf luh buhf

blood pudding le boudin *luh boo-daN*

bologna la mortadelle lah mohr-tah-dehl

brains les cervelles (f.) lay sehr-vehl

chopped meat la viande hachée lah vyahNd ah-shay

goat la chèvre lah sheh-vruh

ham le jambon *luh zhahN-bohN*

lamb l'agneau (m.) lah-nyo

liver le foie *luh fwah*

pâté le pâté luh pah-tay

pork le porc *luh pohr*

roast beef le rosbif luh rohs-beef

sausage les saucisses (f.) lay so-sees

spareribs les basses côtes (f.) lay bahs kot

sweetbreads les ris de veau lay ree dvo

tongue la langue lah lahNg

veal le veau *luh vo*

Fowl and Game La Volaille et le Gibier

chicken le poulet luh poo-leh

duck le canard *luh kah-nard*

goose l'oie (f.) lwah

pheasant le faisan luh feh-zahN

pigeon le pigeon luh pee-zhohN

quail la caille lah kahy

rabbit le lapin *luh lah-paN*

turkey la dinde lah daNd

Caltaral Tidbits

Pâté is a paste (thicker than our traditional meat loaf), usually made with goose liver, but it may also be prepared with duck, pork, or chicken. Wine is added to the ground meat mixture and then it is baked in a loaf. The pâté is then allowed to cool and is served cold, often with bread or crackers. At times, pâté is baked in a decorated pastry crust (en croûte—ahN kroot), making it even more flavorful.

Table 16.5 At the Fish Store

Fish and Seafood	Le Poisson et les Fruits de Mer	
clam	la palourde	lah pah-loord
crab	le crabe	luh krahb
crawfish	les écrivisses	lay zay-kruh-vees
flounder	le carrelet	luh kahr-leh
frogs' legs	les cuisses de grenouille (f.)	lay kwees duh gruh-nuhy
halibut	le flétan	luh flay-tahN
herring	le hareng	luh ah-rahN
lobster	le homard	luh oh-mahr
mussel	la moule	lah mool
oyster	l'huÎtre	lwee-truh
red snapper	la perche rouge	lah pehrsh roozh
salmon	le saumon	luh so-mohN
sardine	la sardine	lah sahr-deen
scallops	les coquilles	lay koh-kee
sea bass	le bar	luh bahr
shrimp	la crevette	lah kruh-veht
snail	l'escargot (m.)	lehs-kahr-go
sole	la sole	lah sohl
squid	le calmar	luh kahl-mahr
swordfish	l'espadon	lehs-pah-dohN
trout	la truite	lah trweet
tuna	le thon	luh tohN




Table 16.6 At the Dairy

Dairy Products Produits Laitiers

butter le beurre luh buhr

cheese le fromage luh froh-mahzh

cream la crème lah krehm

eggs des oeufs (m.) day zuh

yogurt le yaourt luh yah-oort

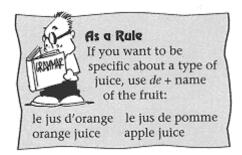


Table 16.7 At the Bakery and Pastry Shop

Breads and Desserts	Pains et Desserts	
apple turnover	le chausson aux pommes	luh sho-sohN o pohm
bread	le pain	luh paN
brioche	la brioche	lah bree-ohsh
cake	le gâteau	luh gah-to
chocolate croissant	le pain au chocolat	luh paN o shoh-koh-lah
cookie	le biscuit	luh bees-kwee
cream puffs	les choux à la crème (m.)	lay shoo ah lah krehm
crescent roll	le croissant	luh krwah-sahN
danish	la danoise	lah dah-nwahz
doughnut	le beignet	luh beh-nyeh
loaf of French bread	la baguette	lah bah-geht
pie	la tarte	lah tahrt

roll

le petit pain

luh puh-tee paN

Caltural Tidbits

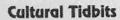
If you are interested in maintaining a nutritious, healthy diet you might want to look for *une maison de régime* (ewn meh-zohN duh ray-zheem)—a health foods store, also referred to as une diététique (ewn dee-ay-tay-teek). Since product advertising is not as widespread in France as it is here in the U.S., the French rely on the professional advice of the store owner when it comes to purchasing products. Teas (especially herbal teas), vitamins, and breads are the most popular items sold in a French health foods store.

Table 16.8 At the Candy Store

Sweets	Les Sucreries	
candy	les bonbons (m.)	lay bohN-bohN
chocolate	le chocolat	luh shoh-koh-lah

Table 16.9 At the Supermarket

Drinks	Les Boissons	
beer	la bière	lah byehr
champagne	le champagne	luh shahN-pah-nyuh
cider	le cidre	luh seedr
coffee	le café	luh kah-fay
juice	le jus	luh zhew
hot chocolate (cocoa)	le chocolat	luh shoh-koh-laht
lemonade	le citron pressé	lun see-trohN preh-say
milk	le lait	luh leh
mineral water	l'eau minérale (f.)	lo mee-nay-rahl
carbonated	gazeuse	gah-zuhz
non-carbonated	plate	plaht
orangeade	l'orangeade (f.)	loh-rahN-zhahd
soda	le soda	luh soh-dah
tea	le thé	luh tay
wine	le vin	luh vaN



Would you love to snack on a peanut-butter-and-jelly sandwich? You're out of luck. Peanut butter (le beurre de cacahouètes, luh buhr duh kah-kah-weht) is not sold in France!

What's That Wine?

Have you ever looked at a wine label and wondered what all the information meant? We've come to the rescue with a convenient key that will help you make sense of wine labels. Both French and American governments have strict rules concerning wine and labeling, but in a nutshell, this is what you should know:

- The region where the wine was produced, such as Bourgogne (Burgundy), Bordeaux, Champagne
- Product of France
- The *appellation* of the wine (trademark), indicates the region in which the wine was produced and affirms that the grapes were grown, picked, fermented, and bottled according to strict government controls. Only better quality wines are marked with an *appellation*. Table wine is clearly marked as such, and has no *appellation* since it is of a lesser quality. A champagne label merely states: "Champagne."
- The quality of the wine (from the lowest to the highest):

vin de table

village wine (no vineyard is mentioned, probably meaning that the wine is made from a variety of grapes from different vineyards)

premier cru and grand cru: Premier and grand cru indicate that the grapes used to produce the wine were of a superior quality because they were grown on the most fertile land, under the best climatic conditions. Although premier cru is considered the ultimate, many *connaisseurs* prefer the taste of grand cru. The ordinary palate would not be able to distinguish between the two.

premier grand cru

- The town where the wine was bottled
- The name and origin of the shipper (for champagne, the champagne house is usually the shipper)
- The net contents

- The percentage of alcohol by volume
- The name and address of the importer

Information that may or may not be included on the label is:

- The vintage (the year the wine was bottled)
- The brand or château name
- Whether the wine was "estate" or "château" bottled

Caltural Tidbits

The only true champagne comes from the Champagne province in the northwest of France. All others are merely imitation sparkling wines. Here's why. French winegrowers patiently and carefully work all year to grow and harvest the most perfect grapes possible. These grapes are then separated according to their types, the villages they come from, and the date when they were picked. They are then pressed, and their juice is fermented in different vats. In the spring, the wine is bottled. According to French law and tradition, the wine then ferments a second time in the bottle (creating the bubbles) and ages in cellars for three, four, or five years in order to reach perfect maturity.

It's the Quantity That Counts

You've decided to go on a picnic with a friend in the French countryside and have stopped by a *charcuterie* to purchase some sandwich meat. You figure that a half pound ought to be sufficient. But when you get to the counter to order, you find that no one understands how much you want. Why are you having this problem and how will you get the right amount of meat? In France the metric system is used for measuring quantities of food: liquids are measured in liters and solids are measured in kilograms or fractions thereof. Since most of us are used to dealing with ounces, pounds, pints, quarts, and gallons, I've included a conversion chart to help you out until the metric system becomes second nature.

Table 16.10 Measuring Quantities of Food

Approximate Solid Measures

1 oz. = 28 grams 3/4 lb. = 375 grams

1/4 lb. = 125 grams 1.1 lb. = 500 grams

1/2 lb. = 250 grams 2.2 lb. = 1000 grams (1 kilogram)

Approximate Liquid Measures

1 oz. = 30 milliliters 16 oz. (1 pint) = 475 milliliters

32 oz. (1 quart) = 950 milliliters 1 gallon = 3.75 liters

(approximately 1 liter)

a slice of

Not having been brought up on the metric system myself, I can understand that you might still be a bit confused. So I've made it even easier for you. Sometimes it's just easier to ask for a box, bag, jar, etc., and to commit to memory the amounts we're accustomed to: a pound, a quart, etc. Consult Table 16.11 to easily get the amount you want or need.

ewn trahNsh duh

Table 16.11 Getting the Right Amount

2 pounds of	un kilo de	uhN kee-lo duh
a bag of	un sac de	uhN sahk duh
a bar of	une tablette de	ewn tah-bleht duh
a bottle of	une bouteille de	ewn boo-tehy duh
a box of	une boÎte de	ewn bwaht duh
a can of	une boÎte de	ewn bwaht duh
a dozen	une douzaine de	ewn doo-zehn duh
a half pound of	deux cent cinquante grammes de	duh sahN saN-kahNt grahm duh
a jar of	un bocal de	uhN boh-kahl duh
a package of	un paquet de	uhN pah-keh duh
a pound of	un demi-kilo de, cinq cents grammes de	uhN duh-mee kee-lo duh, saNk sahN grahm duh
a quart of	un litre de	uhN lee-truh duh

une tranche de

You're on a diet but you must have "just a taste" of the chocolate mousse that your French host spent hours preparing for you. He starts filling your bowl and you try to motion: "enough." Too bad, he just keeps heaping it on. Now there's really a lot of mousse on your plate. Finally, there's just too much. Don't allow yourself to get into this bind. Here are some expressions that will help you limit the quantity you receive:

a little	un peu de	uhN puh duh
a lot of	beaucoup de	bo-koo duh
enough	assez de	ah-say duh
too much	trop de	tro duh

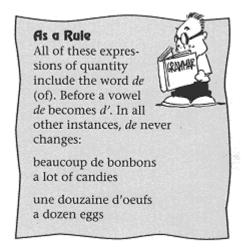
What's in the Fridge?

When you arrive at the check-in desk at your hotel in Saint Martin, you are delighted to find out that your room has been upgraded and there's a refrigerator at your disposal. You look out the window and there's a convenience store in walking distance. What snacks would you purchase for that occasional craving?

Caltaral Tidbits

Be advised: it is not customary to receive a shopping bag in individual neighborhood stores. French shoppers usually bring along un filet (uhN feeleh), a net bag where they stow their purchases. This bag is re-usable and is, therefore, environment-friendly. You may purchase one at a supermarket, drugstore, or variety store.

Getting What You Want



In a small, neighborhood store there will always be someone eager to help you. Be prepared for the questions that you might be asked and the proper way to give an answer that will get you what you want:

Vous désirez? voo day-zee-ray What would you like? Est-ce que je peux vous aider? *ehs-kuh zhuh puh voo zeh-day* May I help you?

Your answer might begin:

Pourriez-vous me s'il vous plaÎt Je voudrais... donner...? seel voo pleh zhuh voo-dreh

poo-ryay voo muh doh-nay please I would like...

Could you give me...?

You might then be asked:

C'est tout? Et avec ça? seh too av ah-vehk sah Is that all? And with that?

An appropriate response would be to either give additional items that you want or to answer:

Oui, c'est tout, merci. wee seh too mehr-see Yes, that's all, thank you.

You're on your own. Tell a shopkeeper that you would like the following: a pound of ham, a liter of soda, a chocolate bar, a box of cookies, a bag of candy, a half pound of turkey.

ir Irregularities

Snacking is fine but now you're in the mood for a good dinner. Imagine walking along the port in Martinique and **smelling** the aromas emanating from the various restaurants. Of course you want to know what type of cuisine is being **served.** Let's take a closer look at these verbs and some other similar ones. The verb *servir* (to serve) and a few others that end in ir (dormir—to sleep, partir—to leave, sentir—to feel, smell, and sortir—to go out) do not follow the pattern of present tense conjugation for ir verbs that has already been studied. They drop the consonant before the *ir* of the infinitive in the singular forms and retain that consonant in the plural forms:

dormir (to sleep)

je dors zhuh dohr I sleep tu dors tew dohr you sleep il, elle, on dort eel (ehl, ohN) dohr he (she, one) sleeps nous dormons noo dohr-mohN we sleep vous dormez voo dohr-may you sleep ils, elles dorment eel (ehl) dohrm they sleep

(table continued on next page)

(table continued from previous page)

partir (to leave)

je pars zhuh pahr I leave

tu pars tew pahr you leave

il, elle, on part eel (ehl, ohN) pahr he (she, one) leaves

nous partons noo pahr-tohN we leave

vous partez voo pahr-tay you leave

ils, elles partent eel (ehl) pahrt they leave

sentir (to smell, feel)

je sens zhuh sahN I smell, feel

tu sens tew sahN you smell, feel

il, elle, on sent eel (ehl, ohN) sahN he (she, one) smells, feels

nous sentons $noo \ sahN-tohN$ we smell, feel vous sentez $voo \ sahN-tay$ you smell, feel

ils, elles sentent *eel (ehl) sahNt* they smell, feel

servir (to serve)

je sers zhuh sehr I serve

tu sers tew sehr you serve

il, elle, on sert eel (ehl, ohN) sehr he (she, one) serves

nous servons $noo \ sehr-vohN$ we servevous servez $voo \ sehr-vay$ you serve

ils, elles servent eel (ehl) sehrv they serve

sortir (to go out)

je sors zhuh sohr I go out

tu sors tew sohr you go out


il, elle, on sort eel (ehl, ohN) sohr he (she, one) goes out

nous sortons $noo\ sohr-tohN$ we go outvous sortez $voo\ sohr-tay$ you go out

ils, elles sortent eel (ehl) sohrt they go out

It's a Puzzle to Me

Do you want to make sure that you have all those verb forms down pat? Practice can make perfect in a fun way. Complete the crossword with the correct forms of all the verbs.



Horizontalement

- 1. (leave) je 3. (sleen) vo
- (sleep) you
 (serve) ils
- 8. (server) nous
- 10. (sleep) elles
- (sleep) elles
 (go out) nous
- 12. (go out) 14. (feel) ils
- 15. (leave) nous
- 17. (serve) il
- 18. (feel) yous
- 19. (serve) tu
- 20. (sleep) vous

Verticalement

- (leave) elles
- 2. (go out) vous
- (sleep) nous
- 4. (feel) il
- 5. (feel) nous
- 6. (serve) vous
- 9. (go out) ils
- (sleep) il
 (leave) elle
- 15. (leave) vous
- 16. (feel) je
- 17. (go out) tu
- 18. (go out) elle

The Treat's on Me

Why not impress your friends with this delicious treat from *Bon Appétit:* frozen chocolate mousse truffles? They are great and easy to prepare. You will need:

- 1/2 cup sugar
- 3 large egg yolks
- 3/4 cup heavy cream
- 8 oz. semisweet chocolate morsels
- 2 tablespoons Chambord or amaretto liqueur
- 3–4 oz. grated semisweet chocolate

Mix sugar and egg yolks in medium bowl until thick. Bring cream to a boil in a heavy saucepan. Add hot cream to the yolk mixture and beat gently until thoroughly mixed. Return mixture to saucepan and stir over medium heat until custard gets thick—about three minutes. **Do not boil.** Remove from heat. Add chocolate to custard mixture. Stir until melted and smooth. Add liqueur. Cover and freeze until firm (4–24 hours). For each truffle use 1 tablespoon of the mixture. Shape into round balls. Roll in grated chocolate. Arrange in a single layer in a container lined with waxed paper. Freeze. Serve frozen. Can be kept up to one month. Enjoy!

The Least You Need to Know

- Use the verb aller $+ \hat{a}$ + the definite article to express where you are going to.
- Purchasing the correct amount of food in France requires a knowledge of the metric system.
- Ask for a box or a jar of something if you are not familiar with the metric system.
- Certain *ir* verbs follow a different pattern of conjugation and should be committed to memory.

Chapter 17 Let's Eat Out



In This Chapter

- > How to order in a restaurant
- How to get exactly what you want
- Special diets
- > Exclamations

Let's say you're in gay Paris. Alas, it is neither lunch nor dinner time, but using the lessons from the last chapter, you've managed to grab a snack to tide you over until your next real meal. Or maybe you've stocked your hotel room refrigerator, and are lying around your room snacking on *biscuits, fromage*, and *citronnade*—your new knowledge of the metric system helped you when ordering the right amount of cheese.

But now you are really hungry, and it is time to head out and find a place for dinner. The French are fanatical about food, and their haute cuisine is considered the finest and most sophisticated in the world. Indeed, when Americans started taking food more seriously, they turned to France for guidance and inspiration (remember, Boston's own Julia Child

built her reputation around teaching French cooking). With all the French cooking terms that have crept into our culture, there are plenty of places at home to practice gastromic French—from menus to cookbooks and magazines. By the end of this chapter, you will be a pro at ordering from a French menu, even if you have certain dietary needs or restrictions. And if, perchance, you are dissatisfied with your meal, you will be able to send it back and get what you want.

Where Should We Go?

Wherever you decide to eat, France offers a wide variety of eating establishments to suit your hunger and your pocketbook. Are you going out for breakfast (*le petit déjeuner*, luh puh-tee day-zhuh-nay), lunch (*le déjeuner*, luh day-zhuh-nay), dinner (*le dÎner*, luh dee-nay), or an early afternoon snack (*le goûter*, luh goo-tay)? If you're not in the mood for a formal restaurant, why not try:

- une auberge (ewn o-behrzh), an inn
- un bistro (uhN bees-tro), a small informal neighborhood pub or tavern
- une brasserie (ew brahs-ree), a large café serving quick meals
- une cabaret (ewn kah-bah-reh), a nightclub
- un café (uhN kah-fay), a small neighborhood restaurant where residents socialize
- un cafétéria (uhN kah-fay-tay-ryah), a self-service restaurant
- une casse-croûte (ewn kahs-kroot), a restaurant serving sandwiches
- une crêperie (ewn krehp-ree), a stand or restaurant serving crêpes (filled pancakes)
- un fast-food (uhN fahst-food), a fast food chain restaurant
- un self (uhN sehlf), a self-service restaurant

Which Restaurant?

You've opened up a tourist magazine where you've found ads for restaurants. Now you have to decide what you feel in the mood for this evening. Explore the ads and determine what you would expect to get in each of these restaurants:

Caltural Tidbits

What's the typical French breakfast, lunch, or dinner? For breakfast un croissant (uhN krwah-sahN), une brioche (ewn bree-ohsh), or une tartine (ewn tahrteen, a piece of bread with butter or jam) is served with a bowl of hot chocolate

(un bol de chocolat, uhN bohl duh shoh-koh-lah) or coffee. Eggs are eaten at dinnertime, as omelettes.

Lunch, in many parts of the country, still remains the main meal of the day and is served in many courses—appetizer, soup, entrée (main course), salad, cheese, dessert. Note that the French eat their salad after the main course. In some areas, business establishments still close for two hours at lunchtime to allow for a long, leisurely meal (for those not eating sur le pouce, on the run). This custom, however, is dying, especially with the infiltration of le fast-food. Two popular French lunches are un croque-monsieur (uhN krohk muh-syuh), a toasted ham and cheese sandwich, and un croque-madame (uhN krohk mah-dahm), the same sandwich with an egg on top. You can pick them up at a restaurant or on the run, along with une crêpe (ewn krehp), a pancake filled with cheese, seafood, meat, or a dessert, or une mini-quiche (ewn mee-nee keesh), an egg and cheese pie filled with vegetables, bacon, or ham.

Dinner is a lighter meal and is generally served after 7 p.m.

NOTRE SELECTIONS DE RESTAURANTS		
Noms	Spécialités	N°P
LE SAINT-NICOLAS	CUISINE FINE TRADITONNELLE	4
LES QUATRES SAISONS (Abela Hôtel Monaco)	CUISINE FRANÇAISE SPECIALITES LIBANAISES	5.
LE SAINT-BENOIT	CUISINE DE LA MER	6
TIP TOP BAR	SPECIALITES ITALIENNES	7
FLASHMAN'S	RESTAURATION ANGLAISE	13
STARS'N'BARS	CUISING AMERICAINE MUSIQUE TOUS LES SOIRS	13
LE METROPOLE PALACE	CUISINE FRANÇAISE	15
LES AMBASSADEURS (Hôtel Métropole)	SPECIALITES LIBANAISES ET FRANÇAISE	15
LA PORTE D'OR	SPECIALITES VIETNAMIENNES ET CHINOISES	16
LE CHINA TOWN	SPECIALITES VIETNAMIENNES ET CHINOISES	16
CAFE MOZART	BUFFET CHAUD & FROID, GLACES, PATISSERIES	82
RESTAURANT DU PORT	POISSONS, SPECIALITES ITALIENNES	24
LA CANTINELLA	SPECIALITES ITALIENNES	Pla
SASS' CAFE	PIANO BAR	Pla
LE PARADISE	RESTAURANT GLACIER	56
L'ESCALE	SPECIALITES DE POISSONS	55
HARRY'S BAR	MENU HOMMES D'AFFAIRES	12

If you've chosen to dine in a restaurant, it might be necessary to reserve a table. When you call, make sure to include all the pertinent information:

Je voudrais réserver une table... zhuh voo-dreh ray-sehr-vay ewn tahbl I would like to reserve a table...

pour ce soir poor suh swahr for this evening

pour demain soir poor duh-maN swahr for tomorrow evening

pour samedi soir poor sahm-dee swahr for Saturday night

pour deux personnes poor duh pehr-sohn for two people

à huit heures et demie *ah wee tuhr ay duh-mee* at 8:30 p.m.

sur (à) la terrasse, s'il vous plaÎt. sewr (ah) lah teh-rahs seel voo pleh on the terrace, please (outdoors).

We're Eating Out

Practice what you've learned above by reserving a table for Friday evening, at 9:00 p.m., for six people. Also request a table outdoors.

But let's say that you did not reserve a table and show up at a restaurant unannounced. The maitre d' will most certainly ask:

Une table pour combien de personnes? *ewn tahbl poor kohN-byaN duh pehr-sohn?* A table for how many?

Your response should contain all the necessary information:

Une table pour quatre personnes, s'il vous plaÎt. ewn tahbl poor kahtr pehr-sohn seel voo pleh A table for four, please.

Let's say that you've now been seated, and you look around and are delighted with the fine china, the crystal, the linen napkins, and the crisp white table cloth. But wait! Madam's place has not been properly set. Table 17.1 gives you the vocabulary you need when asking the waiter for cutlery, as well as other terms that will come in handy.

Table 17.1 A Table Setting

bowl le bol luh bohl

carafe le carafe luh kah-rahf

cup la tasse lah tahss

dinner plate l'assiette (f.) lah-syeht

fork la fourchette lah foor-sheht

glass le verre *luh vehr*

knife le couteau *luh koo-to*

menu le menu, la carte luh muh-new, lah kahrt

napkin la serviette lah sehr-vyeht

pepper shaker la poivrière lah pwah-vree-yehr

place setting le couvert luh koo-vehr

salt shaker la salière lah sahl-yehr

saucer la soucoupe lah soo-koop

soup dish l'assiette à soupe(f.) lah-syeht ah soop

tablecloth la nappe lah nahp

teaspoon la cuiller lah kwee-yehr

waiter le garcon *luh gahr-sohN*

waitress la serveuse lah sehr-vuhz

wine glass le verre à vin *luh vehr ah vaN*

Caltural Tidbits

In France, most restaurants offer a *prix fixe* (price fixed) menu or *menu touristique*, which consists of an appetizer, soup, main course, salad, dessert, and drink for a pre-determined price. While your choice of dishes may be restricted, this still offers an excellent value for the money. Ordering à *la carte* is, without exception, a more expensive option.

If you find that something is missing from your table, or if you need to make a request of the staff, the following phrases will help you get want you want.

• Use an indirect object pronoun:

Il me faut...eel muh foh
eel lui foh
eel lui foh
eel noo foh
ll nous faut...I need
He/She needs
We needIl leur fauteel leur fohThey need

• Use the expression *avoir besoin de*—to need:

I need zhav buh-zwaN duh J'ai besoin de... eel ah buh-zwaN duh He needs Il a besoin de... ehl ah buh-zwaN duh She needs Elle a besoin de... noo zah-vohN buh-zwaN duh We need Nous avons besoin eel zohN buh-zwaN duh They need ehl zohN buh-zwaN duh They need Ils ont besoin de...

Now, use what you've learned to tell your server that you need: a salt shaker, a napkin, a fork, a knife, a plate, or a spoon.

Garc.on, What Do You Recommend?

Elles ont besoin de...

The waiter has come to give you a menu and see if you'd like a drink before dinner. You may use the following expressing for ordering both your drinks and your food:

I'll have... Please bring me...

Je prendrai... Apportez-moi, s'il vous plaÎt

zhuh yoo-dreh

I'll have... Apportez-moi, s'il vous plaÎt

ah-pohr-tay mwah seel voo pleh

before-dinner drink cocktail Nothing for me. un apéritif un cocktail Rien pour moi. uhN nah-pay-ree-teef uhN kohk-tehl ryaN poor mwah

Caltaral Tidbits

It is customary for the French to enjoy *un apéritif* before dinner. Although these drinks are touted as being an appetite stimulant, a real Frenchman will tell you that having an apéritif is just an excuse for enjoying a before dinner drink. Among the more popular varieties are: Vermouth (a wine made from red or white grapes—Martini and Cinzano are the all-time favorites), Pernod and Ricard (licorice-flavored drinks made from anise), Cynar (made from artichoke hearts), and Dubonnet et Byrrh (wine and brandy flavored with herbs and bitters).

This Menu Is Greek to Me

A French menu can be confusing and overwhelming unless you know certain culinary terms. And if you are a novice to the French language, you might feel that it is too embarrassing or pointless to ask about a dish because you know that you probably won't understand the waiter's explanation! Table 17.2 gives you the terms you need to interpret sauce names and other items on a French menu.

Table 17.2 What's on the Menu?

Dishes Served		Contain
aÏoli	ah-yoh-lee	mayonnaise flavored with garlic
à la bonne femme	ah lah bohn fahm	a white wine sauce with vegetables
béarnaise	bay-ahr-nehz	a butter-egg sauce flavored with wine, shallots, and tarragon
bercy	behr-see	a meat or fish sauce
blanquette	blahN-keht	a creamy egg and white wine sauce usually served with stew
crécy	kray-see	carrots
daube	dohb	a stew, usually beef, with red wine, onions, and garlic
farci(e)	fahr-see	a stuffing
florentine	floh-rahN-teen	spinach
forestière	foh-rehs-tyehr	wild mushrooms
hollandaise	oh-lahN-dehz	an egg yolk, butter sauce with lemon juice or vinegar
jardinière	zhahr-dee-nyehr	vegetables
maÎtre d'hôtel	mehtr do-tehl	a butter sauce with parsley and lemon juice
mornay	mohr-nay	a white sauce with cheese
parmentier	pahr-mahN-tyay	potatoes
périgourdine	pay-ree-goor-deen	mushrooms (truffles)
provençale	proh-vahN-sahl	a vegetable garnish
rémoulade	ray-moo-lahd	mayonnaise flavored with mustard
véronique	vay-rohN-neek	grapes
vol-au-vent	vohl-o-vahN	puff pastry with creamed meat

Now you should feel somewhat confident to order. Tables 17.3 through 17.5 will help you get from the appetizer through the main course. If you have any problems with the names of various types of meat or fish, refer back to Chapter 16.

Table 17.3 Appetizers (les hors-d'oeuvre—lay zohr-duhvr)

crudités variées	krew-dee-tay vah-ryay	sliced raw vegetable usually in a vinaigrette sauce
escargots à la bourguignonne	ehs-kahr-go ah lah boor-gee- nyohn	snails in garlic sauce
foie gras	fwah grah	fresh, sometimes uncooked goose liver, served with toasted French bread
pâté	pah-tay	pureed liver or other meat served in a loaf
quiche lorraine	keesh loh-rehn	egg custard tart served with meat (bacon or ham)
quenelles	kuh-nehl	dumplings
rillettes	ree-yeht	pork mixture served as a spread

Table 17.4 Soups (les soupes—lay soop)

la bisque	lah beesk	creamy soup made with crayfish
la bouillabaisee	lah boo-yah-behs	seafood stew
le consommé	luh kohN-soh-may	clear broth
la petite marmite	lah puh-teet mahr-meet	rich consommé served with vegetables and meat
le potage	luh poh-tahzh	thick soup made of pureed vegetables
la soupe à l'oignon	lah soop ah loh-nyohN	onion soup served with bread and cheese
velouté	vuh-loo-tay	creamy soup

Table 17.5 Meats (les viandes—lay vyahnd)

le bifteck *luh beef-tehk* steak

l'entrecôte (f.) lahNtr-koht sirloin steak

l'escalope (f.) leh-skah-lohp scallopine, cutlet

la côte de boeuf lah koht duh buhf prime rib

la poitrine de... lah pwah-treen duh breast of...

le carré d'agneau *luh kah-ray dah-nyo* rack of lamb

le chateaubriand *luh shah-to-bree-yahN* a porterhouse steak

le foie *luh foie* liver

le gigot d'agneau luh zhee-go dah-nyo leg of lamb

le pot-au-feu *luh poh-to-fuh* boiled beef

le rosbif *luh rohs-beef* roastbeef

le tournedos luh toor-nuh-do small fillets of beef

les côtes de porc (f.) lay koht duh pohr pork chops

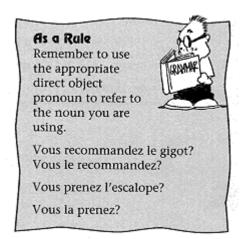
les côtes de veau (f.) lay koht duh vo veal chops

les médaillons de...(m) lay may-dah-yohN duh small rounds of

les saucisses (f.) lay so-sees sausages

le hamburger *luh ahm-bewr-gehr* hamburger

That's the Way I Like It



Even if you know how to order your hamburger or veal chops, you want to be certain that your entree is cooked to your specifications. The waiter might ask:

Vous le (la, les) voulez comment?

voo luh (lah, lay) voo-lay koh-mahN

How do you want it (them)?

Table 17.6 will help you to express your wants and needs.

Table 17.6 How Would You Like It Prepared?

Meats and Vegetables

baked	cuit au four	kwee to foor	broiled	rôti	ro-tee
boiled	bouilli	boo-yee	browned	gratiné	grah-tee-nay
breaded	au gratin	o grah-taN	chopped	hâché	ah-shay
fried	frit	free	sauteed	sauté	so-tay
grilled	grillé	gree-yay	steamed	à la vapeur	ah lah vah-puhr
in its natural juices	au jus	o zhew	stewed	en cocotte	ahN koh-koht
mashed	en purée	ahN pew-ray	very rare	bleu	bluh
poached	poché	poh-shay	rare	saignant	seh-nyahN
pureed	en purée	ahN pew-ray	medium	à point	ah pwaN
roasted	rôti	ro-tee	well-done	bien cuit	byaN kwee
with sauce	en sauce	ahN sos			

Eggs	des oeufs	day zuh
fried	au plat	o plah
hard-boiled	durs	dewr
medium-boiled	mollets	moh-leh
poached	pochés	poh-shay
scrambled	brouillés	broo-yay
soft-boiled	à la coque	ah lah kohk
omelette	une omelette	ewn nohm-leht
plain omelette	une omelette nature	ewn nohm-leht nah-tewr

Caltaral Tidbits

Keep in mind that French chefs have a different interpretation of the terms rare, medium, and well-done. To him (or her), rare means almost alive, medium is a tiny bit more than our rare, and well done is a bit more than our medium. What the chef thinks is burned is what we mean by well-done. He may prepare it well-done, but don't expect a smile when it is served.

Spice It Up

The French use a lot of herbs, spices, seasonings, and condiments to flavor their foods. Knowing the words in Table 17.7 will help you determine the ingredients of your dish or enable you to ask for a seasoning you prefer:

Table 17.7 Herbs, Spices, and Condiments

basil	le basilic	luh bah-zee-leek
bay leaf	la feuille de laurier	lah fuhy duh loh-ryay
butter	le beurre	luh buhr
capers	les câpres (m.)	lay kahpr
chives	la ciboulette	lah see-boo-leht
dill	l'aneth (m.)	lah-neht
garlic	l'ail (m.)	lahy
ginger	le gingembre	luh zhaN-zhahNbr
honey	le miel	luh myehl
horseradish	le raifort	luh reh-fohr
jam, jelly	la confiture	lah kohN-fee-tewr
ketchup	le ketchup	luh keht-chuhp
lemon	le citron	luh see-trohN
maple syrup	le sirop d'érable	luh see-roh day-rahbl
mayonnaise	la mayonnaise	lah mah-yoh-nehz
mint	la menthe	lah mahNt
mustard	la moutarde	lah moo-tahrd
oil	l'huile (f.)	lweel
oregano	l'origan (m.)	loh-ree-gahN
parsley	le persil	luh pehr-seel
pepper	le poivre	luh pwahvr
salt	le sel	luh sehl
sugar	le sucre	luh sewkr
tarragon	l'estragon (m.)	lehs-trah-gohN
vinegar	le vinaigre	luh vee-nehgr

Cultural Tidbits

It is unnecessary to specify that you do not want m.s.g. in your food, since this flavor enhancer is not used in France. The acronym m.s.g. is completely foreign to the average French person and to those who prepare other types of cuisine in French-speaking countries.

Special Diets

If you have certain likes and dislikes, or dietary restrictions that you would like to make known, keep the following phrases handy:

I am on a diet.	Je suis au régime.	zhuh swee zo ray-zheem
I'm a vegetarian.	Je suis végétarien(ne.)	zhuh swee vay-zhay-tah- ryaN (ryen)
I can't eat anything made with	Je ne peux rien manger de cuisiné au (à la)	zhuh nuh puh ryaN mahN- zhay duh kwee-zee-nay o (ah lah)
I can't have	Je ne tolère	zhuh nuh toh-lehr
any dairy products	aucun produit laitier	o-kuhN proh-dwee leh-tyay
any alcohol	aucun produit alcoolique	o-kuhN proh-dwee ahl-koh- leek
any saturated fats	aucune matière grasse animale	o-kewn mah-tyehr grahs ah- nee-mahl
any shellfish	aucun fruit de mer	o-kuhN frweed mehr
I'm looking for a dish	Je cherche un plat	zhuh shehrsh uhN plah
high in fiber	riche en fibre	reesh ahN feebr
low in cholesterol	léger en cholestérol	lay-zhay ahN koh-lehs-tay- rohl
low in fat	léger en matières grasses	lay-zhay ahN mah-tyehr grahs
low in sodium	léger en sodium	lay-zhay ahN sohd-yuhm
non-dairy	non-laitier	nohN-leh-tyay
salt-free	sans sel	sahN sehl
sugar-free	sans sucre	sahN sewkr
without artificial coloring	sans colorant	sahN koh-loh-rahN
without preservatives	sans conservateurs	sahN kohN-sehr-vah-tuhr

Send It Back Please

Certainly there are times, even in France, when the cooking or table setting is just not up to your standards. Table 17.8 presents some problems you might run into.

Table 17.8 Possible Problems

is cold	est froid(e)	eh frwahd
is too rare	n'est pas assez cuit(e)	neh pah zah-say kwee(t)
is over-cooked	est trop cuit(e)	tro kwee(t)
is tough	est dur(e)	eh dewr
is burned	est brûlé(e)	eh brew-lay
is too salty	est trop salé(e)	eh tro sah-lay
is too sweet	est trop sucré(e)	eh tro sew-kray
is too spicy	est trop épicé(e)	eh tro ay-pee-say
is spoiled	est tourné(e)	eh toor-nay
is bitter	est aigre	eh tehgr
tastes like	a le goût de	ah luh goo duh
is dirty	est sale	eh sahl

Fancy Endings

In France, it is traditional to have *une salade* (ewn sah-lahd) followed by *des fromages variés* (day froh-mahzh vah-ryay—cheeses). Popular cheeses include: boursin, brie, camembert, chèvre, munster, port-salut, and roquefort. When choosing a cheese you might want to ask:

Is it	Est-il	eh-teel
mild	maigre	mehgr
sharp	piquant	pee-kahN
hard	fermenté	fehr-mahN-tay
soft	à pâte molle	ah paht mohl

Finally, it's time for dessert, and there are so many French specialties from which to choose. Table 17.9 will help you make a decision.

Table 17.9 Divine Desserts

une bavaroise ewn bah-vahr-wahz bavarian cream des beignets day beh-nyeh fruit doughnuts une bombe ewn bohNb ice cream with many flavors une charlotte ewn shahr-loht sponge cake and pudding une crème caramel ewn krehm kah-rah-mehl egg custard served with caramel sauce une gaufre ewn gohfr waffle des oeufs à la neige day zuh ah lah nehzh meringues in a custard sauce une omelette norvégienne ewn nohm-leht nohr-vaybaked Alaska des poires hélène day pwahr ay-lehn poached pears with vanilla ice cream and chocolate sauce des profiteroles day proh-fee-trohl cream puffs with chocolate

If you are ordering ice cream, the following terms will help you get the type and flavor (*le parfum*—luh pahr-fuhN) you prefer:

an ice cream	une glace	ewn glahs
a yogurt	un yaourt	uhN yah-oort
cone	un cornet	uhN kohr-neh
cup	une coupe	ewn koop
chocolate	au chocolat	o shoh-koh-lah
vanilla	à la vanille	ah lah vah-nee-y
strawberry	aux fraises	o frehz

Drink to Me Only

The French usually drink wine with dinner. The wines you might order include the following:

red wine	ie vin rouge	lun vaN roozn
rosé wine	le vin rosé	luh vaN ro-zay

white wine

le vin blanc

luh vaN blahN

sparkling wine

le vin mousseux

luh vaN moo-suh

champagne

le champagne

luh shahN-pah-nyuh

Caltaral Tidbits

Some popular French after-dinner drinks include: Cognac (brandy),
Armagnac (unblended brandy), Bénédictine (a blend of 150 plants and herbs),
Chambord (raspberry-flavored liqueur), Cointreau (cognac blended with sweet and bitter orange peels), and Grand Marnier (orange-flavored liqueur). Generally,
French men prefer brandies (which are made by distilling wine or fermented fruit mash that has been aged in wooden casks), while French women opt for the sweeter tasting liqueurs (which are made by combining a spirit, such as brandy, with sugar and fruit or mint and other plant extracts).

The French do not load their drinks with ice cubes (des glaçons—day glah-sohN) the way many Americans do. In fact, "on the rocks" is not even an option in some places. You might even pay extra for ice since it's a rare commodity.

Perhaps you do not indulge in alcohol or prefer something else to drink with your meal. During the course of a meal, you might even wish to have several different drinks: juice, water, soda, coffee, or tea. Other beverages you might enjoy during or after dinner are presented in Table 17.10.

Table 17.10 Beverages

coffee	un café	uhN kah-fay
with milk (morning)	au lait	o leh
espresso	-express	ehks-prehs
with cream	-crème	krehm
black	noir	nwahr
iced	glacé	glah-say
decaffeinated	décaféiné	day-kah-fay-ee-nay
tea	un thé	uhN tay
with lemon	au citron	o see-trohN

(table continued on next page)

(table continued from previous page)

with sugar sucré sew-kray

herbal aux fines herbes o feen zehrb

mineral water de l'eau minérale duh lo mee-nay-rahl

carbonated gazeuse gah-zuhz

non-carbonated plate plate

I'm Thirsty

You've spent a long and tiring day sightseeing and you feel that it's time to stop and pause for a moment. You'd like to rest your weary feet and you need a quick pick-me up. You see a French café and realize that it's the perfect place to stop, grab a nice cool drink, and people-watch. If you're thirsty, learning the irregular verb *boire* (to drink) in Table 17.11 will help you order what you like. *Boire* is similar to a "shoe verb" in that the nous and vous forms change. They do not, however, look like the infinitive. The forms for the other subject pronouns do.

Table 17.11 The Verb boire (to drink)

je bois zhuh bwah I drink

tu bois tew bwah you drink

il, elle, on boit eel (ehl, ohN) bwah he, she, one drinks

nous buvons noo bew-vohN we drink

vous buvez voo bew-vay vou drink

ils, elles boivent eel (ehl) bwahv they drink

Caltaral Tidbits

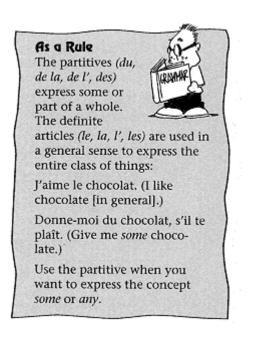
The cost of a drink or meal in a French café depends upon where it is consumed. The same soft drink is cheapest if purchased at the indoor counter (because you have to stand), more expensive at an indoor table (because the scenery isn't terribly exciting), and most expensive at a table on the outside terrace (where you can take in everything that is going on). Don't be surprised to pay \$3 for a 6 oz. bottle of coke!

You Only Want Some, Not All?

The food is delicious, even better than you expected. *Pâtisseries* beckon on every corner. Temptations lurk everywhere. You do not, however, want to return from vacation 20 pounds heavier. Don't eat it all, share some with a companion.

The partitive is used in French to express part of a whole, or an indefinite quantity and is equivalent to the English *some* or *any*.

Partitive	Used Before
du (de + le)	masculine singular nouns beginning with a consonant
de la	feminine singular nouns beginning with a consonant
de l'	any singular noun beginning with a vowel
des (de + les)	all plural nouns



Although *some* or *any* may be omitted in English, the partitive must always be used in French and must be repeated before each noun:

Apportez-moi de la mousse et du café, s'il vous plaÎt.

ah-pohr-tay-mwah duh lah moos ay dew kah-fay seel voo pleh

Bring me some moussse and some coffee, please.

Avez-vous *de l'*orangeade?

ah-vay-voo duh loh-rahN-zhahd

Do you have any orangeade?

Je préfère manger des fruits de mer.

zhuh pray-fehr mahN-zhay day frweed mehr

I prefer eating seafood.

In a negative sentence, or before an adjective preceding a plural noun, the partitive is expressed by *de* (no definite article is used).



Je ne mange pas *de* fruits.

Nous n'avons pas de ragoût.

noo nah-vohN pah duh rah-goo

zhuh nuh mahNzh pah duh frwee

We don't have (any) stew.

I don't eat fruit.

Elle prépare de bons gâteaux.

ehl pray-pahr duh bohN gah-to

She prepares good cakes.

Room Service

Did you ever just feel like lounging around your hotel room and being lazy, perhaps after several days of intensive work or sightseeing? Why not spend a leisurely morning in your room and order in room service? See how well you do by selecting the breakfast of your choice.

N° de Chambre Heure de service désirée	Nombre de personnes
PETIT-DÉJE	UNER CONTINENTAL
Corbeille Petit pain, croissant, pa	de notre boulanger : in au chocolat, beurre et confiture
Café au tait Café	t noir Chocolat
Thé au lait Thé	nature Thé citron
Lait chaud Lait	troid Verveine Tilleut

	SUPP	LEMENTS	
Œuf coque	15 F	Œuts brouitlés	20 F
Œufs au plat	20 F	Œufs au plat jambon	25 F
Omelette	20 F	Omelette au jambon	25 F
Jus d'Orange Pamplemousse	15 F	Perrier, Evian, Vittel	10 F

The Pronoun en

Imagine that you've spent the whole day out on the town with a friend and now you'd like to go eat. You reach into your pocket and lo and behold you find that you've exhausted your cash supply. You turn to your companion and ask the logical question: Do you have any money? He wants to answer you in French and say: "Yes, I do." He can't use the verb *faire* (to do) because faire can't stand alone. If he said: "Je fais de l'argent." that would mean that he is making money, not something he'd want to admit to doing.

The way around this predicament is to use the pronoun en, a handy word, that, when used properly, will prove to be extremely helpful.

The pronoun en refers to previously mentioned things or places. En usually replaces de + noun and may mean some or any (of it/them), of it/them, about it/them, from it/them, or from there:

Je ne veux pas de salade.

Il veut *des biscuits*.

Ilen veut.

eel ahN vuh

He wants some (of them).

Je n'en veux pas.

zhuh nahN vuh pah

I don't want any (of it).

Nous parlons *du restaurant*. Elles sortent *du café*. Nous *en* parlons. Elles *en* sortent. *noo zahN pahr-lohN ehl zahN sohrt*

We speak about it. They leave (it) from there.

En is always expressed in French even though it may have no English equivalent or is not expressed in English:

Do you have any money?

As-tu de l'argent? Yes, I do.

Oui, j'en ai.

En is used with idiomatic expressions requiring *de*:

J'ai besoin *d'un couteau*. I need a knife. I need one.

J'en ai besoin.

En is used to replace a noun (de + noun) after a number or a noun or adverb of quantity:

He is preparing ten sandwiches.

Il en prépare dix.

Il prépare une tasse de thé.

Il en prépare une tasse.

Il prépare une tasse.

Il prépare beaucoup de tartes.

He is preparing ten (of them).

He is preparing a cup of it.

He is preparing a lot of pies.

He is preparing a lot (of them).

Il *en* prépare beaucoup1.

En is placed before the verb to which its meaning is tied, usually before the conjugated verb. When there are two verbs, *en* is placed before the infinitive:

J'en prends.

Je n'en prends pas.

Je désire en prendre.

I take (eat) some.

I don't take (eat) any.

I want to take (eat) some.

Don't take (eat) any.

N'en prends pas.

In an affirmative command <i>en</i> changes position and is placed immediately after the verb and is joined to it by a hyphen. The familiar command forms of <i>er</i> verbs (regular and

irregular) retain their final s before en. This is to prevent the clash of two vowel sounds together. Remember to put a liaison (linking) between the final consonant and en.

Prends-en! (prahN zahN)
Prenez-en! (pruh-nay zahN)

Take (eat) some! (Familiar)
Take (eat) some! (Polite)

Using en

We all have our own peculiar eating habits, sometimes choosing things to eat that make others stare at us in disbelief. Here are some questions about your culinary preferences. Answer them by using the pronoun *en*. Then try changing all your affirmative answers to the negative and vice versa.

1. Vous mangez des légumes?
2. Vous prenez du café?
5. Vous aimez préparer de la mousse au chocolat?

3. Vous parlez des restaurants français? **6.** Vous allez essayer des plats français?

Should I or Shouldn't I?

You've returned from a fabulous trip only to discover that you can't buckle your belt and you ripped your jeans as you bent over. You want to lose weight but temptations abound everywhere. What does your conscience dictate?

Je mange du chocolat? des fruits?

Du chocolat? N'en mange pas. Des fruits? Manges-en.

1. Je mange des bonbons? des légumes? **4.** Je choisis de la glace? du yaourt?

2. Je prépare de la salade? de la mousse? 5 J'achète de l'eau minérale? du soda?

3. Je prends du poission? des saucisses?

It Was Delicious

I'm interested in your opinion. What did you think of your meal? Was it just average or did you give it rave reviews? If you thought it was truly exceptional, you might want to exclaim your pleasure by using the adjective *quel* in Table 17.12 to express *what a!*

Table 17.12 Quel and Quelle

	Masculine	Feminine
Singular	quel	quelle
Plural	quels	quelles

Make sure to put the adjective in its proper position:

Quel repas formidable! Quels desserts délicieux!

kehl ruh-pah fohr-mee-dahbl kehl deh-sehr day-lee-syuh

What a great meal! What delicious desserts!

Quelle mousse excellente! Quelles bonnes omelettes!

kehl moos ehk-seh-lahNt kehl bohn zohm-leht

What an excellent mousse! What good omelettes!

How Was It?

I knew you'd love French food. Now you want to tell me just how much you enjoyed it. Use the correct form of *quel* to express how you felt about what you ate and drank: soups, steak, wine, salad, cheeses, mousse.

Don't forget to ask for the check at the end of your meal:

L'addition, s'il vous plaÎt.

lah-dee-syohN seel voo pleh

The check please.

Cultural Tidbits

In many restaurants *le service est compris*—the service is included (usually 15 percent). You might want to leave a little more if your server was excellent. The word for *tip* is *un pourboire* (uhN poor-bwahr).

The Least You Need to Know

- You can read a French menu if you know the right terms.
- Use the partitive (de, du, de la, de l', des) to express some.
- The pronoun *en* expresses *some* and may replace the partitive.

Chapter 18 Let's Have Fun



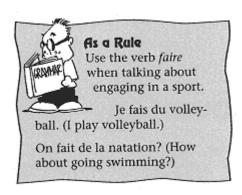
In This Chapter

- > Ways to have fun
- All about vouloir (to want) and pouvoir (to be able to)
- Extending invitations
- Using adverbs to describe abilities

You've seen the sights, collected mementos, and purchased souvenirs and designer clothing. You feel much better, too, now that you have eaten. It's time to have fun and enjoy yourself, or simply to take a pause and relax.

Are you off to the sea to engage in water sports, up to the mountains for skiing or hiking, onto the links for a round of golf, or onto the courts for a brisk tennis match? Are you a film buff or a theater-goer? Do you enjoy a lively opera or an elegant ballet? Perhaps the game's the thing and you'll spend some time with a one-armed bandit in a luxurious casino. This chapter will help you do it all, invite someone to accompany you, and describe your abilities.

Are You a Sports Fan?



My husband loves to golf and his clubs have seen nearly as many countries as we have! I adore the beach and like nothing better than to feel the sand between my toes as I gaze out at the ocean. Whether you're a beach lover or a sports fanatic, you'll need some specific phrases and terms to make your preferences known. Table 18.1 provides a list of sports and outdoor activities.

Table 18.1 Sports

One Plays	On fait	OhN feh
aerobics	de l'aérobic (m.)	duh lahy-roh-beek
baseball	du base-ball	dew bays-bohl
basketball	du basket-ball	dew bahs-keht bohl
bicycling	du vélo	dew vay-lo
boating	du canotage	dew kah-noh-tahzh
canoeing	du canoë	dew kah-noh-ay
cycling	du cyclisme	dew see-kleez-muh
deep-sea fishing	de la pêche sous-marine	duh la pehsh soo-mah-reen
diving	du plongeon	dew plohN-zhohN
fishing	de la pêche	duh lah pehsh
football	du football américain	dew foot-bohl ah-may-ree-kaN
golf	du golf	dew gohlf
hockey	du hockey	dew oh-kee
horseback riding	de l'équitation (f.)	duh lay-kee-tah-syohN
hunting	de la chasse	duh lah shahs
jai alai	de la pelote (basque)	duh lah puh-loht (bahsk)
jogging	du jogging	dew zhoh-geeng
mountain climbing	de l'alpinisme (m.), de l'escalade (f.)	duh lahl-pee-neez-muh, duh lehs-kah-lahd

(table continued from previous page)

One Plays	On fait	OhN feh
parasailing	du parachutisme	dew pah-rah-shew-teez-muh
ping-pong	du ping-pong	dew peeng-pohNg
sailing	du bateau à voiles	dew bah-to ah vwahl
scuba (skin) diving	de la plongée sous-marine	duh lah plohN-zhay soo-mah-reen
skating	du patin	dew pah-taN
ski	du ski	dew skee
soccer	du football	dew foot-bohl
surfing	du surf	dew sewrf
swimming	de la natation	duh lah nah-tah-syohN
tennis	du tennis	dew teh-nees
volleyball	du volley-ball	dew voh-lee bohl
waterskiing	du ski nautique	dew skee no-teek

Caltaral Tidbits

Cycling is one of the most popular sports in France. In June and July the longest bicycle race (la course, *lah koors*) in the world, the Tour de France (also known by Frenchmen as La Grande Boucle, *lah grahNd bookl*), captures the attention of sports fans all over France and the world. This spectacular event covers approximately 2,500 kilometers (over 1,500 miles) in 22 laps (étapes, *ay tahp*) over different terrains—mountains as well as flatlands. The competition begins in a different city each year but always finishes in Paris. It is considered a great honor to be chosen as *une ville étape*, a city where a lap ends. Work and school end early so that everyone can go out and watch the arrival of the racers and scramble to receive a free cap (une casquette, *ewn kahs-keht*) distributed by the sponsors of the event. Approximately 100–150 cyclists come from France and other countries to compete for the coveted *maillot jaune* (yellow T-shirt) and the various cash prizes awarded to the winner, the cyclist with the best cumulative time. The race is actually a team effort where helpers, known as *lièvres* (*lee-ehvr*), take turns helping their best member pace and push himself to victory.

Would You Like to Join Me?

It really isn't much fun to play alone. Why not ask someone to join you? To extend an invitation you may use the irregular verbs *vouloir* (to want) and *pouvoir* (to be able to) in Tables 18.2 and 18.3. Both verbs have similar conjugations. They are similar to "shoe verbs" in that their nous and vous forms begin like the infinitive, while their other forms undergo a change.

Table 18.2 The Verb vouloir (to want)

je veux	zhuh vuh	I want
tu veux	tew vuh	you want
il, elle, on veut	eel, (ehl, ohN) vuh	he (she, one) wants
nous voulons	noo voo-lohN	we want
vous voulez	voo voo-lay	you want
ils, elles veulent	eel (ehl) vuhl	they want

Table 18.3 The Verb pouvoir (to be able to [can])

je peux	zhuh puh	I am able to (can)
tu peux	tew puh	you are able to (can)
il, elle, on peut	eel, ehl, ohN puh	he, she, one is able to (can)
nous pouvons	noo poo-vohN	we can
vous pouvez	voo poo-vay	you can
ils, elles peuvent	eel, (ehl) puhv	they can

To invite someone to do something you would ask:

Vous voulez (Tu veux) + infinitive of the verb (Do you want to...?)

Vous voulez (Tu veux) faire du ski? Do you want to go skiing?

or

Vous pouvez (Tu peux) + infinitive of the verb (Can you...?)

Vous pouvez (Tu peux) aller à la pêche? Can you go fishing?

Each sport has its own particular playing field or milieu. When you're ready for some exercise refer to Table 18.4 to choose the place where you would go to participate in the sport or activity:

Table 18.4 Where to Go

beach	la plage	lah plahzh
course (golf)	le parcours	luh pahr-koor
court	le court	luh koort
court (jai alai)	le fronton	luh frohN-tohN
field	le terrain	luh teh-raN
gymnasium	le gymnase	luh zheem-nahz
mountain	la montagne	lah mohN-tah-nyuh
ocean	l'océan (m.)	loh-see-ahN
park	le parc	luh pahrk
path	le sentier	luh sahN-tyay
pool	la piscine	lah pee-seen
rink	la patinoire	lah pah-tee-nwahr
sea	la mer	lah mehr
slope	la piste	lah peest
stadium		
Stautum	le stade	luh stahd
track	le stade la piste	luh stahd lah peest

Extend an Invitation

Tomorrow's forecast is perfect for the sports-minded. Pick up the phone and invite someone to go with you to the proper place so that you can go: hiking, skiing, jogging, skating, mountain-climbing, or diving.

Accepting an Invitation

Whether you've been invited to participate in a sport or an outing, visit a museum, or just stay at someone's home these phrases will allow you to graciously accept any invitation extended to you:

Avec plaisir.	ah-vehk pleh-zeer	With pleasure.
Bien entendu.	byaN nahN-tahN-dew	Of course.
Bien sûr.	byaN sewr	Of course.
C'est une bonne idée.	seh tewn bohn ee-day	That's a good idea.
Chouette!	shoo-eht	Great!
D'accord.	dah-kohr	O.K. (I agree)

Et comment! And how! You bet!

Il n'y a pas d'erreur. eel nyah pah deh-ruhr There's no doubt about

it.

Pourquoi pas? poor-kwah pah Why not?

Si tu veux (vous voulez) see tew vuh (voo voo- If you want to.

lay)

Volontiers! *voh-lohN-tyay* Gladly.

Refusing an Invitation—Making Excuses

What if you really can't go to an event because of some prior engagement or commitment? Or, perhaps you just feel like being alone. You can cordially refuse any invitation without hurting anyone's feelings by expressing your regrets or giving an excuse. You might say:

seh taN-poh-seebl It's impossible.

Encore! *ahN-kohr* Not again!

Je n'ai pas envie. zhuh nay pah zahN-vee I don't feel like it.

Je ne peux pas. zhuh nuh puh pah I can't.

Je ne suis pas libre. zhuh nuh swee pah leebr I'm not free.

Je ne veux pas. zhuh nuh vuh pah I don't want to.

Je regrette. zhuh ruh-greht I'm sorry.

Je suis désolé(e). zhuh swee day-zoh-lay I'm sorry.

Je suis fatigué(e). zhuh swee fah-tee-gay I'm tired.

Je suis occupé(e). *zhuh swee zoh-kew-pay* I'm busy.

Showing Indecision and Indifference

We all have our days when we're very wishy-washy. One minute we're gung-ho about an idea, and the next moment we wouldn't even contemplate the same notion. If you can't make up your mind, or if you are indifferent to an idea, you might use one of these phrases:

Ca dépend. It depends.

Ca m'est égal. sah meh tay-gahl It's all the same to me.

Ce que tu préfères (vous suh kuh tew pray-fehr (voo

préférez). *pray-fay-ray*) Whatever you want.

Comme tu veux (vous

voulez).

kohm tew vuh (voo voo-

lay)

Whatever you want.

Je n'ai pas de préférence.

zhuh nay pas duh pray-fay-

rahNs

I don't have any preference.

Je ne sais pas trop.

zhuh nuh seh pah tro

I really don't know.

Peut-être.

puh-tehtr

Perhaps. Maybe.

Let's Do Something Else

Perhaps sports aren't part of your agenda. There are plenty of other activities you can pursue to have a good time. The phrases in Table 18.5 will give you the tools to make many other intriguing suggestions. Should you delight in going to the opera, ballet, theater, or a concert, don't forget to bring along *les jumelles* (lay zhew-mehl)(f.)—binoculars.

Table 18.5 Places to Go and Things to Do

Le Lieu (<i>luh lyuh</i>), the place	L'Activité (lahk-tee-vee-tay), the activity
aller à l'opéra (oh-pay rah)	écouter les chanteurs/listen to the singers
aller à la plage (plahzh)	nager/swim, prendre un bain de soleil/sunbathe
aller à une discothèque (dees-koh-tehk)	danser/dance
aller au ballet (bah-leh)	voir les danseurs/see the dancers
aller au casino (kah-zee-no)	jouer/gamble
aller au centre commercial/mall (sahNtr koh-mehr-syahl)	faire du lèche-vitrines/go window shopping
aller au cinéma (see-nay mah)	voir un film/see a film
aller au concert (kohN-sehr)	écouter l'orchestre/listen to the orchestra
aller au théâtre (tay-ahtr)	voir une pièce/see a play
faire une randonnée/hike (rahN-doh-nay)	voir les sites pittoresques/see the sights
rester dans sa chambre (à la maison)/stay in one's room, at home	jouer aux cartes/play cards, jouer aux dames/play checkers, jouer aux échecs/play chess, lire un roman/read a novel

Do You Accept or Refuse?

Let's say you've received a ton of invitations; one friend would like you to go window shopping, while another is urging you to go parasailing. You also have conflicting plans for the evening: your husband would like to go to the movies, but your daughter is eager to go to a disco. And if that isn't enough, business colleagues have even asked you to spend the evening at the opera! Fashion a reply to all these invitations using the phrases you've learned so far.

By the Sea

Did you ever arrive at the pool or beach only to realize that you forgot to bring your suntan lotion or some other essential item? Your day could be ruined unnecessarily. Remember to pack these items for a pleasant day in the sun:

beach ball	un ballon de plage	uhN bah-lohN duh plahzh
beach chair	une chaise longue	ewn shehz lohNg
beach towel	un drap de bain	uhN drah dbaN
sunglasses	des lunettes de soleil (f.)	day lew-neht duh soh- lehy
suntan lotion	la lotion solaire la creme solaire	lah loh-syohN soh- lehr lah krehm soh-lehr
suntan oil	l'huile solaire	lweel soh-lehr

Caltural Tidbits

In France and on some of the French islands of the Caribbean, it is not uncommon to see women sunbathing topless, or to see men (and women) in very thin string (ficelle) and thong bikinis. Don't gawk! The French attitude toward sunbathing is much more relaxed than the American—to blend in, you might have to join in.

At the Movies and on T.V.

Do you crave some quiet relaxation? Is the weather bad? Do you feel like getting away from everyone and everything? There's always a movie or T.V. It seems that cable has invaded the planet and can accommodate anyone who needs a few carefree hours in the room. So if you want to be entertained, consult Table 18.6 for the possibilities.

On passe quel genre de film? ohN pahs kehl zhahNr duh feelm What kind of film are they showing? Qu'est-ce qu'il y a à la télé? kehs keel yah ah lah tay-lay What's on T.V.?

Table 18.6 Movies and Television Programs

adventure film	un film d'aventure	uhN feelm dah-vahN-tewr
cartoon	un dessin animé	uhN deh-saN ah-nee-may
comedy	un film comique	uhN feelm koh-meek
documentary	un documentaire	uhN doh-kew-mahN-tehr
drama	un drame	uhN drahm
game show	un jeu	uhN zhuh
horror movie	un film d'horreur	uhN feelm doh-ruhr
love story	un film d'amour	uhN feelm dah-moor
mystery	un mystère.	uhN mees-tehr
news	les informations (f.)	lay zaN-fohr-mah-syohN
police story	un film policier	uhN feelm poh-lee-syay
science-fiction film	un film de science-fiction	uhN feelm duh see-ahNs-feek-syohN
soap opera	un feuilleton (mélodramatique)	uhN fuhy-tohN (may-loh-drah-mah-teek)
spy movie	un film d'espionnage	uhN feelm dehs-pee-yoh-nazh
talk show	une causerie	ewn koz-ree
weather	la météo	lay may-tay-o
western	un western	uhN wehs-tehrn

A	10000	470 41	
2 /119/1			-
Calta		HIMI	/163

In French movie theaters, an usher, usually a young woman (une ouvreuseewn noo-vruhz) will show you to your seat and expect a tip (un pourboire—uhN poor-bwahr). Commercials are often shown for at least 15 minutes before the main feature. During that time the usher comes around with a selection of candy and ice cream. Do you crave popcorn? Sorry, it's not sold! The following abbreviations will help you when choosing a movie or theater:

Forbidden for those under 18 INT-18 ans Interdit aux moins de 18 ans Original version, subtitled Version originale V.O. Dubbed in French V.F. Version française Reduced rate Tarif réduit T.R. "Red" senior citizens' card C.V. Carte vermeille Price of a seat Prix des places

Expressing Your Opinion

Pl.

Use the following phrases to express your enjoyment of a film or program.

I love it!	J'adore!	zhah-dohr
It's a good movie.	C'est un bon film.	seh tuhN bohN feelm
It's amusing!	C'est amusant!	seh tah-mew-zahN
It's great!	C'est génial!	seh zhay-nyahl
It's moving!	C'est émouvant!	seh tay-moo-vahN
It's original!	C'est original!	seh toh-ree-zhee-nahl

If you are less than thrilled with the show, try these phrases:

I hate it!	Je déteste!	zhuh day-tehst
It's a bad movie!	C'est un mauvais film.	seh tuhN mo-veh feelm
It's a loser!	C'est un navet!	seh tuhN nah-veh
It's garbage!	C'est bidon!	seh bee-dohN
It's the same old thing!	C'est toujours la même chose!	seh too-zhoor lah mehm shohz
It's too violent!	C'est trop violent!	seh tro vee-oh-lahN

I Think...

Using the phrases you've learned, give your opinion of the following types of movies: love story, science fiction, horror, police film, mystery, and animated film.

At a Concert

A friend has invited you to the Opéra in Paris, but you feel a little hesistant about going. Although you're familiar with some French composers and their works (*Carmen*, by Bizet is your personal favorite), you're afraid you won't be able to hold up your end of the conversation. The names of the instruments in Table 18.7 should assist you in expressing your ideas.

Table 18.7 Musical Instruments

accordeon	l'accordéon	lah-kohr-day-ohN
cello	le violoncelle	luh vee-oh-lohN-sehl
clarinet	la clarinette	lah klah-ree-neht
drum	le tambour	luh tahN-boor
drums	la batterie	lah bah-tree
flute	la flûte	lah flewt
guitar	la guitare	lah gee-tahr
harp	la harpe	lah ahrp
horn	le cor	luh kohr
oboe	le hautbois	luh o-bwah
piano	le piano	luh pyah-no
piccolo	le piccolo	luh pee-koh-lo
saxophone	le saxophone	luh sahk-soh-fohn
trombone	le trombone	luh trohN-bohn
trumpet	la trompette	lah trohN-peht
violin	le violon	luh vee-oh-lohN

Jouer à vs. Jouer de

In English, we use the verb *to play* whether we are referring to the playing of an instrument or the playing of a sport. The French, however, make a distinction. The verb *jouer*

means to play. When followed by the preposition de + definite article (du, de la, de l', des) jouer refers to the playing of musical instruments:

Il joue du piano. eel zhoo dew pyah-no He plays the piano. Elle joue de la clarinette. *ehl zhoo duh lah klah-ree-neht* She plays the clarinet.

When referring to sports or to games (such as card or board games) *jouer* is followed by a + definite article (au, a + definite article (au, a + definite article):

Ils jouent au tennis. *eel zhoo o teh-nees* They play tennis.

Elles jouent aux cartes. *ehl zhoo o kahrt* They play cards.

How Well Do You Do Things?

Adverbs are often used to describe how well you do something, such as "he plays the cello beautifully" (in English most adverbs end in *ly*). In French, adverbs are used for the same purpose, and they generally end in *ment*.

Adverbs are formed by adding *ment* to the masculine, singular form of adjectives that end in a vowel. If the masculine form of the adjective ends in a consonant, first change it to the feminine form and then add *ment*. This works quite well as long as you look for the proper letter at the end of the adjective and remember the feminine forms. Tables 18.8 and 18.9 show you just how easy this is.

Table 18.8 Adverbs Formed from Masculine Adjectives

Masculine—Adj.	Adverb	Meaning
facile (fah-seel)	facilement (fah-seel-mahN)	easily
passionné (pah-syoh-nay)	passionnément (pah-syoh-nay- mahN)	enthusiastically
probable (proh-bahbl)	probablement (proh-bahbl-mahN)	probably
rapide (rah-peed)	rapidement (rah-peed-mahN)	rapidly, quickly
sincère (saN-sehr)	sincèrement (saN-sehr-mahN)	sincerely
vrai (vreh)	vraiment (vreh-mahN)	truly, really

Table 18.9 Adverbs Formed from Feminine Adjectives

Masculine—Adj.	Feminine—Adj.	Adverb	Meaning
lent (lahN)	lente (lahNt)	lentement (<i>lahNt-mahN</i>)	slowly
certain (sehr-taN)	certaine (sehr-tehn)	certainement (sehr-tehn-mahN)	certainly
Masculine—Adj.	Feminine—Adj.	Adverb	Meaning
seul (suhl)	seule (suhl)	seulement (suhl-mahN)	only
actif (ahk-teef)	active (ahk-teev)	activement (ahk- teev-mahN)	actively
complet (kohN-pleh)	complète (kohN-pleht)	complètement (kohN-pleht-mahN)	completely
continuel (kohN-tee-new-ehl)	continuelle (kohN-tee-new-ehl)	continuellement (kohN-tee-new-ehl-mahN)	continuously
doux (doo)	douce (doos)	doucement (doos-mahN)	gently
fier (fyehr)	fière (fyehr)	fièrement (fyehr-mahN)	proudly
franc (frahN)	franche (frahNsh)	franchement (frahNsh-mahN)	frankly
sérieux (say-ree-yuh)	sérieuse (say-ree-uhz)	sérieusement (say- ree-uhz-mahN)	seriously

Two irregular formations are:

Masculine—Adj.	Feminine—Adj.	Adverb	Meaning
bref (brehf)	brève (brehv)	brièvement (<i>bree-ehv-mahN</i>)	briefly
gentil (zhahN-tee)	gentille (zhahN-tee)	gentiment (<i>zhahN-tee-mahN</i>)	gently

Exceptions to the Rule

Life would be so easy if there were no exceptions to the rules. This, however, is not the case with French adverbs. Fortunately, the irregularities are easy to understand and should present no difficulties in adverb formation.

Some adverbs are formed by changing a silent e from the adjective to \acute{e} before the adverbial *ment* ending:

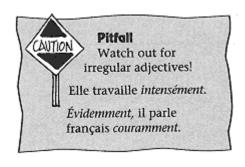
enorme (ay-nohrm)	énormément (ay-nohr-may-mahN)	enormously
intense (aN-tahNs)	intensément (aN-tahN-say-mahN)	intensely
précis (pray-see)	précisément (pray-see-zay-mahN)	precisely
profond (proh-fohN)	profondément (<i>proh-fohN-day-mahN</i>)	profoundly

Adjectives ending in ant and ent have adverbs ending in amment and emment respectively:

constant (kohN-stahN)	constamment (kohN-stah-mahN)	constantly
courant (koo-rahN)	couramment (koo-rah-mahN)	fluently
différent (<i>dee-fay-rahN</i>)	différemment (dee-fay-reh-mahN)	differently
évident (ay-vee-dahN)	évidemment (ay-vee-deh-mahN)	evidently
récent (ray-sahN)	récemment (ray-seh-mahN)	recently

Be careful with these adverbs that have distinct forms from adjectives:

Adjective	Adverb
bon (bohN)/good	bien (byaN)/well
mauvais (moh-veh)/bad	mal (mahl)/badly
meilleur (meh-yuhr)/better	mieux (myuh)/better
petit (puh-tee)/little	peu (puh)/little



Elle est petite et elle mange peu.

ehl eh puh-teet ay ehl mahNzh puh

She is little and she eats little.

Ils sont de bons musiciens et ils jouent bien de la guitare.

eel sohN duh bohN mew-zee-syaN ay eel zhoo byaN duh lah gee-tahr

They are good musicians and they play the guitar well.

Some adverbs and adverbial expressions are not formed from adjectives at all and, therefore, do not end in *ment*. Table 18.10 gives the most common adverbs that follow this rule. These familiar, high-frequency words are extremely useful in everyday conversation.

Table 18.10 Adverbs and Adverbial Expressions not Formed from Adjectives

alors	ah-lohrs	then
après	ah-preh	afterward
aussi	o-see	also, too
beaucoup	bo-koo	much
bientôt	byaN-to	soon
comme	kohm	as
d'habitude	dah-bee-tewd	usually, generally
déjà	day-zhah	already
encore	ahN-kohr	still, yet, again
enfin	ahN-faN	finally, at last
ensemble	ahN-sahNbl	together
ensuite	ahN-sweet	then, afterwards
ici	ee-see	here
là	lah	there
loin	lwaN	far
longtemps	lohN-tahN	a long time
maintenant	maNt-nahN	now
même	mehm	even
moins	mwaN	less
parfois	pahr-fwah	sometimes
plus	plew	more
près	preh	near
presque	prehsk	almost
puis	pwee	then
quelquefois	kehl-kuh-fwah	sometimes
si	see	so
souvent	soo-vahN	often

(table continued on next page)

(table continued from previous page)

tard	tahr	late
tôt	to	soon, early
toujours	too-zhoor	always, still
tout	too	quite, entirely
tout à coup	too tah koo	suddenly
tout à fait	too tah feh	entirely
tout de suite	toot sweet	immediately
très	treh	very
trop	tro	too much
vite	veet	quickly

Position of Adverbs

Adverbs are generally placed after the verb they modify. Sometimes, however, the position of the adverb is variable and is usually placed where we would logically put an English adverb.

D'habitude il joue bien au football.	Il joue très bien au football.	
dah-bee-tewd eel zhoo byaN o foot-bohl.	eel zhoo treh byaN o foot-ball	
Usually he play soccer well.	He plays soccer very well.	

How Well Do You Do?

How's your cooking? Can you carry a tune? Are you light on your feet or do you stomp on your partner's toes on the dance floor? We each perform according to our own individual abilities. Express how you feel you fare at these activities by using adverbs:

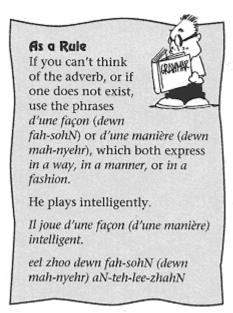
Example: parler anglais Je parle anglais couramment.

parler francais jouer du piano jouer au golf cuisiner (cook) penser (think) travailler voyager

chanter

danser

nager



The Least You Need to Know

- The verb *faire* is used to express participation in a sport.
- *Vouloir* and *pouvoir* + a verb infinitive can be used to propose, accept, and refuse invitations.
- Adverbs are formed by adding *ment* to many adjectives ending in a vowel.

PART 4 PROBLEMS

19 Dealing with a Bad Hair Day and Getting Other Personal Services	<u>247</u>
20 Is There a Doctor in the House?	<u>263</u>
21 Oops, I Forgot	<u>275</u>
22 I Have to Make an Important Phone Call	<u>287</u>
23 Where's the Nearest Post Office?	295



Chapter 19 Dealing with a Bad Hair Day and Getting Other Personal Services



In This Chapter

- > Personal services
- > Problems and solutions
- ➤ Using stress pronouns
- ➤ Making comparisons

You've been traveling and having a wonderful time. All of a sudden there is a problem that just can't wait: your roots have surfaced in record time, you've spilled mustard on your new white silk shirt, your contact lens has torn, you've broken a heel on your shoe, or your five-year-old has dropped your camera, smashing the lens. You're not home, and you're very hesitant about what to do. Ask the concierge of your hotel or consult *les pages jaunes (lay pahzh zhon)*, the yellow pages. Don't worry, the French have competent, expert technicians, and all you have to do is know what to say to get the job done. This chapter will make that task easy.

My Hair Needs Help, Now!

You're on vacation, you're feeling quite carefree and the sky's the limit. You pass by a salon and you're struck by a sudden whim to return home with a brand new look. Why not be daring? You're in Paris, the world-famous center of *haute couture* (high style and fashion). You want a more tantalizing "you" and this is the place to get it.

In the past, men went *chez le coiffeur* (to the barber's) while women were accustomed to going *au salon de beauté* (to the beauty parlor). Today these establishments have become more or less unisex with men and women demanding more or less the same services. To get what you want simply ask:

Could you give me...
Pourriez-vous me donner...
poo-ryay voo muh doh-nay

I would like...
Je voudrais...
zhuh voo-dreh

please s'il vous plaÎt seel voo pleh

Today's salons provide the services listed in Table 19.1

Table 19.1 Hair Care

a blunt cut	une coupe en carré	ewn koop ahN kah-ray
a coloring (vegetable)	une teinture (végétale)	ewn taN-tewr (vay-zhay-tahl)
a facial	un massage facial	uhN mah-sahzh fah-syahl
a haircut	une coupe de cheveux	ewn koop duh shuh-vuh
a manicure	une manucure	ewn mah-new-kewr
a pedicure	une pédicurie	ewn pay-dee-kew-ree
a permanent	une permanente	ewn pehr-mah-nahNt
a set	une mise en plis	ewn mee-zohN plee
a shampoo	un shampooing	uhN shahN-pwaN
a trim	une coupe	ewn koop
a waxing	une épilation	ewn ay-pee-lah-syohN
highlights	des reflets	day ruh-fleh
layers	une coupe dégradée	ewn koop day-grah-day

Table 19.2 gives you the phrases you need to get other services. Use the following phrase to preface your request:

Could you please...?
Pourriez-vous...s'il vous plaÎt?
poo-ryay voo...seel voo pleh

Table 19.2 Other Services

blow dry my hair me donner un brushing muh doh-nay uhN bruhsheeng curl my hair me friser les cheveux muh free-zay lay shuh-vuh shave my beard (my me raser la barbe (la muh rah-zay lah bahrb (lah mustache) moustache) moo-stahsh) straighten my hair me défriser les cheveux muh day-free-zay lay shuh-vuh me rafraÎchir la frange muh rah-freh-sheer lah trim my bangs frahNzh me rafraÎchir la barbe (la trim my beard (mustache, muh rah-freh-sheer lah bahrb sideburns) moustache, les pattes) (lah moo-stahsh, lay paht)

Expressing Your Preferences

It is hard enough getting the haircut and style you want when there is no language barrier—imagine the disasters that could befall your poor head in a foreign country? The following phrases will help you make your styling and coloring preferences clear.

Je préfère mes cheveux... zhuh pray-fehr may shuh-vuh I prefer my hair...

long	longs	lohN
medium	mi-longs	mee-lohN
short	courts	koor
wavy	frisés	free-zay
curly	bouclés	boo-klay
straight	raides (lissés)	rehd (lee-say)
auburn	auburn, châtain clair	oh-bewrn, shah-taN klehr
black	noir	nwahr
blond	blond	blohN
brunette	brun	bruhN
chestnut brown	châtain	shah-taN
red	roux	roo
a darker color	une teinte plus foncée	ewn taNt plew fohN-say

a lighter color

une teinte plus claire

ewn taNt plew klehr

the same color

la même couleur

lah mehm koo-luhr

Are you allergic to any products or specific chemicals? Are you sensitive to smells? Do you hate it when your hair feels like cardboard? If you don't like certain hair care products, don't be shy, tell the hairdresser:

Ne mettez pas de (d')... s'il vous plaÎt. nuh meh-tay pah duh ... seel voo pleh Don't put any...please

conditioner

après-shampooing shampooing démelant

ah-preh shahN-pwaN

shahN-pwaN day-muh-

lahN

gel

gel coiffant (m.)

zhehl kwah-fahN

hairspray

laque (f.)

lahk

lotion

lotion (f.)

loh-syohN

mousse

mousse coiffante (f.)

moos kwah-fahN

shampoo

shampooing (m.)

shahN-pwaN

Caltural Tidbits

Do you want to cover that gray with a natural looking color? Why not allow a student at L'Oréal headquarters in Clichy, a suburb of Paris, to work miracles on you? After all, it was Eugène Schueller, a Parisian hairdresser who, in the early 1900s, developed the first permanent hair color using an oxidation process. Needless to say, women who were unsatisfied with the results of crude dyes and herbal compounds were ecstatic. Mr. Schueller, elated with his success, continued to do extensive research in the hair care field, created many new products (shampoos, setting lotions, conditioners, mousse) and lauched the company that is today L'Oréal. If you're interested, why not pick up a copy of *La Coiffure de Paris*, a technical magazine that has become the professional hairdresser's bible in Europe?

I'm Having Problems

There are phrases that will come in handy when you are seeking certain services or are trying to have something repaired. Use the following phrases at the dry cleaner, the shoemaker, the optometrist, the jeweler, or the camera store.

At what time do you open? Vous fermez à quelle heure? voo zeh too-vehr ah kehl uhr

What days are you open? Closed? Vous êtes ouvert (vous fermez) quels jours? voo zeht oo-vehr (voo fehr-may) kehl zhoor

Can you fix it (them) today? Pouvez-vous le (la, l', les) réparer aujourd'hui? poo-vay voo luh (lah, lay) ray-pah-ray o-zhoordwee At what time do you close? Vous êtes ouvert à quelle heure? voo fehr-may ah kehl uhr

Can you fix... for me? Pouvez-vous me réparer...? poo-vay voo muh ray-pah-ray

May I have a receipt? Puis-je avoir un reçu? pweezh ah-vwahr uhN ruh-sew

Can you fix it (them) temporarily (while I wait)? Pouvez-vous le (la, l', les) réparer provisoirement (pendant que j'attends)? poo-vay voo luh (lah, lay) ray-pah-ray proh-vee-zwahr-mahN (pahN-dahN kuh zhah-tahN)

At the Dry Cleaner's—à la Teinturerie

You've unpacked. Your blue pants look like you slept in them and your tan jacket has an ugly stain on the sleeve that you hadn't noticed when you packed it. Don't fret. Your stains, spots, tears, and wrinkles can be taken care of if you know how to explain your problem and ask for the necessary service.

What's the problem? Quel est le problème? kehl eh luh proh-blehm There is (are)...

Il y a...

eel yah

kehl eh luh proh-blehm

un trou

uhN troo

a hole

a missing button

un bouton qui manque

uhN boo-tohN kee mahNk

a spot

une tache

ewn tahsh

a tear

une déchirure

ewn day-shee-rewr

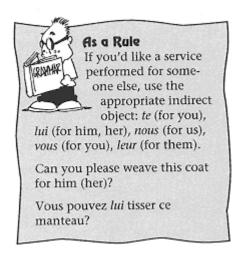
Caltaral Tidbits

Don't expect to find as many laundromats in France as in the United States.

And don't expect the quick same-day service that has spoiled so many of us.

Although French laundries are very good, they are slow. Plan on waiting a few days to get your stains removed and your clothes cleaned. If you're lucky, in big cities you might find a dry cleaner who can have your laundry ready in a day. Your best bet is to travel with as many permanent press clothes as possible. You may do your wash in the sink. Enjoy the bidet, but it's definitely not for washing your clothes.

Now that you've explained the problem, state what you'd like done about it:



Can you (dry) clean this (these)...for me? Vous pouvez me nettoyer (à sec) ce (cette, cet, ces)...? voo poo-vay muh neh-twah-yay ah sehk suh (seht, seht, say)...

Can you please mend this (these)...for me? Vous pouvez me faire recoudre ce (cette, cet, ces)...? voo poo-vay muh fehr ruh-koodr suh (seht, seht, say)...

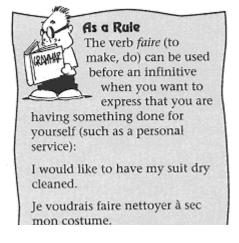
Can you please press this (these)...for me? Vous pouvez me repasser (réparer) ce (cette, cet, ces)...? voo poo-vay muh ruh-pah-say (ray-pah-ray) suh (seht, seht, say)

Can you please starch this (these)...for me? Vous pouvez m'amidonner ce (cette, cet, ces)...? voo poo-vay mah-mee-doh-nay suh (seht, seht, say)...

Do you do invisible mending? Vous faites le stoppage? voo feht luh stoh-pahzh

Can you please weave this (these)...for me? Vous pouvez me tisser ce (cette, cet, ces)...? voo poo-vay muh tee-say suh (seht, seht, say)...

At the Laundry—à la Blanchisserie or à la Laverie Automatique



zhuh voo-dreh fehr neh-twah-yay ah sehk mohN kohs-tewm

If your laundry has piled up and you don't mind doing it yourself, you might try to seek out a laundromat. Use the following phrases to get the information you need.

I have a lot of dirty laundry. J'ai beaucoup de lessive. *zhay bo-koo duh leh-seev*

I'd like to wash my clothes.
Je voudrais laver mes vêtements.

zhuh voo-dreh lah-vay may veht-mahN

I'd like to have my clothes washed. Je voudrais faire laver mes vêtements. zhuh voo-dreh fehr lah-vay may veht-mahN So you're embarrassed to have anyone see your dirty laundry. Or perhaps you're afraid that your beautiful new silk shirt will get ruined by an amateur. If you want to do the job yourself, the following phrases might serve you well:

Is there a free washing machine (dryer)? Y a-t-il une machine à laver (un séchoir) libre? ee ah-tee ewn mah-sheen ah lah-vay (uhN saysh-wahr) leebr

Where can I buy soap powder? Où puis-je acheter de la lessive en poudre? oo pweezh ahsh-tay duh lah leh-seev ahN poodr

At the Shoemaker's—Chez le Cordonnier

Let's say that you've walked so much that you've worn your soles down, or you've broken a shoelace on your dress shoes, or perhaps you would just like a shine. The following phrases will help you describe your problem.

Can you repair ... for me? Pouvez-vous me réparer ...? poo-vay voo muh ray-pah-ray

these shoes, these boots, this heel, this sole ces chaussures, ces bottes, ce talon, cette semelle say sho-sewr, say boht, suh tah-lohN, seht suh-mehl

Do you sell shoelaces? Vendez-vous des lacets? vahN-day-voo day lah-seh?

I'd like a shoe shine. Je voudrais un cirage. zhuh voo-dreh zuhN see-rage

I Need These Shoes

You've got an unexpected, important business meeting to attend and your walking shoes are inappropriate attire. Your dress shoes are in need of repair and you need them in a hurry. What service does this shoemaker provide?

CV, CORDONNERIE, VARTAN

Prend et Livre à domicile

83, r. de Longchamp

765016 PARIS

At the Optometrist's—Chez l'Opticien

What could be more annoying than losing or tearing a contact lens, or breaking or losing a pair of glasses while away from home? For those of us who depend on these optical necessities the following phrases could one day prove useful.

Can you repair these glasses for me? Pouvez-vous me réparer ces lunettes? poo-vay voo muh ray-pah-ray say lew-neht The lens (the frame) is broken. Le verre (La monture) est cassé(e). Luh vehr (lah mohN-tewr) eh kah-say

Can you replace this contact lens? Pouvez-vous remplacer cette lentille (ce verre) de contact? poo-vay voo rahN-plah-say seht lahN-tee-y (suh vehr) duh kohN-tahkt

Do you have progressive lenses? Avez-vous des verres progressifs? ah-vay-voo day vehr proh-greh-seef

Do you sell sunglasses? Vendez-vous des lunettes de soleil? vahN-day voo day lew-neht duh soh-lehy

Caltural Tidbits

Varilux, or progressive eyeglass lenses, are now being used by many individuals to replace bifocals. These lenses, developed and perfected in France, contain several different increasing or decreasing strength presciptions in just one lens. They allow near-sighted and far-sighted alike to have excellent near, mid-range, and distant vision without having to look through annoying lines that cut across the visual field.

I Need Them Now

Individuals with very poor vision may have eyeglasses with lenses as thick as coke bottles, that distort the size and shape of their eyes. And because of the strength of their prescription, these same people may have trouble finding replacement lenses in an emergency. What two services are being offered below?

OPTIQUE, ANTOINE

S.O.S. LUNETTES, EN 1 HEURE, RENSEIGNEZ-VOUS, SPÉCIAL MYOPES

verres, de fortes correction, ne déformant, plus le visage

37 bd St Germain, 75005 PARIS

At the Jeweler's—Chez le Bijoutier

If your watch has stopped, or isn't working as it should, you might find it necessary to have it repaired before returning home:

Can you repair this watch? Pouvez-vous réparer cette montre? poo-vay voo ray-pah-ray seht mohNtr My watch doesn't work. Ma montre ne marche pas. mah mohNtr nuh mahrsh pah

My watch is fast (slow).

Ma montre avance (retarde).

ma mohNtr ah-vahNs (ruh-tahrd)

Do you sell bands (batteries)? Vendez-vous des bandes (des piles)? vahN-day voo day bahnd (day peel)

It's My Watch

You have to meet a friend at a specific time. You look at your watch and realize that it isn't working properly. You pass by a jewelry store and decide to stop in for a quick repair. Explain your problem and the service you want.

At the Camera Shop—au Magasin de Photographie

For many people, a vacation is not a vacation unless they capture it on film. If you need to visit a camera shop or film store in a French speaking country, the following words and phrases will come in handy.

un appareil-photo uhN nah-pah-rahy foh-to

a camera

a video camera un appareil vidéo *uhN nah-pah-rahy vee-day-o*

If you have special needs, you might ask:

Do you sell rolls of 20 (36) exposure film in color (black and white)? Vendez-vous des pellicules de vingt (trente-six) en couleur (noir et blanc)? vahN-day voo day peh-lee-kewl duh vaN (trahNt-sees) ahN koo-luhr (nwahr ay blahN)

Do you sell film for slides? Vendez-vous des pellicules pour diapositives? vahN-day voo day peh-lee-kewl poor dee-ah-poh-zee-teev

I would like to have this film developed. Je voudrais faire développer ce film. zhuh voo-dreh fehr day-vloh-pay suh feelm

I Need a New Camera

Are you dissatisfied with the pictures you've been taking? Perhaps you just want something a bit more modern that's easier to use. What services would you expect to receive at this photo store supply?

PHOTO-EXPERT, TOUTES LES GRANDES MARQUES

Vente-Achat-Echange, Réparation

Vente au plus bas prix, Achat au plus haut cours

Other Services

In addition to the shoemaker, the camera store, and the hairdresser, you may need other special services from time to time. For instance, you may need to find your consulate to report a lost passport. Or perhaps your handbag has been stolen and you'd like to file a police report. You may even want a translator to make sure you don't get into deeper trouble. The following phrases should help.

Where is... the police station?

where is... le commissariat de police?

Où est... luh koh-mee-sah-ryah duh poh-lees

the American consulate? the American embassy? le consulat américain? l'ambassade américaine?

luh kohN-sew-lah ah-may-ree-kaN lahN-bah-sahd ah-may-ree-kehn

I lost... my passport.
J'ai perdu... mon passeport.
zhay pehr-dew mohN pahs-pohr

my wallet. Help me, please.

mon portefeuille. Aidez-moi, s'il vous plaÎt. mohN pohr-tuh-fuhy eh-day mwah seel voo pleh

I need an interpreter.

Does anyone here speak English?

Il me faut un interprète.

Y a-t-il quelqu'un qui parle anglais?

eel muh fo tuhN naN-tehr-preht

ee ah teel kehl kuhN kee pahrl ahN-gleh

More Stress

Stress pronouns are so-named because you will use them when you need to emphasize a certain fact. Stress pronouns may highlight or replace certain nouns or pronouns and they are used after prepositions. This concept sounds more confusing than it is. Table 19.3 shows subject pronouns with their corresponding stress pronouns.

Table 19.3 Stress Pronouns

Singular			Plural		
subject	stress pronoun	meaning	subject	stress pronoun	meaning
(je)	moi (mwah)	I, me	(nous)	nous (noo)	we, us
(tu)	toi (twah)	you (fam.)	(vous)	vous (voo)	you (pl. pol.)
(il)	lui (lwee)	he, him	(ils)	eux (uh)	they, them
(elle)	elle (ehl)	she, her	(elles)	elles (ehl)	they, them
(on)	soi (soi)	oneself			

Using Stress Pronouns

Stress pronouns can be used in situations where you want to emphasize the subject.

Moi, je veux parler au propriétaire. *mwah zhuh vuh pahr-lay o proh-pree-ay-tehr* Me, I want to speak to the owner. Lui, il a fait une faute. lwee eel ah feh tewn foht He made a mistake.

Stress pronouns are used after $ce + \hat{e}tre$ (it is):

Qui est-ce? C'est moi. kee ehs? seh mwah Who is it? It is I C'est lui qui répare les montres. seh lwee kee ray-pahr lay mohNtr He (It is he who) repairs watches.

Stress pronouns are used when the pronoun has no verb:

Qui est la propriétaire? Elle. kee eh lah proh-pree-ay-tehr ehl Who is the owner? She (is).

Stress pronouns are used in compound subjects:

Anne et eux vont chez le coiffeur. *ahn ay uh vohN shay luh kwah-fuhr* Anne and they are going to the hairdresser.

If one of the stress pronouns is moi, the subject pronoun nous is used in summary (because someone + me = we) but does not have to appear in the sentence:

Henri et moi, nous allons chez l'opticien. Henri et moi allons chez l'opticien. Henry and I go to the optometrist. If one of the stress pronouns is *toi*, the subject *vous* is used in summary (because *someone* + *you* [singular] = you [plural]) but does not have to appear in the sentence:

Guy et toi, vous allez chez le cordonnier? Guy et toi allez chez le cordonnier. Guy and you go to the shoemaker.

Stress pronouns are used after a preposition when referring to a person or persons:

Je vais chez toi.

zhuh veh shay twah

I'm going to your house.

Ne pars pas sans lui. nuh pahr pah sahN lwee Don't leave without him.

Stress pronouns are used after certain verbs that do not use a direct object:

avoir affaire à	ah-vwahr ah-fehr ah	to have business with
être à	ehtr ah	to belong to
penser à	pahN-say ah	to think about (of)
se fier à	suh fee-ay ah	to trust
s'intéresser à	saN-tay-reh-say ah	to be interested in

J'ai affaire à lui. zhay ah-fehr ah lwee I have business with him. Cette montre est à moi. seht mohNtr eh tah mwah That watch is mine.

Relieve My Stress

If you want to speak like a native, make sure that you use stress pronouns correctly. Here are some examples of the different types of sentences requiring them. Fill in the appropriate pronoun:

1. (us) Il a affaire à
2. (he, I)etallons à l'ambassade.
3. (you fam.), tu vas chez le coiffeur?
4. (she), elle répare bien les vêtements.
5. (they masc.) Je ne peux pas partir sans
6. (you pol.) C'estqui allez m'accompagner.

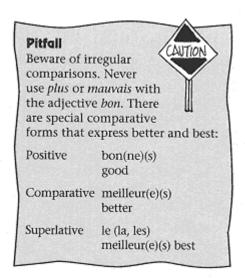
Comparison Shopping



Which shop offers the least expensive merchandise? Which merchant is the most honest? Who is the most reliable? When shopping for goods or services, we often compare cost, reputation, and the goods or services themselves before making a choice. The following table gives you the phrases and adjectives you need when making comparisons.

Table 19.4 Comparison of Adjectives—Inequality

Positive	honnête (oh-neht)	honest
Comparative	plus honnête (<i>plew zoh-neht</i>), moins honnête (<i>mwaN zoh-neht</i>)	more honest, less honest
Superlative	le (la, les) plus honnête(s), le (la, les) moins honnête(s)	the most honest, the least honest



Que may or may not be used after the comparative. When used, que expresses than. Que becomes qu' before a vowel or vowel sound.

Qui est plus charmant(e)?

Roger est plus charmant (que Lucien).

Sylvie est plus chamante (qu'Anne).

The preposition de + definite article (du, de la, de l', des) may be used to express in (of) the.

Ce cordonnier est honnête.

Ce cordonnier est plus honnête que lui.

Ce cordonnier est le plus honnête (de la ville).

Ces coiffeuses sont aimables.

Ces coiffeuses sont les plus aimables.

Ces coiffeuses sont les moins aimables (du salon).

When I prepare my special recipe for French pot roast, everyone gathers around the table in eager anticipation. My son Eric eats the slowest and savors every morsel. My husband eats with gusto. But my son Michael, he eats the fastest of all. His reasoning is: "More for me!" Whether it's eating, working, or running, the different ways in which people do things may be compared. Table 19.5 shows how to make comparisons using adverbs.

Table 19.5 Comparison of Adverbs—Inequality

Positive rapidement rah-peed-mahN rapidly

Comparative plus rapidement, plew rah-peed-mahN, more rapidly, mwaN moins rapidement rah-peed-mahN

less rapidly

Superlative le plus rapidement, le the most rapidly, the

moins rapidement least rapidly



groupe.

You've spent the day visiting museums in Paris. The Louvre is vast and contains treasures from antiquity, while the Picasso museum is very modern. Did you find these museums equally appealing, or did you prefer one over the other? Did you spend equal amounts of time in each, or did one visit last longer than the other? If everything were equal, then you may express this equality by using:

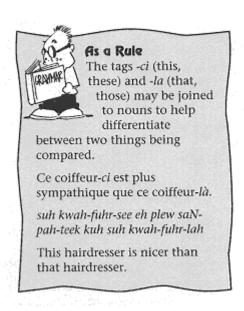
aussi + adjective or adverb + *que*

(as...as)

Il est aussi charmant qu'eux. eel eh to-see shahr-mahN kuh He is as charming as they.

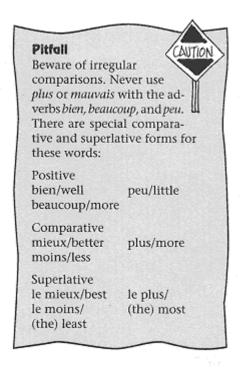
Elle travaille aussi dur que nous. ehl trah-vahy o-see dewr kuh noo She works as hard as we do.

Make a Comparison



How do you compare to those you know? Are you shorter? Thinner? More charming? Do you dance better? Work more seriously? Listen more patiently? Use what you've learned above to compare yourself to friends or family members.

The Least You Need to Know



- Your problems can be solved and you can get the services you need in a foreign country with a few simple key phrases.
- Stress pronouns are used for emphasis after *c'est* and *ce sont*, in compound subjects, after prepositions and certain verbs, or alone when there is no verb.
- Use *plus* (more) or *moins* (less) before adjectives or adverbs to make comparions or state the superlative.
- Use *aussi* (as) before adjectives and adverbs to express that things are equal.

Chapter 20 Is There a Doctor in the House?



In This Chapter

- > Your body
- Symptoms, complaints, and illnesses
- ➤ Expressing how long
- ➤ All about dire (to say, tell)
- ➤ How to use reflexive verbs

In the last chapter you learned how to take care of minor problems and repairs. With just a few simple sentences you can readily deal with life's petty annoyances. In this chapter, you'll learn the key words and phrases you'll need should you become sick while abroad.

Falling ill while you're away from home is hard enough, and the situation is even tougher if you can't communicate what is wrong. In this chapter you will learn how to explain your ailments and how long you've been experiencing the symptoms.

Where Does It Hurt?

I feel especially well-suited to writing this chapter, since our family seems to have spent an inordinate amount of time in foreign hospitals while we were supposed to be on vacation! For instance, one year my uncle arrived in France for a holiday only to be hit with a gall bladder attack. He spent the rest of his vacation flat on his back recovering from surgery for gallstones. Or take my son, who while vacationing in the Dominican Republic, was rushed to a hospital after he smashed his tooth against a toilet bowl. And then there was the year that my husband and I were nearly leveled by jet lag while backpacking through Europe. After going without sleep for 10 days we finally got sleeping suppositories from a Parisian doctor. But by the end of our trip, I wound up in a hospital in Leeds, England, with severe gastroenteritis.

While I hope your luck isn't like ours, it pays to be prepared if illness strikes. To begin with, familiarize yourself with the parts of the body in Table 20.1.

Table 20.1 Parts of the Body

ankle	la cheville	lah shuh-vee-y
arm	le bras	luh brah
back	le dos	luh do
body	le corps	luh koor
brain	le cerveau, la cervelle	luh sehr-vo, lah sehr-vehl
chest	la poitrine	lah pwah-treen
ear	l'oreille (f.)	loh-rehy
eye	l'oeil (m.)	luhy
eyes	les yeux	lay zyuh
face	la figure, le visage	lah fee-gewr, luh vee-zahzh
finger	le doigt	luh dwah
foot	le pied	luh pyay
hand	la main	lah maN
head	la tête	lah teht
heart	le coeur	luh kuhr
knee	le genou	luh zhuh-noo
leg	la jambe	lah zhahNb
mouth	la bouche	lah boosh

(table continued on next page)

(table continued from previous page)

nail l'ongle (m.) lohNgl neck le cou luh koo nose le nez luh nay skin la peau lah po shoulder l'épaule lay-pohl spine l'épine dorsale, la colonne lay-peen dohr-sahl, lah koh-lohn vehr-tayvertébrale brahlstomach l'estomac (m.), le ventre leh-stoh-mah, lun vahNtr throat la gorge lah gohrzh l'orteil (m.) toe lohr-tehy

la langue lah lahNg

tooth la dent lah dahN

wrist le poignet *luh pwah-nyeh*

You Give Me a Pain in the...

As a Rale

tongue

Remember that when you say what ails you or anyone else, you must conjugate the verb avoir so that it agrees with the subject. Although the French use avoir to express what's bothering them, our English may not include the word have.

Elle a mal aux yeux. Her eyes hurt.

If you have to go to the dentist, use the expression: avoir mal aux dents (to have a toothache) or avoir une rage (ewn rahzh) de dents (to have a very bad toothache).

J'ai mal aux dents. I've got a toothache. Do you want to avoid a trip to the doctor while on vacation? The soundest piece of advice anyone can give you is, if you don't have a cast-iron stomach, don't drink the tap water when you travel. But let's say you forgot this warning and ate salad greens that were washed with tap water. Or, you ordered a drink on the rocks, ignorant of the future gastrointestinal effects of the ice cubes. You've spent too much time in *les toilettes* and now you find it necessary to go to the doctor. The obvious first question will be: "What's the matter with you? Qu'est-ce que vous avez (*kehs-kuh voo zah-vay*)?" To say what hurts or bothers you, the expression avoir mal à + definite article is used:

J'ai mal au ventre. zhay mahl o vahNtr I have a stomach ache.

Ils ont mal aux pieds. *eel zohN mahl o pyay* Their feet hurt.



Another way of talking about your symptoms is to use the expression *faire mal* \grave{a} —to hurt (which requires an indirect object for \grave{a} + person). Use the appropriate indirect object pronoun to refer to those who might be in pain (*me* [to me], *te* [to you], *lui* [to him/her], *nous* [to us], *vous* [to you], *leur* [to them]). Remember, too, to use the correct form of the possessive adjective that refers to the person in question (*mon, ma, mes; ton, ta, tes; son, sa, ses; notre, nos; votre, vos; leur, leurs*).

Mon ventre me fait mal.

Ses pieds lui font mal.

mohN vahNtr muh feh mahl sa

say pyay lwee fohN mahl

My stomach hurts (me).

His (Her) feet hurt (him, her).

Let's say that your symptoms are more specific than a vague ache or pain. Table 20.2 gives a list of possible symptoms, which will come in handy if you need to describe a problem. Use the phrase *J'ai* (zhay)—*I have*—to preface your complaint.

Table 20.2 Other Symptoms

abscess	un abscès	uhN nahb-seh
blister	une ampoule	ewn nahN-pool
broken bone	une fracture	ewn frahk-tewr
bruise	une contusion	ewn kohN-tew-zyohN
bump	une bosse	ewn bohs
burn	une brûlure	ewn brew-lewr
chills	des frissons	day free-sohN
cough	une toux	ewn too
cramps	des crampes	day krahNp
diarrhea	de la diarrhée	dun lah dee-ah-ray
fever	de la fièvre	duh lah fyehvr
indigestion	une indigestion	ewn naN-dee-zhehs-tyohN
lump	une grosseur	ewn groh-sewr
migraine	une migraine	ewn mee-grehn
pain	une douleur	ewn doo-luhr



(table continued from previous page)

rash une éruption *ewn nay-rewp-syohN*

sprain une foulure ewn foo-lewr

swelling une enflure ewn nahN-flewr

wound une blessure ewn bleh-sewr

Other useful phrases include:

J'éternue. zay-tehr-new

I'm coughing.

Je tousse.

zhuh toos

I'm sneezing.

Je saigne. *zhuh seh-nyuh* I'm bleeding.

Je suis constipé(e). *zhuh swee kohN-stee-pay*

I'm constipated.

J'ai des nausées. zhay day no-zay I'm nauseous.

J'ai du mal à dormir. zhay dew mahl ah dohr-

meer

I have trouble sleeping.

Je me sens mal. zhuh muh sahN mahl I feel bad.

J'ai mal partout. zhay mahl pahr-too I hurt everywhere.

Je n'en peux plus.

zhuh nahN puh plew
I'm exhausted

I Don't Feel So Hot

Now use all that you've learned so far to describe your symptoms and complaints to a doctor. Pretend you have flulike symptoms, an allergy, a sprained ankle, and finally a migraine.

This Is What You Have

Obviously, you won't be the only one doing the talking when you visit the doctor. You will also be asked to fill out forms, tell about any medications you are taking, and answer other questions about your symptoms and general health. The doctor or nurse may ask you:

Avez-vous subi (eu)...? ah-vay voo sew-bee(ew) Have you had...? Souffrez-vous de (d')...? soo-fray voo duh...
Do you suffer from...?

allergic reaction une réaction allergique ewn ray-ahk-syohN ah-lehr-zheek

angina une angine ewn nahN-zheen

appendicitis l'appendicite (f.) lah-pahN-dee-seet

asthma l'asthme (m.) lahz-muh

bronchitis la bronchite lah brohN-sheet

cancer le cancer luh kahN-sehr

cold un rhume *uhN rewm*

diabetes le diabète luh dee-ah-beht

dizziness le vertige luh vehr-teezh

dysentery la dysenterie lah dee-sahN-tree

exhaustion l'épuisement (m.) lay-pweez-mahN

flu la grippe lah greep

gout la goutte lah goot

heart attack une crise cardiaque ewn kreez kahr-dyahk

hepatitis l'hépatite lay-pah-teet

measles la rougeole lah roo-zhohl

mumps les oreillons (m.) lay zoh-reh-yohN

pneumonia la pneumonie lah pnuh-moh-nee

polio la poliomyélite lah poh-lyoh-myay-leet

smallpox la variole lah vah-ryohl

stroke une attaque d'apoplexie ewn nah-tahk dah-poh-plehk-see

sunstroke une insolation *ewn naN-soh-lah-syohN*

tetanus le tétanos luh tay-tah-no

tuberculosis la tuberculose lah tew-behr-kew-lohz

How Long Have You Felt This Way?



Your doctor will probably ask how long you've been experiencing your symptoms. The phrases in Table 20.4 suggest the number of ways you may hear the question posed and the ways in which to answer the question. The phrases vary in difficulty but they all mean the same thing. If you need to ask *how long*, the first expression is the easiest one to use.

Table 20.3 How Long Have Your Symptoms Lasted?

Question		Answer	
Depuis quand (duh-pwee kahN)	Since when	Depuis (duh-pwee) since	
Depuis combien de temps (<i>duh-pwee kohN-byaN duh tahN</i>)	How long has (have)been	Depuis (duh-pwee) for	
Combien de temps y a-t-il que (kohN-byaN duh tahN ee ah-teel kuh)	How long has (have)been	Il y a + time + que for $(eel\ yah + time + kuh)$	
Ca fait combien de temps que (sah feh kohN-byaN duh tahN kuh)	How long has (have)been	Ca fait + time + que for (sah feh + time + kuh), Voilà + time + que (vwah-lah + time + que)	
Depuis combien de temps souffre duh-pwee kohN-byaN duh tahN so How long have you been sufferin	Depuis deux jours. duh-pwee duh zhoor For two days.		
Depuis quand souffrez-vous? duh-pwee kahN soo-fray voo Since when have you been suffer	Depuis hier. duh-pwee yehr Since yesterday.		
Combien de temps y a-t-il que vous souffrez? <i>kohN-byaN duh tahN ee ah-teel kuh voo soo-fray</i> How long have you been suffering?		Il y a un jour. eel yah uhN zhoor For one day.	
Ca fait combien de temps que vous souffrez?		Ca fait une semaine. / Voilà une semaine.	
sah feh kohN-byaN duh tahN kuh voo soo-fray		sah feh tewn suh-mehn / vwah-lah ewn suh-mehn	
How long have you been suffering?		It's been a week. / For a week.	

I'm Suffering

Now use all the variations to explain how long you've been suffering. Talk about a cough you've had for two weeks, a headache that has hung on for three days, or the stomach ache that has been bugging you for nearly a month.


Tell the Truth

What do you say when someone asks how you are? Do you say that you are fine or do you describe every little ache and pain you've been experiencing? When you want to express what you say or tell someone, use the irregular verb *dire* (to tell, say) in Table 20.4:

Table 20.4 The verb dire (to say, tell)

je dis	zhuh dee	I say, tell
tu dis	tew dee	you say, tell
il, elle, on dit	eel (ehl, ohN) dee	he (she, one) says, tells
nous disons	noo dee-zohN	we say, tell
vous dites	voo deet	you say, tell
ils, elles disent	eel (ehl) deez	they say, tell

What Are You Doing to Yourself?



If you want to express how you feel, you can use the irregular verb *se sentir*. As you can see, *se sentir* is not just an ordinary verb because it has a special pronoun before it. This pronoun, which can act as either a direct or indirect object pronoun, is called a reflexive pronoun. A reflexive pronoun shows that the subject is performing an action upon itself. The subject and the reflexive pronoun refer to the same person(s) or thing(s): *She* hurt *herself*. *They* enjoy *themselves*. Sometimes, as with the verb *se sentir*, it is unclear from the English, that the verb is reflexive. Table 20.6 demonstrates how to conjugate a reflexive verb using the correct reflexive pronouns:

Table 20.5 The verb se sentir (to feel)

je **me** sens zhuh muh sahN I feel

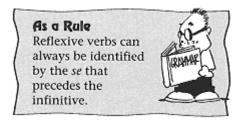
tu te sens tew tuh sahN you feel

eel, ehl, ohN suh sahN he, she, one feels il, elle, on **se** sent

noo noo sahN-tohN we feel nous nous sentons

vous vous sentez voo voo sahN-tay you feel

eel. ehl suh sahNt they feel ils, elles se sentent



Now you can express how you feel:

I feel bad. I feel well. Je me sens mal. Je me sens bien.

zhuh muh sahN byaN

I feel better. I feel worse. Je me sens mieux. Je me sens pire. zhuh muh sahN myuh zhuh muh sahN peer

Now you're on your way out the door, but not before paying the bill (sa note—sah noht) and asking the following question:

May I please have a receipt for my medical insurance?

Puis-je avoir une quittance pour mon assurance maladie, s'il vous plaIt?

zhuh muh sahN mahl

pweezh ah-vwahr ewn kee-tahNs poor mohN nah-sew-rahNs mah-lah-dee seel voo pleh?

Reflexive or Not?

Of course you know the feeling of returning home from a trip with a suitcase packed with gifts for family members and friends. But do you treat yourself right, too? Do you cast aside all financial concerns and treat yourself to that special souvenir you wanted? In French, when you perfom an action *upon* or *for* yourself, that action (verb) is reflexive and requires a reflexive pronoun. In many instances, you can use the same verb, without the reflexive pronoun and perform the action *upon* or *for* someone else. In these cases, an object pronoun (direct or indirect) is used.

> Je lave mon chien. Je le lave.

Je *me* lave.

I wash myself. I wash my dog. I wash him. In the last example, the direct object pronoun *le* expresses *him*.

J'achète un sac à Anne. Je lui achète un Je *m'*achète un sac.

sac.

I buy myself a bag. I buy a bag for Ann. I buy (for) her a

bag.

In the last example, the indirect object pronoun lui expresses for her.

There are some verbs that are usually or always used reflexively. Table 20.7 provides a list of the most common reflexive verbs:

Table 20.6 Common Reflexive Verbs

s'appeler*	sah-play	to be named, called
s'approcher de	sah-proh-shay duh	to approach
s'arrêter de	sah-ruh-tay duh	to stop
se baigner	suh beh-nyay	to bathe
se blesser	suh bleh-say	to hurt oneself
se brosser	suh broh-say	to brush
se casser	suh kah-say	to break
se coiffer	suh kwah-fay	to do one's hair
se coucher	suh koo-shay	to go to bed
se demander	suh duh-mahN-day	to wonder
se dépêcher	suh day-peh-shay	to hurry
se déshabiller	suh day-zah-bee-yay	to undress
s'endormir	sahN-dohr-meer	to go to sleep
se fâcher (contre)	suh fah-shay kohNtr	to get angry (with)
s'habiller	sah-bee-yay	to dress
s'inquiéter de*	saN-kee-ay-tay duh	to worry about
se laver	suh lah-vay	to wash
se lever*	suh luh-vay	to get up
se maquiller	suh mah-kee-yay	to apply make-up
se mettre à	suh mehtr ah	to begin
s'occuper de	soh-kew-pay duh	to take care of
se peigner	suh peh-nyay	to comb

(table continued on next page)

(table continued from previous page)

se promener*	suh proh-mnay	to take a walk
se rappeler*	suh rah-play	to recall
se raser	suh rah-zay	to shave
se reposer	suh ruh-poh-zay	to rest
se réveiller	suh ray-veh-yay	to wake up
se tromper	suh trohN-pay	to make a mistake

^{*} These verbs all have spelling changes and must be conjugated accordingly. Refer back to Chapter 12.

Suppose you are telling someone all the things you do in the morning to prepare yourself for work or school. You might say: "I brush my teeth. I shave my mustache. I wash my hair." Since you use the word my, you don't have to finish the sentence with "for myself." It's understood. In French, however, the opposite is done. The reflexive pronoun *me* (for myself) is used. It then becomes unnecessary to use the possessive adjective *my* (*mon*, *ma*, *mes*) when referring to parts of the body, since the action is obviously being performed on the subject. And so, the definite article is used instead.

Je me brosse les dents. *zhuh muh brohs lay dahN* I brush my teeth.

Il se rase la barbe. eel suh rahz lah bahrb
He shaves his beard.

Position of the Reflexive Pronoun

No matter what language you study, it is not uncommon to find that word orders differ from one language to the next. In English, we generally put reflexive pronouns after verbs. You might tell a friend: "I always look at myself in the mirror before I go out." In French, this is not the case. The reflexive pronoun is placed in the same position as the other pronouns you have studied (direct, indirect, y and en)—that is, before the verb to which their meaning is tied (usually the conjugated verb). When there are two verbs, the pronoun is placed before the infinitive.

Je ne *me lave* pas. Je vais *me* laver. Ne *te* lave pas!

In an affirmative command, reflexive pronouns change position and are placed immediately after the verb and are joined to it by a hyphen. *Te* becomes *toi* when it follows the verb:

Lavez-vous!

Using Reflexive Verbs

Use what you've learned so far to describe all the things you do before leaving the house in the morning. (*Je me lave.*) Then, talk about the things you do before going to bed at night. (*Je vais me laver.*)

Commanding Reflexively

You're traveling in a group and sharing a room with a few friends. You're all getting ready to go out on the town. Practice using reflexives by telling a friend (and then a group of friends) to do and not to do the following: take bath, hurry up, shave, get dressed, brush teeth, have fun.

Example: brush hair

Brosse-toi les cheveux! Ne te brosse pas les cheveux!

Brossez-vous les cheveux! Ne vous brossez pas les cheveux!

The Least You Need to Know

- If you fall ill in another country, at the very least you'll be able to tell the doctor where you hurt.
- To express *how long* something has lasted use *depuis quand..., depuis combien de temps..., combien de temps y a-t-il que...,* or *ca fait combien de temps que....*
- Reflexive verbs, identified by the reflexive pronouns that accompany them, are used to show that the subject is acting upon itself.

Chapter 21 Oops, I Forgot...



In This Chapter

- ➤ Drugstore and medical items—large and small
- ➤ All about venir (to come)
- > Speaking in the past

Chapter 20 helped express how you feel. You learned to communicate your good health as well as your aches and pains, signs and symptoms, and complaints and problems. Whether you just need a few aspirins or a prescription drug to help you feel like your good old self again, you'll want to take a trip to the drugstore. When you get there, you'll be amazed at all the other things you can purchase.

On the last trip we took, both my husband and I forgot to pack our toothbrushes, toothpaste, and a hair brush. Imagine our dismay when we realized our blunder. However, we laughed it off and simply went to the nearest drugstore. In France, we had the choice of going to *une pharmacie (ewn fahr-mah-see)*, *une droguerie (ewn drohg-ree)*, or *un drugstore (uhN druhg-stohr)*. Confused? Don't worry, this chapter will guide you to the correct spot where you can find all of your toiletry needs as well as any medication you need to take. In addition, you'll also learn how to express yourself in the past tense.

From Finding Drugs to Finding Toothpaste

Whether you are trying to obtain medication or a bottle of shampoo, you want to be sure you're in the right place in France.

A *pharmacie*, which is easily identified by a green cross above the door, sells presciption drugs, over-the-counter medications, items intended for personal hygiene, and some cosmetics. If the pharmacy is closed, there will usually be a sign on the door telling customers where they can locate a neighboring pharmacy that is open all night *(une pharmacie de garde)*.

A *droguerie* sells chemical products, paints, household cleansers and accessories (mops, brooms, buckets), and some hygiene and beauty products, but does not dispense prescriptions.

A *drugstore* resembles a small department store. You would expect to find varied sections selling personal hygiene items, books, magazines, newspapers, records, maps, guides, gifts and souvenirs, but no prescription medicine. Additionally, you may also find fast-food restaurants, a bar, and even a movie theater.

If you are indeed trying to fill a prescription, you can say to the druggist:

I need medication.
Il me faut des médicaments.
eel muh fo day may-dee-kah-mahN

Could you please fill this prescription (immediately)? Pourriez-vous exécuter (tout de suite) cette ordonnanance, s'il vous plaÎt? poo-ryay voo ehg-zay-kew-tay (toot sweet) seht ohr-doh-nahNs seel voo pleh

If you're simply looking for something over-the-counter, Table 21.1 will help you find it. Begin by saying to a clerk: *Je cherche*... (zhuh shersh)—I'm looking for...

Table 21.1 Drugstore Items

For Men and Women

alcohol	de l'alcool	duh lahl-kohl
antacid	un anti-acide	uhN nahN-tee ah-seed
antihistamine	un antihistaminique	uhN nahn-tee-ees-tah-mee-neek
antiseptic	un antiseptique	uhN nahN-tee-sehp-teek
aspirins	des aspirines	day zah-spee-reen
bandages (wound)	des pansements (m.)	day pahNs-mahN
brush	une brosse	ewn brohs
condoms	des préservatifs (m.)	day pray-zehr-vah-teef
cotton (absorbent)	du coton de l'ouate	dew koh-tohN duh lwaht

(table continued on next page)

(table continued from previous page)

cough drops des pastilles (f.) day pah-stee-y

cough syrup le sirop contre la toux *luh see-roh kohNtr lah too* deodorant du déodorant *dew day-oh-doh-rahN* depilatory un dépilatoire *uhN day-pee-lah-twahr*

eye drops les gouttes pour les yeux, du lay goot poor lay zyuh, dew koh-leer

collyre

first-aid kit un paquet de pansement *uhN pah-keh duh pahNs-mahN*

gauze pads des bandes de gaze(f.) day bahnd duh gahz

heating pad un thermoplasme uhN tehr-moh-plahz-muh ice pack une vessie de glace ewn veh-see duh glahs

laxative (mild) un laxatif (léger) uhN lahk-sah-teef (lay-zhay)

mirror un miroir uhN meer-whahr

moisturizer de la crème hydratante duh lah krehm ee-drah-tahNt

mouthwash un dentifrice *uhN dahN-tee-frees*nail file une lime à ongles *ewn leem ah ohNgl*nose drops des gouttes nasales (f.) *day goot nah-zahl*

razor (electric) un rasoir (électrique) uhN rah-zwahr (ay-lehk-treek)
razor blades des lames de rasoir (f.) day lahm duh rah-zwahr
safety pins des épingles de sûreté (f.) day zay-paNgl duh sewr-tay

scissors des ciseaux (m.) day see-zo

shampoo du shampooing dew shahN-pwaN
anti-dandruff anti-pellicules ahN-tee peh-lee-kewl
shaving cream de la crème à raser duh lah krehm ah rah-zay

sleeping pills des somnifères (m.) day sohm-nee-fehr soap (bar) une savonette ewn sah-voh-neht

talcum powder du talc dew tahlk

thermometer un thermomètre uhN tehr-mo-mehtr

tissues des mouchoirs en papier (m.) day moosh-wahr ahN pah-pyay

toothbrush une brosse à dents ewn brohs ah dahN

toothpaste de la pâte dentifrice duh lah paht dahN-tee-frees tweezers une pince à épiler ewn paNs ah ay-pee-lay

vitamins des vitamines (f.) day vee-tah-meen

(table continued on next page)

(table continued from previous page)

For Babies

bottle un biberon uhN beeb-rohN

diapers (disposable) des couches (disponibles) day koosh dees-poh-neebl

(m.)

pacifier une sucette ewn sew-seht

Special Needs

A pharmacy that specializes in *la location d'appareils médiaux* (lah loh-kah-syohn dah-pah-rehy may-dee-ko)—the rental of medical appliances—would either sell or have information concerning the items for the physically challenged featured in Table 21.2:

Où puis-je obtenir... oo pweezh ohb-tuh-neer Where can I get...

Table 21.2 Special Needs

cane	une canne	ewn kahn
crutches	des béquilles	day bay-kee
hearing aid	un audiophone	uhN no-dyoh-fohn
seeing-eye dog	un chien d'aveugle	uhN shyaN dah-vuhgl
walker	un déambulateur	uhN day-ahN-bew-lah-tuhr
wheel chair	un fauteuil roulant	uhN fo-tuhy roo-lahN

Have It On Hand

You've rented an apartment in Nice for the summer and you want to ensure that you have a well-stocked medicine cabinet. Using what you've learned, what should you pick up at the local *pharmacie*?

Come with Me

If you called a pharmacy to locate a certain product, you would use the verb *venir* to inform the pharmacist of when you would be *coming* to pick it up. Table 21.3 provides the forms of this irregular verb, which is similar to a shoe verb in that the *nous* and *vous* forms look like the infinitive while the forms for the other subject pronouns do not.

Table 21.3 The Verb venir (to come)

je viens zhuh vyaN I come

tu viens *tew vyaN* you come

il, elle, on vient eel (ehl, ohN) vyaN he, she, one comes


nous venons noo vuh-nohN we come

vous venez voo vuh-nay you come

ils, elles viennent eel (ehl) vyehn they come

Are You Living in the Past?





"Oh, no!" you exclaim to yourself. It seems you've misplaced your eye drops or you can't find your shaving cream. One reason you might go to a *pharmacie* or a *droguerie* is because you forgot something at home that you really need. In order to express what you did or did not do, you must use the past tense. In French this tense is called the *passé composé*—the compound past. The word compound is a key word because it implies that the past tense is made up of more than one part. Two elements are needed to form the *passé composé*—a helping verb, which expresses that something **has** taken place, and a past participle, which expresses exactly what the action was. In English we most often use only the past participle and not the helping verb, although it is implied. We'd say: "Oh, no! I forgot my toothbrush." (not, "Oh no! I have forgotten my toothbrush.") In French, the helping verb must be used: "Zut! J'ai oublié ma brosse à dents."

Forming the Passé Composé

The *passé composé* is formed as follows:

subject (noun or pronoun) + helping verb + past participle

The Helping Verb Avoir

Since *avoir* means to have, it is quite logical that it would serve as a helping verb. Because it is the first verb to follow the subject, the verb *avoir* must be conjugated. Refresh your memory:

nous avons

tu as

j'ai

vous avez

il, elle, on a ils, elles ont

To this, you must now add a past participle.

Forming the Past Participle of Regular Verbs

All regular er, ir, and re verbs form their past participles differently as shown in Table 21.4. There are no changes made to the past participles of shoe verbs (-cer, -ger, -yer, e + consonant + er, and \acute{e} + consonant + er verbs). The past participle remains the same for every subject: Jái dansé, Tu as dansé, etc.

Table 21.4 Past Participle Formation

er Verbs	ir Verbs	re Verbs
er Verbs	ir Verbs	re Verb

voyager voyagé choisir choisi répondre répondu

Tu as oublié les aspirines.

Ils ont rendu le rasoir.

tew ah oo-blee-yay lay zah-spee-reen they returned the razor.

You forgot the aspirins.

They returned the razor.

Le docteur a réfléchi avant d'agir. luh dohk-tuhr ah ray-flay-shee ah-vahN dah-zheer The doctor thought before acting.

Saying No in the Past

Since the helping verb is conjugated, this is the verb that is used to form the negative and questions. *Ne* and *pas* are placed around it:

Tu *n'*as *pas* oublié les aspirines. *tew nah pah zoo-bee-yay lay zah-spee-reen* You didn't forget (You haven't forgotten) the aspirins.

Le docteur *n'*a *pas* réfléchi avant d'agir. *luh dohk-tuhr nah pas ray-flay-shee ah-vahN dah-zheer* The doctor didn't think before acting.

Ils *n*'ont *pas* rendu le rasoir. *eel nohN pah rahN-dew luh rah-zwahr*They didn't return (They haven't returned) the razor.

Did You or Didn't You?

A trip to the doctor is often necessary and rarely pleasant when one isn't feeling up to par. In order to get well, one should cooperate. Some patients, as we all know, are very stubborn. Tell what each person did and didn't do in the past:

Example: je/parler a l'infirmière

J'ai parlé à l'infirmière.

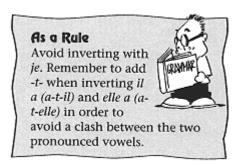
Je n'ai pas parlé à l'infirmière.

je/remplir le formulaire nous/acheter nos médicaments

tu/répondre franchement elle/chercher ses pilules

tu/obéir au docteur ils/attendre le pharmacien

Forming a Question in the Past



A question may very easily be formed by using *intonation*, *est-ce que*, or *n'est-ce pas*:

Ils ont rendu le rasoir?

Eel zohN rahN-dew luh rah-zwahr

Est-ce qu'ils ont rendu le rasoir? ehs-keel zohN rahN-dew luh rah-zwahr

Ils ont rendu le rasoir, *n'est-ce pas? eel zohn rahN-dew luh rah-zwahr nehs pah*

To use inversion, simply invert the *subject pronoun* and the conjugated helping verb.



As-tu oublié les aspirines? ah-tew oo-blee-yay lay zah-spee-reen Did you forget (Have you forgotten) the aspirins?

Le docteur, a-t-il réfléchi avant d'agir? luh dohk-tuhr ah-teel ray-flay-shee ah-vahN dah-zheer Did the doctor think before acting?

A-t-il rendu le rasoir? *ah-teel rahN-dew luh rah-zwahr*Did he return (Have they returned) the razor?

Asking a Negative Question in the Past

This is a relatively easy task when not using inversion:

Ils *n'ont pas* rendu le rasoir?

eel nohN pah rahN-dew luh rah-zwahr




Est-ce qu'ils n'ont pas rendu le rasoir?

ehs-keel nohN pah rahN-dew luh rah-zwahr

Haven't they returned (Didn't they return) the razor?

Forming a negative question with inversion is a bit trickier. *Ne* and *pas* are placed around the inverted pronoun and verb:



N'as-tu pas oublié les aspirines? nah-tew pah zoo-blee-yay lay zah-spee-reen Didn't you forget (Haven't you forgotten) the aspirins?

Le docteur, *n*'a-t-il *pas* réfléchi avant d'agir? *luh dohk-turh nah-teel pah ray-flay-shee ay-vahN dah-zheer* Did*n't* the doctor think before acting?

N'ont-ils *pas* rendu le rasoir? *nohN-teel pah rahN-dew luh rah-zwahr* Did*n't* they return (Have*n't* they returned) the razor?

Ask Questions

What makes a person get sick? Eating too much? Working too hard? Not following the doctor's orders? Ask both affirmative and negative questions in the past about each of these subjects:

Example: il/trop crier	A-t-il trop crié?	N'a-t-il pas trop crié?
1. nous/travailler trop dur	3. ils/perdre conscience	5. tu/trop manger
2. elle/obéir au docteur	4. vous/trop maigrir	6. il/attendre dehors longtemps

Past Participles of Irregular Verbs

Those verbs not belonging to the *er*, *ir*, or *re* family have irregular past participles shown in Table 21.5. We have studied some of these verbs in depth in previous chapters; others will appear in subsequent chapters as noted.

Table 21.5 Irregular Past Participles

Infinitive	Past Participle	
avoir (to have)	eu	ew
boire (to drink)	bu	bew
connaÎtre (to be acquainted with *Chap.23)	connu	koh-new
devoir (to have to *Chap. 22)	dû	dew
dire (to say, tell)	dit	dee
écrire (to write *Chap. 23)	écrit	ay-kree
être (to be)	été	ay-tay
faire (to make, do)	fait	feh
lire (to read *Chap. 23)	lu	lew
mettre (to put [on])	mis	тее
pouvoir (to be able to)	pu	pew
prendre (to take)	pris	pree
recevoir (to receive)	recu	ruh-sew
savoir (to know *Chap. 23)	su	sew
voir (to see)	vu	vew
vouloir (to want)	voulu	voo-lew

These verbs form the *passé composé* in the same way as regular verbs.

Il a été au cinéma.

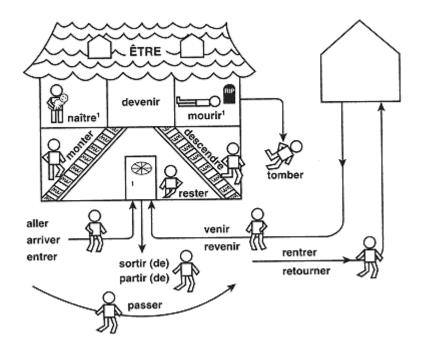
Il n'a pas été au cinéma.

A-t-il été au cinéma?

N'a-t-il pas été au cinéma?

The Helping Verb être

A few common verbs use *être* instead of *avoir* as the helping verb. Most of these verbs show some kind of motion either involving going up, down, in, out, or staying at rest. To help remember which verbs use *être*, think of a house whose inhabitants are *DR*. & *MRS*. *VANDERTRAMPP*:



	Infinitive	Past Participle	
D	devenir (to become)	devenu*	duh-vuh-new
R	revenir (to come back)	revenu*	ruh-vuh-new
M	mourir (to die)	mort*	mohr
R	retourner (to return)	retourné	ruh-toor-nay
S	sortir (to go out)	sorti	sohr-tee
V	venir (to come)	venu*	vuh-new
A	arriver (to arrive)	arrivé	ah-ree-vay
N	naÎtre (to be born)	né*	nay
D	descendre (to descend, go down)	descendu	deh-sahN-dew
E	entrer (to enter)	entré	ahN-tray
R	rentrer (to return)	rentré	rahN-tray
T	tomber (to fall)	tombé	tohN-bay
R	rester (to remain, stay)	resté	rehs-tay
A	aller (to go)	allé	ah-lay
M	monter (to go up, mount)	monté	mohN-tay

(table continued on next page)

	Infinitive	Past Participle	
P	partir (to leave)	parti	pahr-tee
P	passer (to pass by [without a direct object])	passé	pah-say

All * past participles are irregular and must be memorized. All reflexive verbs use être as their helping verb. They will be discussed in the next chapter.

Of course, just like *avoir*, *être* must be conjugated. Refresh your memory:

nous sommes

je suis

tu es vous êtes

il, elle, on est ils, elles sont

Notice what happens, however, when we add the past participle in Table 21.6 (The * indicates that the subject may be singular or plural.)

Table 21.6 The Past Tense with être

Masculine Subjects	Feminine Subjects
je suis allé	je suis allée
tu es allé	tu es allée
il est allé	elle est allée
nous sommes allés	nous sommes allées
vous êtes allé(s)*	vous êtes allée(s)*
ils sont allés	elles sont allées

As you can see, the past participles of all verbs conjugated with *être* agree in gender (masculine or feminine [add *e*]) and number (singular or plural [add *s*]) with the subject. For a mixed group, always use the masculine forms. If the masculine past participle ends in an unpronounced consonant, the consonant will be pronounced for the feminine singular and plural forms.

Il est resté.	Elle est restée.	Ils sont restés.
eel eh reh-stay	ehl eh reh-stay	eel sohN reh-stay
He stayed.	She stayed.	They stayed.
Il est parti. eel eh pahr-tee He left.	Elle est partie. ehl eh pahr-tee She left.	Elles sont parties. <i>ehl sohN pahr-tee</i> They (f.) left.

Il est venu tôt. eel eh vuh-new to He came early.	Elle est venue tôt. ehl eh vun-new to She came early.	Ils sont venus tôt. eel sohN vuh-new to They came early.
Il est mort. eel eh mohr He died.	Elle est morte. ehl eh mohrt She died.	Elles sont mortes. <i>ehl sohN mohrt</i> They died.

Negatives and questions are formed in the same way with être as the helping verb as with avoir:

Elle est arrivée.

Elle *n'*est *pas* arrivée.

Est-elle arrivée?

N'est-elle *pas* arrivée?

What Did They Do?

Yesterday was Saturday and most people were free to do as they wished. Did they go out or hang out around the house? Tell what each person did using the correct helping verb (*avoir* or *être*) and the past participle:

1. il/faire du football	2. nous/être en ville	3. tu/voir ce film
4. je/pouvoir finir le travail	5. elles/prendre une grand décision	6. vous/lire un livre
7. ils/avoir un rendez-vous	8. elle/faire des courses	9. je (f.)/arriver chez un ami
10. nous (m.)/revenir du Canada	11. ils/rester à la maison	
12. tu (f.)/partir à la campagne	13. vous (m. pl.)/aller à la plage	14. elle/sortir avec des amies
15. ils/descendre en ville	16. elles/rentrer tard	

What Didn't You Do Today?

Did you ever make a list of chores, only to find at the end of the day that your list was totally unrealistic? Let's say you made a list for today and now your day has come to an end. Tell what you did and did not accomplish.

The Least You Need to Know

- To get prescription drugs you must go to une pharmacie not un drugstore.
- The past tense in French is made up of two parts: a helping verb (avoir or être) and a past participle.

Chapter 22 I Have to Make an Important Phone Call



In This Chapter

- ➤ How to make a phone call
- > Proper phone etiquette
- ➤ What to say if there's a problem
- ➤ How to use reflexive verbs in the past tense

Your medicinal problems and toiletry needs were taken care of in the last chapter. You feel great and would like to let your family and friends know that everything is all right. It's time to phone home.

Placing a phone call from a foreign country to your home is always a bit of a challenge. It is often necessary to speak with an operator and most people don't realize how difficult it is to communicate by telephone with someone who speaks a different language. The luxury of relying on reading someone's body language or watching his lips for clues disappears once a telephone is introduced. This chapter will help you place a call within or outside the country you are visiting; prepare you for dealing with busy signals, wrong numbers, and other phone mishaps; and teach you how to use reflexive verbs in the past.

How Do I Use This Thing?

If you plan to call long distance from a foreign country, expect that someone will have to explain to you how to use the phone system. It is also likely that the procedures for making local calls will be different than the ones you are used to back home. One thing you will want to make sure to do is correctly express the type of call you wish to make. Table 22.1 provides you your options.

Table 22.1 Types of Phone Calls

collect call la communication en P.C.V.

lah koh-mew-nee-kah-syohN ahN pay-say-vay

credit card call la communication par carte de crédit

lah koh-mew-nee-kah-syohN pahr kahrt duh kray-dee

local call la communication locale

lah koh-mew-nee-kah-svohN loh-kahl

long-distance call la communication interurbaine

lah koh-mew-nee-kah-syohN aN-tehr-ewr-behn

out of the country call la communication à l'étranger

lah koh-mew-nee-kah-syohN ah lay-trahN-zhay

person-to-person call la communication avec préavis

lah koh-mew-nee-kah-syohN ah-vehk pray-ah-vee

To facilitate your understanding of using a telephone, you should familiarize yourself with the different parts of the phone featured in Table 22.2.

luh kohN-bee-nay, luh ray-sehp-tuhr

Table 22.2 The Telephone

booth	la cabine téléphonique	lah kah-been tay-lay-foh-neek
button	le bouton	luh boo-tohN
coin return button	le bouton de remboursement	luh boo-tohN duh rahN-boors- mahN
cordless phone	le poste sans cordon	luh pohst sahN kohr- dohN
portable phone	le téléphone portatif	luh tay-lay-fohn pohr- tah-teef
dial	le cadran	luh kah-drahN
keypad	le clavier à touches	luh klah-vyay ah toosh
phone card	la télécarte	lah tay-lay-kahrt
public phone	le téléphone public	luh tay-lay-fohn pew-bleek

le combiné, le récepteur

(table continued on next page)

receiver

slot la fente lah fahNt

speaker telephone le poste mains libres luh pohst maN leebr

telephone le téléphone luh tay-lay-fohn

telephone book l'annuaire lahn-wehr

telephone number le numéro de téléphone luh new-may-ro duh tay-lay-fohn

token le jeton *luh zheh-tohN*

touch-tone phone le poste à clavier (à touches) luh pohst ah klah-vyay (ah toosh)

Cultural Tidbits

The telephone system in France, France Télécom, is controlled by the government agency P. T. T. (postes, télégraphes et téléphones) and provides many services to its abonné(e)s (ah-boh-nay)—subscribers. Almost the entire phone system is automatic (you don't need operator assistance to place local or long distance calls) and is connected to the international dialing system. Public pay phones are available in post offices, cafés, in some convenience stores, and on the streets of larger cities.

You are now ready to place a call. Be prepared for your hotel to charge exorbitant rates; that's usually the case. In France, it's an excellent idea to purchase a *Télécarte* (available at the places listed above), which enables you to buy 50 or 120 message units of calls. The number of message units required for the call depends on the total speaking time and the area phoned. More message units would be necessary to call a farther distance or to speak for longer periods of time. A magnetic strip on the Télécarte, similar to the one on a credit card, allows you to use French phones. Since the pictures on these cards vary and change over time, some of the Télécartes will one day be collector's items. Table 22.3 explains how to complete your call using a Télécarte.

Table 22.3 How to Make a Phone Call

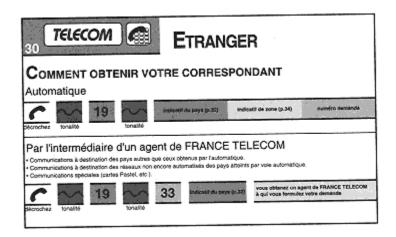
to call back rappeler, retéléphoner rah-play (ruh-tay-lay-fohn-nay)

to dial composer (faire) le numéro kohN-po-zay (fehr) luh new-may-ro

to l	hang up (the receiver)	raccrocher, quitter	rah-kroh-shay (kee-tay)
to i	insert the card	introduire la carte	aN-troh-dweer lah kahrt
to l	know the area code	savoir l'indicatif, du pays (country), de la ville (city)	sah-vwahr laN-dee-kah-teef dew pay-ee duh lah veel
to l	leave a message	laisser un message	leh-say uhN meh-sahzh
to l	listen for the dial tone	attendre la tonalité	ah-tahNdr lah toh-nah-lee-tay
to p	pick up (the receiver)	décrocher	day-kroh-shay
to t	telephone	téléphoner, appeler par téléphone, donner un coup de fil	tay-lay-foh-nay, ah-play pahr tay- lay-fohn, doh-nay uhN koo duh feel

Phone Home

The front of the French yellow pages (*les pages jaunes—lay pahzh zhon*) provides a tremendous amount of information. What choices are given if you want to phone home?



Special Needs

Many telephone products are available for those with limited visual, auditory, and motor skills. Read the following description of items available to the physically challenged. Can you figure out what kinds of products can be obtained?

Pour aider les personnes handicapées qui ont des difficultés à utiliser le téléphone, cinq produits de base concernant les déficients auditifs, visuels et moteurs, sont proposés:

- —le combiné téléphonique à écoute amplifiée réglable
- —l'avertisseur lumineux d'appel téléphonique
- —le poste téléphonique simplifié à 2 numéros préenregistrés
- —la bobine (reel) magnétique pour capsule téléphonique
- —les couronnes (rings, rims) à gros chiffres, à repères (with marks) ou en braille adaptables sur un poste téléphonique à cadran.

Did you say an adjustable, amplified receiver? A special light informing the user that a call was made? A simplified phone with two preregistered numbers? A close-captioned telephone? An outer ring with large numbers? A telephone dial written in braille? Good for you!

Hello? Who's This?

Telephone dialogues are a lot more difficult to conduct than face-to-face conversations, since you're not able to observe a person's facial expressions and gestures. In addition, telephones tend to distort voices and sounds. Therefore it would be wise for you to familiarize yourself with the expressions used when making and answering a phone call. Table 22.4 will show you how to begin a telephone conversation.

Table 22.4 Making a Phone Call

Calling		Answering	
allô (ah-lo)	hello	allô (ah-lo)	hello
Je suis bienchez? (zhuh swee byaNshay)	Is this the residence?	Qui est à l'appareil? (kee eh tah lah-pah-rehy)	Who's calling?
C'est (seh)	It's	Ici (ee-see)	This is
est là? (eh lah?)	Is in (there)?		
Je voudrais parler à	I would like to speak to	Ne quittez (quitte) pas.	Hold on,
(zhuh voo-dreh pahr-lay ah)		(nuh kee-tay (keet) pah),	
		Un moment (<i>uhN moh-mahN</i>),	Just a moment,
		Il (Elle) n'est pas là (eel [ehl] neh pah lah)	He (She) is not in.

Calling Answering

Quand sera-t-il (elle) de retour? (kahN suh-rah-teel [tehl] duh ruh-toor)

When will he (she) be back?

Voulez-vous (veux-tu) laisser un message? (voo-lay voo [vuh-tew] leh-say uhN meh-sahzh)

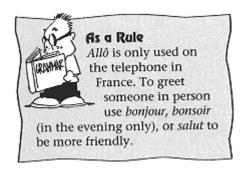
Do you want to leave a message?

Je vais rappeler plus tard. (zhuh veh rah-play plew tahr)

I'll call back later.

Whoops, I'm Having a Problem

There are many problems you can run into when making a phone call: a wrong number, a busy signal, a hang up. Here are some examples of phrases you may say or hear should you run into any difficulties:



Vous demandez quel numéro? *voo duh-mahN-day kehl new-may-ro?* What number are you calling?

C'est une erreur. (J'ai) Vous avez le mauvais numéro. seh tewn eh-ruhr (zhay) voo zah-vay luh moh-veh new-may-ro It's a mistake. (I have) You have the wrong number.

On nous a coupés. *ohN noo zah koo-pay*. We got cut off (disconnected).

Recomposez le numéro, s'il vous plaÎt. *ruh-kohN-poh-zay luh new-may-ro seel voo pleh* Please redial the number.

Le téléphone est en panne (hors de service). luh tay-lay-fohn eh tahN pahn (tohr dsehr-vees) The telephone is out of order.

J'entends mal. zhahN-tahN mahl I can't hear you. Je ne peux pas vous (t') entendre. zhuh nuh puh pah voo zahN-tahNdr (tahN-tahNdr) I can't hear you. Rappelez-moi (Rappelle-moi) plus tard. rah-play (rah-pehl)-mwah plew tahr Call me back later.

What Do You Have to Do?

Perhaps you are very busy and do not have the time to talk on the phone today. The irregular verb *devoir*, in Table 22.5, enables you to express what you have to do instead. This verb resembles a shoe verb in that the *nous* and *vous* forms look like the infinitive, while the other forms do not.

Table 22.5 The Verb devoir (to have to)

je dois	zhuh dwah	I have to
tu dois	tew dwah	you have to
il, elle, on doit	eel (ehl, ohN) dwah	he (she, one) has to
nous devons	noo duh-vohN	we have to
vous devez	voo duh-vay	you have to
ils, elles doivent	eel (ehl) dwahv	they have to

Since the verb *devoir* is followed by another verb, *devoir* is conjugated while the second verb remains in the infinitive:

Je dois raccrocher. *zhuh dwah rah-kroh-shay* I have to hang up.

Ils doivent se reposer. *eel dwahv suh ruh-po-zay* They have to rest.

Nous devons téléphoner à notre famille. *noo duh-vohN tay-lay-foh-nay ah nohtr fah-mee-y* We have to call our family.

I Can't Talk Now

We've all had experiences where the phone has started ringing just as we've gotten one foot out the door, or when we're up to our elbows in grease. Sometimes we're in too much of a hurry to turn around and pick it up. Tell why each of these people can't speak on the phone right now by using devoir (conjugated) + infinitive.

1. elle/réparer sa voiture

2. nous/aller en ville
3. tu/sortir

4. vous/faire des courses 5. ils/travailler 6. je/partir tout de suite

What Did You Do to Yourself

Other reasons why you didn't have time to talk on the phone may involve the use of a reflexive verb in the past. All reflexive verbs use *être* as a helping verb in the *passé composé:*

Nous nous sommes endormi(e)s.

Tu t'es endormi(e). Vous vous êtes endormi(e)(s).

Ils se sont endormis.

Il s'est endormi.

Elle s'est endormie. Elles se sont endormies.

In the negative and in questions the reflexive pronoun stays before the conjugated helping verb:

Elle ne *s'est* pas réveillée à temps.

S'est-elle réveillée à temps?

Ne *s'est*-elle pas réveillée à temps?

There is no agreement of the past participle if the reflexive pronoun is used as an indirect object. This happens only rarely:

Elle s'est lavée.

She washed *herself*.

Herself is the direct object. Since s' is a preceding direct object, the past participle lavée must agree with the preceding feminine direct object pronoun s'.

Elle s'est lavé les cheveux.

She washed her hair *herself*.

The implied *(for) herself* is the indirect object. *Hair* is the direct object. Since s' is a preceding indirect object and the direct object (*les cheveux*) comes after the verb, there is no agreement of the past participle *lavé* with the preceding indirect object pronoun s'.

Excuses


Tell why each person didn't get to make the phone call he or she was supposed to make:

1. je (f.)/se casser le bras	2. elle/se réveiller tard	3. nous(m.)/s'occuper d'autre chose
4. ils/se mettre à travailler	5. vous (f. pl.)/se lever à midi	6. tu (f.)/se coucher tôt

The Least You Need to Know

- Use the information in the front of the French yellow pages to guide you on how to make most of your telephone calls.
- A Télécarte will allow you to use most French phones.
- In the past tense, reflexive verbs use *être* as their helping verb.

Chapter 23 Where's the Nearest Post Office?



In This Chapter

- > Dealing with your mail
- ➤ All about écrire (to write) and lire (to read)
- ➤ The difference between savoir and connaître
- ➤ The imperfect and the passé composé

In the previous chapter you learned how to make a phone call, begin a telephone conversation, explain any difficulties with the line, and use proper phone etiquette. You also learned that public telephones are readily available in French post offices—and that's where we are off to next.

Chances are that you won't go to a post office to make a phone call, but you will visit one to send letters, postcards, and packages to family and friends. You'll learn how to send registered and special delivery letters as well as letters via air mail so that you can be assured your mail gets to its destination—and gets there fast. In your correspondence you'll be able to express facts you learned and people you became acquainted with as well as describe all the activities you participated in from the time of your arrival.

Will My Letter Get There?

You've just visited the Musée du Louvre, dined at La Tour d'Argent, and shopped at Chanel, and now you can't wait to share your experiences with your friends and family. Usually any letter sent through the mail arrives at its destination. The real question is

how soon it will get there. If it's speed you want, postage rates will be higher. It costs 2.80F to send a first-class, local letter in France. At an exchange rate of 5F=\$1, American postage is a bargain. Of course no letter or package can be mailed unless you have a few mail essentials such as envelopes and stamps. Table 23.1 provides you the vocabulary you need to send your mail.

Table 23.1 Mail and Post Office Terms

address	l'addresse (f.)	lah-drehs
addressee	le destinataire	luh dehs-tee-nah-tehr
air letter	l'aérogramme (m.)	lahy-roh-grahm
commemorative stamp	le timbre commémoratif	luh taNbr koh-may-moh- rah-teef
envelope	l'enveloppe (f.)	lahN-vlohp
letter	la lettre	lah lehtr
mailbox	la boîte aux lettres	lah bwaht o lehtr
money order	le mandat-poste	luh mahN-dah pohst
package	le paquet	luh pah-keh
parcel	le colis	luh koh-lee
postcard	la carte postale	lah kahrt pohs-tahl
postage	l'affranchissement(m.)	lah-frahN-shees-mahN
postal code	le code postal (régional)	luh kohd pohs-tahl (ray- zhoh-nahl)
postal meter	la machine à affranchir	lah mah-sheen ah ah-frahN- sheer
postal worker	le facteur (m.), la factrice (f.)	luh fahk-tuhr, lah fahk-trees
postmark	le cachet de la poste	luh kah-sheh duh lah pohst
rate	le tarif	luh tah-reef
sender	l'expéditeur, l'expéditrice	lehks-pay-dee-tuhr, lehks- pay-dee-trees
sheet of stamps	la feuille de timbres	lah fuhy duh taNbr
slot	la fente	lah fahNt
stamp	le timbre	luh taNbr
window	le guichet	luh gee-sheh

Getting Service

So you've written your letter, folded it, and sealed it in an envelope. Now all you need to do is find a post office or a mailbox. If you don't know where one is located, simply ask:

Où se trouve (est) le bureau de poste le plus proche (la boîte aux lettres la plus proche)?

oo suh troov (eh) luh bew-ro duh pohst luh plew prohsh (lah bwaht o lehtr lah plew prohsh)

Where is the nearest post office (mailbox)?

Different types of letters and packages require special forms, paperwork, and special postage rates. It is important to know how to ask for the type of service you need:

Quel est le tarif de l'affranchissement...?

kehl eh luh tah-reef duh lah-frahN-shees-mahN

What is the postage rate...?

for foreign country (for overseas)	pour l'étranger	poor lay-trahN-zhay
for the United States	pour les États-Unis	poor lay zay-tah zew-nee
for an air mail letter	pour une lettre envoyée par avion	poor ewn lehtr ahN- vwah-yay pahr ah-vyohN
for a registered letter	pour une lettre recommandée	poor ewn lehtr ruh-koh- mahN-day
for a special delivery letter	pour une lettre par exprès	poor ewn lehtr pahr ehks- preh

Je voudrais envoyer cette lettre (ce paquet) par courrier régulier (par avion, par exprès).

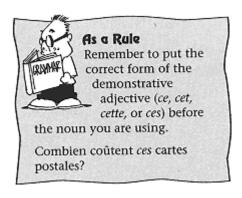
zhuh voo-dreh zahN-vwah-yay seht lehtr (suh pah-keh) pahr koo-ryay ray-gew-lyay (pahr ah-vyohN, pahr ehks-preh)

I would like to send this letter (this package) by regular mail (by air mail, special delivery).

Je voudrais envoyer ce paquet livrable contre remboursement (payable à l'arrivée).

zhuh voo-dreh zahN-vwah-yay suh pah-keh lee-vrahbl kohNtr rahN-boors-mahN (peh-yahbl ah lah-ree-vay)

I would like to send this package C.O.D.



Combien pèse cette lettre (ce paquet)?

kohN-byaN pehz seht lehtr (suh pah-keh)

How much does this letter (package) weigh?

Quand arrivera-t-il (elle)? Quand arriveront-ils (elles)?

kahN tah-ree-vrah teel (tehl) kahN tah-ree-vrohN teel (tehl)

When will it arrive? When will they arrive?

At the Post Office

So you finally found a post office. You walk in and immediately notice the following sign:

Les P. T. T. annonce une nouvelle série de timbres du Chunnel pour commémorer son premier anniversaire. La série sera émise en timbres de 5F et de 10F. Les timbres seront disponsible dès le 3 mai dans les bureaux de poste.

You can't help it; you're an incorrigible collector. What is the post office offering? What is it celebrating? When is it available?

I Want to Send a Telegram

There's wonderful news—your daughter just had a bouncing baby boy. There's a great business deal—a big French firm wants to market your line of clothing. There's a reason to celebrate—your book of poems has been published. There's a surprise—you're getting married after a whirlwind courtship and you want to send a telegram:

Je voudrais envoyer un télégramme (en P.C.V.) zhuh voo-dreh zahN-vwah-yay uhN tay-lay-grahm (ahN pay-say-vay) I would like to send a telegram (collect).

Quel est le tarif par mot? kehl eh luh tah-reef pahr mo What is the rate per word?

Puis-je avoir un formulaire, s'il vous plaît? pweezh ah-vwahr uhN fohr-mew-lehr seel voo pleh May I please have a form?

Où sont les formulaires? oo sohN lay fohr-mew-lehr Where are the forms?

What Should I Write?

As you fill out different kinds of paperwork, you will be asked to write down a variety of information. Familiarize yourself with the irregular verb *écrire* (to write) in Table 23.2. Notice that it is necessary to add a *v* before the ending in all the plural forms. The past participle of *écrire* is *écrit* (ay-kree).

Table 23.2 The Verb écrire (to write)

j'écris	zhay-kree	I write
tu écris	tew ay-kree	you write
il, elle, on écrit	eel(ehl, ohNn) ay-kree	he (she, one) writes
nous écrivons	noo zay-kree-vohN	we write
vous écrivez	voo zay-kree-vay	you write
ils, elles écrivent	eel (ehlz) ay-kreev	they write

Can You Read This?

You will be doing a lot of reading in French whether it be forms and signs, menus, magazines, or newspapers. The irregular verb *lire* (to read) is presented in Table 23.3. It is necessary to add an *s* before the ending in all the plural forms. The past participle of *lire* is *lu* (lew).

Table 23.3 The Verb lire (to read)

je lis	zhuh lee	I read
tu lis	tew lee	you read
il, elle, on lit	eel (ehl, ohN) lee	he (she, one) reads
nous lisons	noo lee-zohN	we read
vous lisez	voo lee-zay	you read
ils, elles lisent	eel (ehl) leez	they read

Do French magazines intrigue you? Are you interested in catching up on the news? Is there a sign you don't understand? I'll never forget the time I saw a sign that read "EAU NON-POTABLE." Although I was a French major, I had never come across this phrase and "potable" was an unfamiliar English cognate to me. I knew that *eau* was water, but that was all I understood. It's a good thing I didn't take a drink. When I later looked up the phrase, I found that it meant that the water was unfit to drink. Table 23.4 features items that you may read while in France.

Table 23.4 Things to Read

ad une annonce publicitaire ewn nah-nohNs pew-blee-see-tehr

book un livre uhN leevr

magazine un magazine, une revue uhN mah-gah-zeen, ewn ruh-vew

menu la carte, le menu lah kahrt, luh muh-new

newspaper un journal uhN zhoor-nahl

novel un roman *uhN roh-mahN*

pamphlet une brochure ewn broh-shewr

receipt le reçu, la quittance luh ruh-sew, lah kee-tahNs

sign un écriteau *uhN nay-kree-to*

warning un avertissement *uhN nah-vehr-tees-mahN*

What Do You Know about This?

Do you know the name of a great French restaurant? You do? Do you know where it's located? How about the phone number? You know the owner too? He's your second cousin and he really knows how to prepare a mean bouillabaisse? That's great. To express certain facts, information, relationships, and abilities you will need the two French verbs that express *to know—savoir* in Table 23.5 and *connaître* in Table 23.6.

Table 23.5 The Verb savoir (to know)

je sais zhuh seh I know

tu sais tew seh you know

il, elle, on sait eel (ehl, ohN) seh he (she, one) knows

nous savons noo sah-vohN we know

vous savez voo sah-vez you know

ils, elles savent eel (ehl) sahv they know

Table 23.6 The Verb connaître (to know)

je connais zhuh koh-neh I know

tu connais tew koh-neh you know

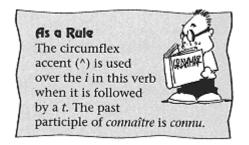
il, elle, on connaît eel (ehl, ohN) koh-neh he (she, one) knows

nous connaissons noo koh-neh-sohN we know

vous connaissez voo koh-neh-say you know

ils connaissent *eel koh-nehs* they know

What's the Difference?



If there are two ways to express *to know*, how are you supposed to know when to use each one? The important thing to remember is that the French differentiate between knowing facts and how to do things *(savoir)* and knowing (being acquainted with) people, places, things, and ideas *(connaître)*.

Savez-vous I'adresse? sah-vay voo lah-drehs Do you know the address? Sait-il faire du ski? seh-teel fehr dew skee Does he know how to ski?

The verb *connaître* shows familiarity with a person, a place, or thing. If you can replace *to know* with *to be acquainted with* then you know to use the verb *connaître*.

Connaissez-vous Marie? Connais-tu cette chanson?

koh-neh-say-voo mah-ree koh-neh-tew seht shahN-sohN

Do you know Marie? (Are you acquainted with her?) Do you know that song? (Have you heard it? But you don't know the words?)

Notice the difference between:

I know this poem (by heart).

Je sais ce poème.

Je connais ce poème. I know this poem. (I'm familiar with it.)

Savoir or Connaître?

Keep the differences between the two verbs in mind and you will quickly learn to use them properly. Show that you've gotten the hang of it by filling in the blanks with the correct form of *savoir* or *connaître*.

1. Ils où se trouve le bureau de poste.	5tu cet homme?
2. Je ne pas son nom.	6. Elle Paris.
3vous les Dupont?	7vous que je suis de Nice?
4. Nous parler français.	8. Nous ce monument.

What Were You Doing?

I was sitting idly at a club on the boulevard St. Germain, sipping a Cointreau and watching everyone else have a good time. I didn't know anyone and I was getting bored. All of a sudden, the music *started up* and *I became* intrigued by a sexy Frenchman who **could dance** up a storm. I'm not shy so I *went over* to him and *asked* him for the next dance. I **couldn't** believe he *said* yes. We *danced* and *talked* all night and I *wound up* having a very pleasant evening. He even *asked me* for my number.

It happened recently but, nonetheless, in the past. In English, we speak or write easily in the past without giving much thought to what we are saying. In French, however, it's not that simple because there are two different past tenses: the *passé composé* and the *imperfect (l'imparfait)* as shown in the preceding paragraph. This tends to make speaking in the past a bit confusing. If you mistake one for the other, you'll still be understood. Sometimes either tense is correct. What's the difference? The *passé composé* expresses specific actions or events that were completed in the past whereas the *imperfect* expresses an uncompleted action or a continuing state in the past.

Formation of the Imperfect

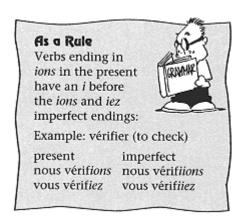
Before going into a more detailed explanation, let's see how the imperfect is formed. For regular and irregular verbs this is done by dropping the *ons* ending from the *nous* form of the present tense and adding the following endings. Table 23.7 shows how easy this is.

je	ais	nous	ions
tu	ais	vous	iez
il, elle, on	ait	ils, elles	aient

Table 23.7 The Imperfect

er Verbs	ir Verbs	re Verbs
nous parlons	nous finissons	nous répond ons
je parlais (zhuh pahr-leh)	je finissais (zhuh fee-nee-seh)	je répondais (zhuh ray-pohN-deh)
tu parlais (tew pahr-leh)	tu finissais (tew fee-nee-seh)	tu répondais (tew ray-pohN-deh)
il, elle, on parlait (eel [ehl, ohN] pahr-leh)	il, elle, on finissait (eel [ehl, ohN] fee-nee-seh)	il, elle, on répondait (eel [ehl, ohN] ray-pohN-deh)
nous parlions (noo pahr-lyohN)	nous finissions (noo fee-nee-syohN)	nous répondions (noo ray-pohN-dyohN)

er Verbs	<i>ir</i> Verbs	re Verbs
vous parliez (voo pahr-lyay)	vous finissiez (voo fee-nee-syay)	vous répondiez (voo ray-pohN-dyay)
ils, elles parlaient (eel [ehl] pahr-leh)	ils, elles finissaient (eel [ehl] fee-nee-seh)	ils, elles répondaient (eel [ehl] ray-pohN-deh)



The only verb that is irregular in the imperfect is être:

j'étais (zay-teh)
nous étions (noo zay-tyohN)
tu étais (tew ay-teh)
vous étiez (voo zay-tyay)
il, elle, on
(eel, ehl, ohN ay-teh)
ils, elles étaient (eel, ehl zay-teh)

For all other irregular verbs in the present tense, you must know the correct *nous* form in order to form the imperfect. How good is your memory? Fill in the *nous* form for the irregular verbs in Table 23.8 and then supply the correct form of the imperfect for the subject given.

Table 23.8 The Imperfect of Irregular Verbs

avoir (to have)	nous	elle
boire (to drink)	nous	je
connaître (to be acquainted with)	nous	vous
devoir (to have to)	nous	tu
dire (to say, tell)	nous	ils
dormir (to sleep)	nous	nous
écrire (to write)	nous	elles
faire (to make, do)	nous	vous
lire (to read)	nous	je
mattra (to nut [on])	nous	noue

metire (to put [on])	nous	110US
partir (to leave)	nous	tu
pouvoir (to be able to)	nous	elle
prendre (to take)	nous	ils

recevoir (to receive)	nous	vous
savoir (to know)	nous	elles
sentir (to feel, smell)	nous	il
servir (to serve)	nous	elle
sortir (to go out)	nous	tu
voir (to see)	nous	elles
vouloir (to want)	nous	je

There are spelling changes in certain shoe verbs:

• cer verbs

Verbs ending in *cer* change *c* to *ç* before a or o to maintain the soft c sound. These changes occur within the shoe.

nous avancions

j'avançais

tu avançais vous avanciez

il, elle on avançait ils, elles avançaient

• ger verbs

Verbs ending in *ger* insert a silent *e* between g and a or o to keep the soft g sound. These changes occur within the shoe

nous mangions

je mangeais

tu mangeais vous mangiez

il, elle on mangeait ils, elles mangeaient

The Passé Composé vs the Imperfect

Which should you use? And when? The *passé composé* expresses an action that was completed at a specific time in the past. Think of a camera. The *passé composé* represents an action that could be captured by an instamatic—the action happened and was completed.

The *imperfect* expresses an action that continued in the past over an indefinite period of time. Think again of a camera. The *imperfect* represents an action that could be captured by a video camera—the action continued to flow, it *was* happening, *used to* happen, or *would* (meaning *used to*) happen. The *imperfect* is a descriptive tense. Table 23.9 provides a more in-depth look at the differences between the two tenses.

Table 23.9 Comparison of the Passé Composé and the Imperfect

Passé Composé

- **1.** Expresses specific actions or events that were started and completed at a definite time in the past (even if the time isn't mentioned): J'ai parlé au directeur. (I spoke to the director.)
- **2.** Expresses a specific action or event that occurred at a specific point in time: Hier il est sorti à midi. (Yesterday he went out at noon.)
- **3.** Expresses a specific action or event that was repeated a stated number of times: Ils sont allés au cinéma six fois. (They went to the movies six times.)

Imperfect

- 1. Describes ongoing or continuous actions in the past (which may or may not have been completed): Je parlais au directeur. (I was speaking to the director.)
- 2. Describes repeated or habitual actions that took place in the past: D'habitude il sortait à midi. (He usually went out at noon.)
- **3.** Describes a person, place, thing, or state of mind: Nous étions contents. (We were happy.) La mer était calme. (The sea was calm.) La porte était ouverte. (The door was open.) Je voulais partir. (I wanted to leave.)

Passé Composé or Imparfait?

The weather was beautiful and I went on a picnic with a friend. Something unforeseen happened that almost ruined our day. Complete our story with the correct form of the verb in the passé composé or in the imperfect: C'(être) _____ une belle journeé de printemps. Le ciel (être) _____ bleu et les oiseaux (chanter) _____. Je ne (faire) pas grand'chose quand tout à coup le téléphone (sonner) _____. C'(être) _____ mon amie Barbara. Elle me

(m') (demander) _____ si je (vouloir) _____ faire un pique-nique dans les bois. Je (J') (dire) _____ "Oui, volontiers!" Alors je (partir) _____ la chercher à 10 h chez elle et nous (aller) ____ au parc en voiture. En route, nous (s'arrêter) ____ à la charcuterie acheter des sandwiches et des boissons. À 11 h nous (arriver) ____ au parc. Le soleil (briller) _____ et il (faire) _____ si beau. Nous (trouver) _____ vite un endroit pour nous installer. Nous à manger nos sandwiches quand tout à coup une abeille (attaquer)

Barbara. Elle (crier) (commencer) ____ mais elle (s'échapper) _____. Nous (passer) _____ le reste de la journée à parler de nos amis et à nous amuser. L'après-midi (être) magnifique.

The Least You Need to Know

- Savoir means to know a fact or how to do something. Connaiître means to be acquainted with a person, place, or thing.
- The imperfect is usually formed by adding appropriate endings to the *nous* form (minus the *ons* ending) of the verb.
- The imperfect is used to describe what the subject was doing. The passé composé states what the subject did.

PART 5 LET'S GET DOWN TO BUSINESS

24 I Want to Rent a Chateau	309
25 Money Matters	323



Chapter 24 I Want to Rent a Château



In This Chapter

- > Apartments and houses
- ➤ Creature comforts
- > The conditional

Although you love the luxury of a well-appointed hotel, this might not prove to be cost-efficient in the long run. You could be better off purchasing or renting an apartment, a house, a condominium, or even buying time in a time-sharing property. This chapter will teach you how to get the facilities you want and need and how to express what you would do in certain circumstances. You'll also learn how to express your plans for the future.

I Want to Rent a Château

Renting a château might be a stretch to the pocketbook but renting or buying a piece of property in a French-speaking country is not at all uncommon today. If you're even considering such a move, read Peter Mayle's *A Year in Provence*. Not only is the book an enjoyable, light read, but it may convince you that you might love to live in the south of France. So if you've decided that it's time to get daring and buy a home of your own, you will want to be able to read and understand the ads in the papers and be able to ask an agent or seller what is being offered. Whether it be a fireplace, huge closets, or central heating, Table 24.1 will help you decipher what features a house or apartment contains. Use *Il me faut* (eel muh fo)—I need—to express what you want.

Table 24.1 The House, the Apartment, the Rooms

air conditioning (central)	la climatisation (centrale)	lah klee-mah-tee-zah-syohN (sahN-trahl)
apartment	l'appartement (m.)	lah-par-tuh-mahN
attic	le grenier	luh gruh-nyay
backyard	le jardin	luh zhahr-daN
balcony	le balcon	luh bahl-kohN
basement	le sous-sol	luh soo-sohl
bathroom	la salle de bains, le W.C., la toilette	lah sahl duh baN, luh doobl vay say, lah twah-leht
bedroom	la chambre (à coucher)	lah shahNbr ah koo-shay
cathedral ceiling	le vide cathédrale	luh veed kah-tay-drahl
ceiling	le plafond	luh plah-fohN
closet	la penderie, la garde-robe	lah pahN-dree, lah gahrd-rohb
courtyard	la cour	lah koor
den	la salle de séjour, le living	lah sahl duh say-zhoor, luh lee- veeng
dining room	la salle à manger	lah sahl ah mahN-zhay
door	la porte	lah pohrt
elevator	l'ascenseur (m.)	lah-sahN-suhr
fireplace	la cheminée	lah shuh-mee-nay
floor	le plancher	luh plahN-shay
floor (story)	l'étage (m.)	lay-tahzh
garage	le garage	luh gah-rahzh
ground floor	le rez-de-chaussée	luh rayd-sho-say

hallway le couloir, le vestibule luh koo-lwahr, luh vehs-tee-

bewl

heating le chauffage *luh sho-fahzh*

electrique ay-lehk-treek

gas au gaz o gahz

house la maison lah meh-zohN

kitchen la cuisine lah kwee-zeen

laundry room la buanderie lah bwahN-dree

lease le bail luh bahy

living room le salon *luh sah-lohN*

maintenance l'entretien (m.) lahNtr-tyaN

owner le propriétaire *luh proh-pree-yay-tehr*

private road l'allée privée (f.) lah-lay pree-vay

rent le loyer luh lwah-yay

roof le toit *luh twah*

room la pièce, la salle lah pyehs, lah sahl

security deposit la caution lah ko-syohN

shower la douche lah doosh

stairs l'escalier (m.) lehs-kah-lyay

storage room le débarras *luh day-bah-rah*

tenant le locataire *luh loh-kah-tehr*

terrace la terrasse lah teh-rahs

window la fenêtre lah fuh-nehtr

Caltural Tidbits

France has always enjoyed a renowned, gastronomical reputation. Surprising as it may seem, older French kitchens were somber, dark rooms hidden away in the rear of the house, almost as if they were an embarrassment. In today's French home, however, the kitchen, with its sleek, ultra-modern and dynamic design, holds a place of honor. And what do many American women pay top dollar for in their kitchens? French cabinets that contain shelves, turntables, and compartments to please and thrifl even the most demanding gourmet cook.

All the Comforts of Home

You simply must have a double oven so that you can impress your French business associates with your repertoire of *nouvelle cuisine*. A microwave oven is a must and how about a dishwasher? What about furniture, a television, and a clothes washer and dryer? Just what furniture and appliances come with the property you have purchased or rented? Consult Table 24.2 for a complete list of just about everything there is. Use: *y a-t-il...?* (*ee ah-teel*, Is [Are] there...?) to ask your questions.

Table 24.2 Furniture and Accessories

armchair	un fauteuil	uhN fo-tuhy
bed	un lit	uhN lee
bookcase	une étagère	ewn nay-tah-zhehr
carpet	un tapis	uhN tah-pee
chair	une chaise, un siège	ewn shehz, uhN syehzh
clock	une pendule	ewn pahN-dewl
curtains	des rideaux (m.)	day ree-do
dishwasher	un lave-vaisselle	uhN lahv veh-sehl
dresser	une commode	ewn koh-mohd
dryer	un séchoir, un sèche-linge	uhN say-shwahr, uhN sehsh- laNzh
food processor	un robot multifunctions (m.)	uhN roh-bo mewl-tee-fuhNk- syohN
freezer	un congélateur	uhN kohN-zhay-lah-tuhr
furniture	des meubles (m.)	day muhbl
home appliances	des appareils-électro-ménagers (m.)	day zah-pah-rehy ay-lehk-tro- may-nah-zhay
lamp	une lampe	ewn lahNp
microwave oven	un four à micro-ondes	uhN foor ah mee-kro ohNd
oven	un four	uhN foor
refrigerator	un réfrigérateur	uhN ray-free-zhee-rah-tuhr
rug	un tapis	uhN tah-pee
shades	des stores	day stohr
sofa	un canapé, un divan	uhN kah-nah-pay, uhN dee- vahN

stereo une chaîne stéréo ewn shehn stay-ray-o

stove une cuisinière ewn kwee-zee-nyehr

table une table *ewn tahbl*

night de nuit duh nwee

television une télévision *ewn tay-lay-vee-zyohN*

large screen à grand écran ah grahN day-krahN

VCR un magnétoscope *uhN mah-nyay-toh-skohp*

wardrobe une armoire (f.) ewn nahr-mwahr

washing machine une machine à laver ewn mah-sheen ah lah-vay

Let's Buy Furniture

Suppose you've rented or purchased an unfurnished place. What are some services you'd expect a furniture store to provide?

Read the ad on the following page to find out what attractive offers you could expect from the company.

MOBILIER DE CANNES

Une valuer sûre

Nous vous garantissons gratuitement (free) vos meubles pendant 5 ans et le revêtement de sièges pendant 2 ans contre tout défaut de fabrication

Nous nous déplaçons gratuitement chez vous pour prendre des mesures, établir des devis (estimates), vous conseiller.

Nous vous offrons une garantie tous risques, gratuitement, pendant un an.

Nous reprenous vos vieux meubles lors de l'achat de meubles neufs.

Nous assurons ces services et garanties, sans supplément de prix, dans tous nos magasins, partout en France continentale.

Buying or Renting

Whether you buy or rent there are bound to be certain preferences you'd like to express or particular questions you have. Use the following phrases and expressions to help you get exactly what you want:

I'm looking for...
Je cherche...
zhuh shersh

the classified ads, the real estate advertising

section

les petites annonces, la publicité immobilière lay puh-tee tah-nohNs, lah pew-blee-see-tay ee-

moh-bee-lyehr

a real estate agency une agence immobilière ewn nah-zhahNs ee-moh-bee-lyehr I would like to rent (buy)...
Je voudrais louer (acheter)...
zhuh voo-dreh loo-ay (ahsh-tay)

an apartment, a condominium, a house un appartement, un condominium, une maison uhN nah-pahr-tuh-mahN, uhN kohN-doh-mee-nyuhm, ewn meh-zohN

Is it luxurious? Est-ce de haute prestation? *ehs duh ot prehs-tah-syohN*

Are there break-ins? Y a-t-il des cambriolages? ee ah-teel day kahN-bree-oh-lahzh

Is there time-sharing? Y a-t-il le partage du temps? ee ah-teel luh pahr-tahzh dew tahN What is the rent? Quel est le loyer? kehl eh luh lwah-yay

How much is the maintenance of the apartment (house)? Ça coûte combien l'entretien de l'appartement (de la maison)? sah koot kohN-byaN lahNtr-tyan duh lah-pahr-tuh-mahN(duh lah meh-zohN)

Is... included? ... est compris(e)? ... eh kohN-pree(z) the heat, the electricity le chauffage, l'électricité (f.) luh sho-fahzh, lay-lehk-tree-see-tay

the gas, the air conditioning le gaz, la climatisation luh gahz, lah klee-mah-tee-zah-syohN

How much are the monthly payments? À combien sont les paiements mensuels? ah kohN-byaN sohN lay peh-mahN mahN-swehl

Do I have to leave a deposit? Dois-je payer une caution? dwahzh peh-yay ewn ko-syohN I'd like to take out a mortgage. Je voudrais prendre une hypothèque. zhuh voo-dreh prahNdr ewn nee-poh-tehk.

I'm going to the bank. Je vais à la banque. zhuh veh zah lah bahnk

Armed with a pencil and cup of coffee, you've decided to begin reading the real estate ads. Instantly, you frown and become exasperated at all the unfamiliar jargon. Table 24.3

will help you decode all the abbreviations so that you can determine what exactly is being offered.

1 A Vendre 4 6 8 12 2 MAISON DE CARACTERE, dans village 2 3 kms mer, 8 kms Montpellfer 150m2 habitable, 20m2 patio grand séjour avec cheminée, 4 chambres, mezannine, 9 chauffage électrique, 850.000 francs (85 11 millions) \$140.000. 19 bis, allée du bas 13 Vaupereux Verrière le Buisson 91370 14 Villeneuve-les-Maguelonne France. Tél.

Table 24.3 How to Read a Real Estate Ad

- 1. A vendre—for sale
- 2. maison de caractère—a house with character
- 3. 2 kms mer—2 kilometers from the sea
- 4. 8 kms Montpellier—8 kilometers from the city of Montpellier
- 5. 150m2 habitable—living space of 150.2 meters
- **6.** 20m2 patio—a patio that measures 20.2 meters
- 7. grand séjour avec cheminée—a large living room with a fireplace
- **8.** 4 chambres—4 bedrooms
- 9. mezannine—a landing between the ground and first floors
- 10. chauffage électrique—electric heat
- 11. the price of the house 850.000 francs—in new French currency

85 million—in old French currency

\$140,000—in American dollars

- 12. 19 bis—This street has a #19 and then a second #19 called 19 bis. This is the equivalent of an address that would read 19, followed by a second address that would read 19A.
- 13. allée du bas Vaupereux Verrière le Buisson—the street on which the house is located
- **14.** 91370—a regional code
- 15. Villeneuve-les-Maguelonne France—the city or village in which the house is located
- 16. tél—the phone number to call if you are interested

There's Hope for the Future

A person planning the buy or rent property in the future has to prepare for it financially. In French, the future may be expressed in one of the two following ways.

Aller + *Infinitive*

Since the verb *aller* means *to go*, it is understandable that it is used to express what the speaker is going to do. Since *to go* will be the first verb used, it will have to be conjugated. Refresh your memory:

je vais, tu vas, il/elle/on va, nous allons, vous allez, ils/elles vont

The action that the speaker is going to perform will be expressed by the infinitive of the verb.

Je vais aller en ville. zhuh veh zah-lay ahN veel I'm going to go into the city. Ils vont envoyer la lettre. *eel vohN tahN-vwah-yay lah lehtr* They are going to send the letter.

Today's Plans

Imagine that you are staying with a French family. Everyone is asleep and you want to go out and take care of some personal matters. Write a note in which you list five things you plan to do today.

The Future Tense

The future may also be expressed by changing the verb to the future tense. The future tense tells what the subject will do or what action will take place in future time. The future of regular verbs is formed by adding endings to the infinitive of the verb as shown in Table 24.4. You will notice that the endings for the future resemble the conjugation of the verb avoir (ai, as, a, avons, avez, ont), except for the nous and vous forms where the av (nous avons, vous avez) beginning is dropped.

Table 24.4 The Future


er Verbs	ir Verbs	re Verbs
travailler (to work)	choisir (to choose)	vendre (to sell)
will work	will choose	will sell
je travaillerais zhuh tra-vahy-ray	je choisirai zhuh shwah-zee-ray	je vendrai zhuh vahN-dray
tu travailleras tew trah-vahy-rah	tu choisiras tew shwah-zee-rah	tu vendras tew vahN-drah

(table continued on next page)

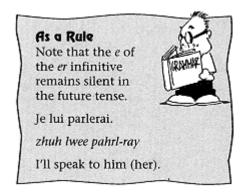
(table continued from previous page)

er Verbs	<i>ir</i> Verbs	re Verbs
il, elle, on travaillera eel (ehl, ohN) trah-vahy-rah	il, elle, on choisira eel (ehl, ohN) shwah-zee-rah	il, elle, on vendra eel (ehl, ohN) vahN-drah
nous travaillerons noo trah-vahy-rohN	nous choisirons noo shwah-zee-rohN	nous vendrons noo vahN-drohN
vous travaillerez voo trah-vahy-ray	vous choisirez voo shwah-zee-ray	vous vendrez vous vous vahN-dray
ils, elles travailler <i>ont</i> eel (ehl) trah-vahy-rohN	ils, elles choisiront eel (ehl) shwah-zee-rohN	ils, elles vendr <i>ont</i> eel vahN-drohN

The Future Tense of Shoe Verbs



Only certain shoe verbs use the changes within the shoe to form all forms of the future tense. All other shoe verbs follow the rules for future formation listed previously.



• Verbs ending in *yer* change *y* to *i* in all forms of the future. There is no more shoe since all verb forms are using *i* instead of *y*. Verbs ending in *ayer* may or may not change *y* to *i*. Both *je paierai* and *je payerai* are acceptable:

j'emplo <i>i</i> erai	nous emplo <i>i</i> erons
zhahN-plwah-ray	noo zahN-plwah-rohN
tu emploieras	vous emplo <i>i</i> erez
tew ahN-plwah-rah	voo zahN-plwah-ray
il, elle, on emplo <i>i</i> era <i>eel (ehl, ohN) ahN-plwah-rah</i>	ils, elles emplo <i>i</i> eront eel (ehl) ahN-plwah-rohN

• Verbs ending in e + consonant + er (but not $\acute{e} + consonant + er$) change silent e to \acute{e} in the future. Once again, there will be no more shoe, since changes are made in all forms:

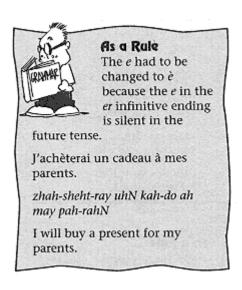
j'achèterai zhah-sheh-tray nous achèterons noo zah-sheh-trohN

tu achèteras tew ah-sheh-trah

vous achèterez voo zah-sheh-tray

il, elle, on achètera eel (ehlO, (ohN) ah-sheht-rah

ils, elles achèteront eel (ehl) ah-sheh-trohN



• The verbs *appeler* and *jeter*, double their consonants in the shoe in the present, and do the same in all forms of the future:

j'appe <i>ll</i> erai <i>zhah-pehl-ray</i>	nous appellerons noo zah-pehl-rohN
tu appelleras tew ah-pehl-rah	vous appellerez voo zah-pehl-ray
il, elle, on appe <i>ll</i> era eel (ehl, ohN) ah-pehl-rah	ils, elles appe <i>ll</i> eront <i>eel (ehl) ah-pehl-rohN</i>
je jetterai zhuh zheh-tray	nous jetterons noo zheh-trohN
tu jetteras tew zheh-trah	vous jetterez voo zheh-tray
il, elle, on jettera eel (ehl, ohN) zheh-trah	ils, elles jetteront eel (ehl) zheh-trohN

Verbs Irregular in the Future

The verbs in Table 24.5 have irregular stems in the future tense. Simply add the future endings to these stems to get the correct future form. Complete the chart with the correct form of the future tense:

Table 24.5 Verbs Irregular in the Future

Infinitive	Stem	
avoir (to have)	aur-(ohr)	tu
devoir (to have to)	devr- (duhv)	nous
envoyer (to send)	enverr- (ahN-vuhr)	il
être (to be)	ser- (sehr)	elles
faire (to make, do)	fer- (fuhr)	je

pouvoir (to be able to)	pourr- (poor)	vous
recevoir (to receive)	recevr- (ruh-suhvr)	nous
savoir (to know)	saur- (sohr)	ils
venir (to come)	viendr- (vyaNdr)	tu
voir (to see)	verr- (vuhr)	je
vouloir (to want)	voudr- (voodr)	elle

What Are the Conditions?

Would you like a big or small house? Would you like it furnished or unfurnished? How about a swimming pool? The conditional is a mood in French that expresses what the speaker *would* do or what *would* happen under certain circumstances. The conditional of the verb *vouloir* or *aimer* is frequently used to express what the speaker *would like*:

Je voudrais (J'aimerais) louer un appartement. zhuh voo-dreh (zhehm-ray) loo-ay uhN nah-pahr-tuh-mahN I would like to rent an apartment.


Formation of the Conditional

The conditional is formed with the same stem that was used to form the future, whether you are using a regular, irregular, or shoe verb. The endings for the conditional, however, are different. They are exactly the same as the endings for the imperfect. So, in other words, to form the conditional start with the future stem and add the imperfect endings shown in Table 24.6. For *re* verbs, drop the final *e* from the infinitive before adding the appropriate ending.

Table 24.6 The Conditional of Regular Verbs

er Verbs	ir Verbs	re Verbs
travailler (to work)	choisir (to choose)	vendre (to sell)
would work	would choose	would sell
je travaillerais zhuh tra-vahy-reh	je choisirais zhuh shwah-zee-reh	je vendrais zhuh vahN-dreh
tu traveillerais tew trah-vahy-vahy-reh	tu choisirais tew shwah-zee-reh	tu vendrais tew vahN dreh
il, elle, on travillenait eel, ehl, onN trah-vahy-reh	il, elle, on choisirait eel, ehl, ohN shwah-zee-reh	il, elle, on vendrait eel, /ehl, ohN vahN-dreh
nous travaillerions trah-vahy-ryohN	nous choisrions noo shwah-zee-ryohN	nous vendrions noo vahN-dryohN
vous travaileriez voo trah-vahy-ryay	vous choisiriez voo shwah-zee-ryay	vous vendriez voo vahN-dryay
ils, elles travailler <i>aient</i> eel, ehl trah-vahy-reh	ils, elles choisiraient eel, ehl shwah-zee-reh	ils, elles vendraient eel, ehl vahN-dreh

The Conditional of Shoe Verbs



Only certain shoe verbs use the changes within the shoe to form all forms of the conditional. All other shoe verbs follow the rules for conditional formation previously listed.

• Verbs ending in *yer* change *y* to *i* in all forms of the conditional. There is no more shoe since all verb forms are using *i* instead of *y*. Verbs ending in *ayer* may or may not change *y* to *i*. Both *je paierais* and *je payerais* are acceptable.

j'emplo*i*erais *zhahN-plwah-reh*

nous emplo*i*erions noo zahN-plwah-ryohN


tu emplo*i*erais *tew ahN-plwah-reh*

vous emplo*i*eriez *voo zahN-plwah-ryay*

il, elle, on emplo*i*erait *eel (ehl, ohN) ahN-plwah-reh*

ils, elles emplo*i*eraient *eel (ehl) ahN-plwah-reh*

• Verbs ending in e + consonant + er (but not $(\acute{e} + consonant + er)$)) change silent e to \acute{e} in the conditional. Once again, there will be no more shoe, since changes are made in all forms.



j'achèterais zhah-sheh-treh nous achèterions noo zah-sheht-ryohN

tu achèterais tew ah-sheh-treh vpus achèteriez voo zhah-sheht-ryay

il, elle, on achèterait eel (ehl, ohN) ah-sheh-treh

ils, elles achèteraient eel (ehl) ah-sheh-treh

• The verbs *appeler* and *jeter*, double their consonants in the shoe in the present, and do the same in all forms of the conditional:

j'appe*ll*erais *zhah-pehl-reh*

tu appellerais tew ah-pehl-reh

il, elle, on appe*ll*erait *eel (ehl, ohN) ah-pehl-reh*

nous appellerions noo zah-pehl-ryohN

vous appelleriez voo zah-pehl-ryay

ils, elles appelleraient eel (ehl) ah-pehl-reh

je jetterais	nous jetterions
zhuh zheh-treh	noo zheht-ryohN
tu jetterai	vous jetteriez
tew zheh-treh	voo zheht-ryay
il, elle, on jetterait eel (ehl, ohN) zheh-treh	ils, elles jettraient eel (ehl) zheh-treh

Irregular Verbs in the Conditional

The verbs in Table 24.7 have irregular stems in the conditional. To complete the chart simply add the conditional endings to these stems to get the correct conditional form.

Table 24.7 The Conditional of Irregular Verbs

Infinitive	Stem	
avoir (to have)	aur- (ohr)	tu
devoir (to have to)	devr- (duhv)	nous
envoyer (to send)	enverr- (ahN-vuhr)	il
être (to be)	ser- (sehr)	elles
faire (to make, do)	fer- (fuhr)	je
pouvoir (to be able to)	pourr- (poor)	vous
recevoir (to receive)	recevr- (ruh-suhvr)	nous
savoir (to know)	saur- (sohr)	ils
venir (to come)	viendr- (vyaNdr)	tu
voir (to see)	verr- (vuhr)	je
vouloir (to want)	voudr- (voodr)	elle

What Would You Do?

Dreams are wonderful. Write a list of things you would do if you won the lottery tomorrow.

The Least You Need to Know

- The future is usually formed by adding appropriate endings to the infinitive
- The conditional is formed by using the future stem (usually the infinitive) and the imperfect endings.

Chapter 25 Money Matters



In This Chapter

- > Banking terms
- > Stock market terms
- > The subjunctive

Chapter 24 prepared you for an extended stay in a French-speaking country. You learned the words and phrases you would need if you wanted to rent an apartment or condominium or even buy a house. You know how to describe the features you need to live comfortably whether it includes a gourmet kitchen with a breakfast nook or a living room with cathedral ceilings.

This final chapter is for anyone who must make a trip to the bank: a tourist who wants to change money, a business person with financial obligations, an investor with monetary concerns, or someone who is interested in purchasing real estate or a business. You will also learn how to express your specific, personal needs by using the subjunctive.

Get Me to the Bank

There are many reasons for a person in a foreign country to stop in a bank. The most common one is to exchange money (banks do give a very favorable rate of exchange). But perhaps you have greater goals; maybe you want to purchase real estate, set up a business, make investments, dabble in the stock market, or stay a while and open a savings and checking account. If so, then you will need to familiarize yourself with some, or all of the phrases provided in the mini-dictionary of banking terms in Table 25.1.

French banks can open anywhere between 8 a.m. and 9 a.m. and close between 3 p.m. and 5 p.m. Some banks close during the lunch break, which can last as long as two hours.

Table 25.1 Mini-Dictionary of Banking Terms

un distributeur automatique de billets, un guichet automatique de banque	uhN dee-stree-bew-tuhr o- to-mah-teek duh bee-yeh, uhN gee-sheh o-to-mah- teek duh bahNk
le solde	luh sohld
la banque, la caisse d'épargne	lah bahNk, lah kehs day- pahr-nyuh
le livret d'épargne	luh lee-vreh day-pahr-nyuh
le billet, la coupure	luh bee-yeh, lah koo-pewr
emprunter	ahN-pruhN-tay
la succursale	lah sew-kewr-sahl
l'argent liquide (m.)	lahr-zhahN lee-keed
toucher, encaisser	too-shay, ahN-keh-say
la marge brute	lah mahrzh brewt
la caisse	lah kehs
le change	luh shahnzh
la monnaie	lah moh-neh
le chèque	luh shehk
	billets, un guichet automatique de banque le solde la banque, la caisse d'épargne le livret d'épargne le billet, la coupure emprunter la succursale l'argent liquide (m.) toucher, encaisser la marge brute la caisse le change la monnaie

(table continued on next page)

(table continued from previous page)

checkbook le carnet de chèques, le chéquier luh kahr-neh duh shehk luh

shay-kyay

checking account le compte-chèques, le compte-

courant

luh kohNt shehk, luh kohNt

koo-rahN

credit le crédit luh kray-dee

currency la monnaie lah moh-neh

customer le (la) client(e) luh (lah) klee-yahN(t)

debt la dette lah deht

deposit le dépôt, le versement luh day-po, luh vehrs-

mahN

to deposit déposer, verser day-po-zay, vehr-say

down payment l'acompte (m.), les arrhes (f.) lah-kohNt, lay zahr

employee l'employé(e) lahN-plwah-yay

endorse endosser ahN-doh-say

exchange rate le cours du change luh koor dew shahNzh

final payment le versement de libération, le

versement final

luh vehrs-mahN duh leebay-rah-syohN, luh vehrs-

mahN fee-nahl

guarantee la caution lah ko-syohN

holder le titulaire luh tee-tew-lehr

installment payment le versement échelonné luh verhs-mahN aysh-loh-

nay

interest l'intérêt (m.) laN-tay-reh

compound composé kohN-po-zay

interest rate le taux d'intérêt luh to daN-tay-reh

invest placer plah-say

investment le placement luh plahs-mahN

loan l'emprunt (m.), le prêt lahN-pruhN, luh preh

take out a loan faire un emprunt fehr uhN nahN-pruhN

long term à long terme ah lohN tehrm

manage gérer zhay-ray

money exchange bureau le bureau de change luh bew-ro duh shahNzh

monthly statement le relevé mensuel luh ruh-lvay mahN-swehl

(table continued from previous page)

mortgage l'hypothèque (f.) lee-poh-tehk

open account le compte courant luh kohNt koo-rahN

overdraft le découvert luh day-koo-vehr

overdrawn check le chèque sans provision luh shehk sahN proh-vee-

zyohN

pay cash payer comptant peh-yay kohN-tahN

payment le versement, le paiement luh vehrs-mahN, luh peh-

mahN

percentage le pourcentage luh poor-sahN-tahzh

promissory note le billet à ordre luh bee-yeh ah ohrdr

purchase l'achat (m.) lah-shah

quarter le trimestre luh tree-mehstr

receipt le reçu, la quittance luh ruh-sew, lah kee-tahNs

revenue le revenu luh ruhv-new

safe le coffre-fort *luh kohfr-fohr*

sale la vente lah vahNt

save économiser, épargner ay-koh-noh-mee-zay, ay-

pahr-nyay

savings account le compte d'épargne luh kohNt day-pahr-nyuh

short term à court terme ah koor tehrm

to sign signer see-nyay

signature la signature lah see-nyah-tewr

sum la somme lah sohm

teller le caisser, la caissière *luh keh-syay, lah keh-syehr*

total le montant *luh mohN-tahN*

transfer le virement luh veer-mahN

traveler's check le chèque de voyage luh shehk duh vwah-yahzh

void annulé ah-new-lay

window le guichet luh gee-sheh

withdraw retirer ruh-tee-ray

Money can also be exchanged at *un bureau de change*. These money exchanges can be found all over the streets of Paris and in other countries as well. Some offer excellent rates while others charge exorbitant commissions. It is always wise to investigate a few first.

You will notice that this receipt, from the airport where rates are not very good, shows a 15FF commission (about \$2.50) for an exchange of \$45. The worst exchange rates are given by hotels, so avoid them whenever possible.



Transactions I Need to Make

If you're planning on a trip to the bank, these phrases will be most helpful in common, everyday banking situations: making deposits and withdrawals, opening a checking account, or taking out a loan:

Quelles sont les heures d'ouverture et de fermeture? *kehl sohN lay zuhr doo-vehr-tewr ay duh fehr-muh-tewr* What are the banking hours?

Je voudrais... faire un dépôt (un versement).

fehr un day-po (unN vehrs-mahN)

zhuh voo-dreh make a deposit

zhuh voo-dreh make a deposit.
I would like...

faire un retrait. faire un paiement (un versement). fehr uhN ruh-treh fehr up peh-mahN (uhN vehrs-mahN)

make a withdrawal. make a payment.

faire un emprunt. toucher un chèque. fehr uhN nahN-pruhN too-shay uhN shehk

take out a loan. cash a check.

ouvrir un compte. *oo-vreer uhN kohNt* open an account.

fermer un compte. fehr-may uhN kohNt close an account.

changer de l'argent. shahN-zhay duh lahr-zhahN change some money.

Est-ce que je recevrai un relevé mensuel? ehs-kuh zhuh ruh-sehv-ray uhN ruh-lvay mahN-swehl? Will I get a monthly statement?

Quel est le cours du change aujourd'hui? kehl eh luh koor dew shahNzh o-zhoor-dwee What is today's exchange rate?

Avez-vous un distributeur (guichet) automatique de billets? ah-vay voo uhN dee-stree-bew-tuhr (gee-sheh) o-to-mah-teek duh bee-yeh Do you have an automatic teller machine?

Comment s'en sert-on? kohN-mahN sahN sehr-tohN How does one use it?

Je voudrais prendre un emprunt personnel. zhuh voo-dreh prahNdr uhN nahN-pruhN pehr-soh-nehl I'd like to make a personal loan.

Je voudrais prendre une hypothèque. zhuh voo-dreh prahNdr ewn nee-poh-tehk I'd like to take out a mortgage.

Quelle est la période d'amortissement? kehl eh lah pay-ryohd dah-mohr-tees-mahN What is the time period of the loan?

À combien sont les paiements mensuels? *ah kohN-byaN sohN lay peh-mahN mahN-swehl* How much are the monthly payments?

Quel est le taux d'intérêt? kehl eh luh to daN-tay-reh What is the interest rate?

Quand faut-il commencer à faire des paiements? *kahN fo-teel koh-mahN-say ah fehr day peh-mahN* When is it necessary to start making payments?

Cultural Tidbits

One hundred centimes make up the French franc. The following denominations are currently used:

5, 10, 20-copper-colored centime coins

50 centime coin (1/2 franc), 1, 2, 5-silver-colored franc coins

10 franc-copper-colored coin

20, 50, 100, 500 franc bills (which are very colorful and depict historic people and monuments)

I Need More Money

Everyone needs more money. It seems that the more you have the more you want. In Chapter 20 we have seen that the verb *devoir* followed by the infinitive can be used to express need. Another way of expressing that someone *needs to* or *must* do something is to use the expression *il faut que*... (eel fo kuh)—*it is necessary that. Il faut que* and other expressions showing necessity are followed by a special verb form called the subjunctive.

The subjunctive is a mood, not a tense, and expresses wishing, wanting, emotion, and doubt. It is used after many expressions showing uncertainty and certain conjunctions, as well. Those applications will not be treated in this book.

Since the subjunctive is not a tense (a verb form indicating time), the present subjunctive can be used to refer to actions in the present or the future. The past subjunctive will not be treated in this book, since its use is limited.

In order to use the subjunctive there must be certain conditions:

- Two different clauses must exist with two different subjects.
- The two clauses must be joined by que.
- One of the clauses must show need, necessity, emotion, or doubt.

Il faut que je travaille dur. *eel fo kuh zhuh trah-vahy dewr* I (I'll) have to work hard.

Il faut que nous téléphonions à notre agent. *eel fo kuh noo tay-lay-fohn-yohN ah nohtr ah-zhahN* We (We'll) have to call our agent.

Il faut qu'ils se reposent. *eel fo keel suh ruh-poz* They (They'll) have to rest.

Formation of the Present Subjunctive


To form the present subjunctive of regular verbs, and some irregular verbs, as shown in Table 25.2, drop the *ent* ending from the *ils* (*elles*) form of the present and add these endings:

je	e	nous	ions
tu	es	vous	iez
il, elle, on	e	ils, elles	ent

Table 25.2 The Present Subjunctive of Regular Verbs

er Verbs	ir Verbs	re Verbs
parler	finir	attendre
ils parl ent	ils finissent	ils attendent
que je parle kuh zhuh pahrl	que je finisse kuh zhuh fee-nees	que j'attende kuh zhah-tahNd
que tu parles kuh tew pahrl	que tu finisses kuh tew fee-nees	que tu attendes que tew ah-tahNd
qu'il parle keel pahrl	qu'il finisse keel fee-nees	qu'il attende keel ah-tahNd
que nous parlions kuh noo pahr-lyohN	que nous finissions kuh noo fee-nee-syohN	que nous attendions kuh noo zah-tahN-dyohN
que vous parliez kuh voo pahr-lyay	que vous finissiez kuh voo fee-nee-syay	que vous attendiez kuh voo zah-tahN-dyay
qu'ils parlent keel pahrl	qu'ils finissent keel fee-nees	qu'ils attendent keel zah-tahNd

Shoe Verbs



Shoe verbs and verbs that are conjugated like shoe verbs follow the shoe rule when forming the subjunctive:

Boire ils boivent

...que je boive ...que nous buvions

...que tu boives ...que vous buviez

...qu'il boive ...qu'ils boivent

Prendre ils prenn<u>ent</u>

...que je prenne ...que nous prenions

...que tu prennes ...que vous preniez

...qu'il prenne ...qu'ils prennent

Manger ils mangent

...que je mange ...que nous mangions

...que tu manges ...que vous mangiez

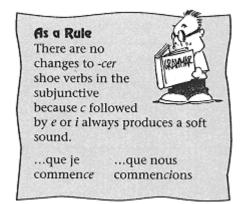
...qu'il mange ...qu'ils mangent

Envoyer ils envoi<u>ent</u>

...que je envoie ...que nous envoyions

...que tu envoies ...que vous envoyiez

...qu'il envoie ...qu'ils envoient



Acheter ils achetent

...que je achète ...que nous achetions

...que tu achètes ...que vous achetiez

...qu'il achète ...qu'ils achètent

Preferer ils préfèr<u>ent</u>

...que je préfère ...que nous préférions

...que tu préfères ...que vous préfériez

...qu'il préfère ...qu'ils préfèrent

Appeler ils appellent

...que j'appelle ...que nous appelions

...que tu appelles ...que vous appeliez

...qu'il appelle ...qu'ils appellent

Verbs Irregular in the Subjunctive

...qu'il ait (ay)

Some verbs follow no rules and must be memorized. The ones that will prove to be most useful are:

Aller ...que j'aille (ahy) ...que nous allions (ah-lyohN) ...que tu ailles (ahy) ...que vous alliez (ah-lyay) ...qu'il aille (ahy) ...qu'ils aillent (ahy) Vouloir ...que je veuille (vuhy) ...que nous voulions (voo-lyohN) ...que tu veuilles (vuhy) ...que vous vouliez (voo-lyay) ...qu'il veuille (vuhy) ...qu'ils veuillent (vuhy) Faire ...que je fasse (fahs) ...que nous fassions (fah-syohN) ...que tu fasses (fahs) ...que vous fassiez (fah-syay) ...qu'il fasse (fahs) ...qu'ils fassent (fahs) **Pouvoir** ...que je puisse (pwees) ...que nous puissions (pwee-syohN) ...que tu puisses (pwees) ...que vous puissiez (pwee-syay) ...qu'il puisse (pwees) ...qu'ils puissent (pwees) Savoir ...que je sache (sahsh) ...que nous sachions (sah-shyohN) ...que tu saches (sahsh) ...que vous sachiez (sah-shyay) ...qu'ils sachent (sahsh) ...qu'il sache (sahsh) Avoir ...que j'aie (ay) ...que nous ayons (ay-yohN) ...que tu aies (ay) ...que vous ayez (ay-yay)

...qu'ils aient (ay)

Etre

...que je sois (swah) ...que nous soyons (swah-yohN)

...que tu sois (swah) ...que vous soyez (swah-yay)

...qu'il soit (swah) ...qu'ils soient (swah)

What Do You Have to Do?

Do you have a million things to do this afternoon? Me too. There's no escaping the necessary hassles and chores of our daily routine. Express what these people have to do using *il faut que* + *subjunctive*:

Example: il/travailler Il faut qu'il travaille.

nous/préparer le dîner je/se lever de bonne

heure

elle/finir son travail il/aller à la banque

ils/attendre un coup de

téléphone

vous/être en ville à midi

je/téléphone à mon bureau tu/acheter un cadeau

vous/accomplir beaucoup elles/prendre un taxi

tu/descendre en ville nous/faire les courses

Other Expressions of Need Taking the Subjunctive

Il faut que is a very common expression used with the subjunctive. There are, however, many expressions that you might use that will require the subjunctive. In order to speak properly, you should familiarize yourself with them:

Il est impératif que... eel eh taN-pay-rah-teef kuh

It is important that... Il est important que... eel eh taN-pohr-tahn kuh

It is necessary that... Il est nécessaire que... eel eh nay-seh-sehr kuh

It is preferable that... Il est préférable que... eel eh pray-fay-rahbl kuh

It is urgent that... Il est urgent que... eel eh tewr-zhahN kuh

It is better that... Il vaut mieux que... eel vo myuh kuh

The Least You Need to Know

- French banks are modern, efficient, and provide the same services as ours.
- The subjunctive is used to express need.

PART 6 ANSWER KEY



Answer key

Chapter 2

Practice Makes Perfect

1. ay-reek luh pahrk

2. koh-leht lah-pyehr

3. mee-shehl luh-shyaN

4. ah-laN luh-shah

5. ah-nyehs luh-loo

6. roh-lahN lah-moosh

7. pah-treek luh-buhf

8. soh-lahNzh lah-foh-reh

9. fee-leep luh-behk

10. floh-rahNs lah-vee-nyuh

11. moh-neek luh pohN

12. doh-mee-neek lah-fohN-tehn

13. dah-nyehl la toor

14. zhahN lah vahsh

15. zhahn lah-ree-vyehr

16. ew-behr lah fluhr

Chapter 3

How Much Do You Understand Already?

1. The blouse is orange.

4. The guide is capable.

2. The service is horrible.

5. The client (customer) is certain (sure).

3. The excursion is impossible.

This Is Easy

1. The waiter helps the tourist.

2. Mom prepares soup and salad.

3. The mechanic repairs the motor.

4. The baby watches television.

5. The tourist reserves the room.

6. The guide recommends the cafe.

7. The employee sells the merchandise.

8. The child adores modern music.

9. The actor prefers Italian opera.

10. The family wants the comfortable hotel.

Give Your Opinions

1. Le jardin splendide.

6. Le théâtre est ancien.

2. La fontaine est superbe.

7. La cathédrale est magnifique.

3. L'artiste est populaire.

8. L'acteur est fatigué.

4. La musique est splendide.

9. L'hôtel est élégant.

5. Le restaurant est élégant.

10. L'opéra est amusant.

Are You Well Read?

1. The Savage

10. The Miserable People

2. The Human Comedy

11. Dangerous Affairs

3. Artificial Paradise

12. The Human Condition

4. The Stranger

13. The Hypochondriac

5. The Infernal Machine

14. Spectacle (Show)

6. Terrible Children

15. Confessions

7. The Vagabond

16. Nausea

8. The Sentimental Education

17. Philosophical Letters

9. The Pastoral Symphony

18. The Joy of Living

Chapter 4

Putting Your Idioms to Use I (Sample responses)

5. en avion **8.** en bateau

2. en voiture

6. à pied

9. en bus

3. en taxi

7. en bateau

10. à pied

4. en voiture

Putting Your Idioms to Use II

5. tout à l'heure

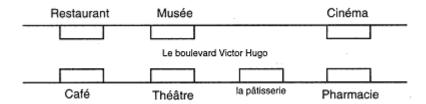
1. au revoir

2. tout de suite 6. de temps en temps (de temps à autre)

3. en retard 7. du matin au soir

4. de bonne heure 8. à demain

Putting Your Idioms to Use III



Putting Your Idioms to Use IV (Sample responses)

Jamais de la vie

Bien sûr

Bien entendu

Tant pis

D'accord

Au contraire

Putting Your Idioms to Use V

3. j'ai faim **5.** j'ai tort **7.** j'ai raison

2. j'ai chaud 4. j'ai soif 6. j'ai trente ans 8. j'ai froid

Putting Your Idioms to Use VI (Sample responses)

4. mauvais

2. du soleil 5. frais

3. beau

Chapter 5

A Proper Workout with Your Dictionary

3. lumière **5.** puits

2. renvoyer, congédier 4. allumer 6. bien

Chapter 6

He Is/She Is

1. avocate

2. dentiste

3. coiffeuse

4. facteur

5. bouchère

6. étudiant

7. chef

8. électricienne

9. infirmière

10. pompier

11. patron

12. mannequin

13. pâtissier

14. médecin

15. ouvrier

Now There's More Than One

Je vois les boutiques.

Je vois les croix.

Je vois les restaurants.

Je vois les palais.

Je vois les automobiles.

Je vois les tapis.

Je vois les magazines.

Je vois les autobuss.

Practice Those Plurals

1. les châteaux

5. les colis

2. les lunettes

6. les palais

3. les gens

7. les ciseaux

4. les journaux

8. les joujoux

What Have You Learned about Gender?

- 1. female
- 2. female/male

Chapter 7

Tu versus Vous

vous doctor cousin tu friend tu salesman vous woman vous two friends vous policeman vous friends vous

Il, Ils, Elle, Elles

il Charles Lucie et Sylvie elles Berthe elle Pierre il Luc et Henri ils ils Robert et Suzette Janine, Charlotte, Michèle et Roger ils Paul, Roland et Annick ils La fête ils Le bal costumé il La musique et le décor ils es vêtements ils Le travail et le coût ils La cuisine et la nourriture elles L'ambiance elle L'hôte et l'hôtesse ils

Conjugation 101

3. cherchons **5.** louez

2. demandent 4. accompagne 6. présentent

Conjugation 102

- 1. finissons
- 5. réussit
- 2. réfléchit
- **6.** choisis
- 3. jouissent
- 7. agissez
- **4.** applaudis
- 8. remplissent

Conjugation 103

- 1. attends
- **3.** perdons
- **5.** entend

- 2. descendent
- 4. répondez
- 6. rends

Ask Me if You Can

1. Nous parlons trop?

Nous parlons trop, n'est-ce pas?

Est-ce que nous parlons trop?

Parlons-nous trop?

2. Il descend souvent en ville?

Il descend souvent en ville, n'est-ce pas?

Est-ce qu'il descend souvent en ville?

Descend-il souvent en ville?

3. Vous accomplissez beaucoup?

Vous accomplissez beaucoup, n'est-ce pas?

Est-ce que vous accomplissez beaucoup?

Accomplissez-vous beaucoup?

4. Marie téléphone toujours à sa famille?

Marie téléphone toujours à sa famille, n'est-ce pas?

Est-ce que Marie téléphone toujours à sa famille?

Marie téléphone toujours à sa famille?

5. Tu attends toujours les autres?

Tu attends toujours les autres, n'est-ce pas?

Est-ce que tu attends toujours les autres?

Attends-tu toujours les autres?

6. Les garçons jouent au tennis?

Les garçons jouent au tennis, n'est-ce pas?

Est-ce que les garçons jouent au tennis?

Les garçons jouent-ils au tennis?

7. Elles écoutent le guide.

Elles écoutent le guide, n'est-ce pas?

Est-ce qu'elles écoutent le guide?

Écoutent-elles le guide?

8. Luc et Anne semblent heureux?

Luc et Anne semblent heureux, n'est-ce pas?

Est-ce que Luc et Anne semblent heureux?

Luc et Anne semblent-ils heureux?

Chapter 8

Ask Away (Sample responses)

- **1.** Robert est d'où? Il voyage avec qui? Il voyage où? Comment est-ce qu'il voyage? Ils passent combien de mois en France? Où est-ce qu'ils passent deux mois? Qu'est-ce qu'ils désirent visiter? Quand retournent-ils à Pittsburgh?
- **2.** Tu t'appelles comment? Tu es d'où? Qu'est-ce que tu cherches? Pourquoi? Tu désires pratiquer quoi? Quand parles-tu anglais? Qu'est-ce que tu adores? Comment es-tu?

Chapter 9

Express These Relationships

1. La mère de Michael

4. L'oncle du garçon

2. Le père d'André et de Marie

5. Le grand-père de la famille

3. Les grands-parents des jeunes

filles

6. Le frère de l'enfant.

State Your Preference (Sample responses)

1. Mes actrices favorites sont...

4. Mon sport favori est...

2. Ma chanson favorite est...

5. Ma couleur favorite est...

3. Mes restaurants favoris sont...

6. Mon film favori est...

Can You (Sample responses)

- 1. Permettez-moi de me présenter. Je m'appelle...
- **2.** Vous connaissez mon (ma)...?
- 3. Je vous présente mon (ma)...
- **4.** Je suis enchanté(e).

5. Moi de même.			

Using Avoir

4. ont l'occasion de

1. as le temps

2. a l'habitude de 5. ai l'intention de

3. avez de la chance **6.** a lieu

Complete the Descriptions (Sample responses)

4. belles, extraordinaires

1. grande, magnfique

2. bons, intéressants **5.** grand, superbe

3. jeune, intelligent

Personal Ads

- **1.** A 25-year old French man who has charm and is romantic and cultured seeks a young French girl who likes to go out.
- **2.** A tall, 26-year old seductive, sincere, intelligent, American male in a good financial position seeks a French girl who speaks English.
- **3.** Francine, a 35-year old simple, calm, devoted, charming technician, who is a divorced mother, seeks a stable, courteous man who likes children, nature, and a quiet life.
- **4.** A single, 27-year old nice, dynamic, sentimental blonde dentist seeks a young, tender girl who want a long-lasting, serious relationship.
- **5.** Alexis, a 30-year old, elegant, charming, sincere, courteous, generous engineer seeks a single, simple, natural young woman for a lasting relationship.
- **6.** A distinguished, refined, generous, easy-going, good-looking, 30-year old businessman who loves the finer things in life seeks to give a gratifying, envied lifestyle to a 20–25-year old woman.

Chapter 10

Airline Advice

- 1. Take only one carry-on into the cabin. Any dangerous articles will be removed from it at the security check.
- **2.** Choose sturdy bags that lock. Place identification on the outside and inside of all bags. Don't put anything of value in your bags that will be placed in the hold. Carry on anything important.

Signs Everywhere

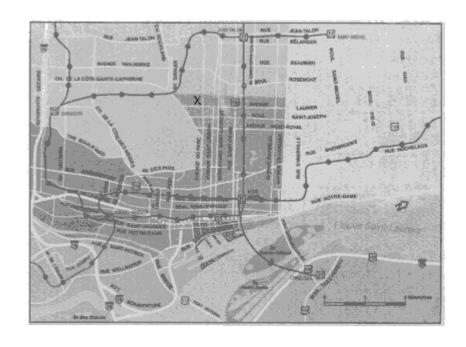
3. a **5.** b

2. e **4.** f **6.** d

Using Commands

VERB	TU	VOUS	MEANING
aller	Va!	Allez!	Go!
continuer	Continue!	Continuez!	Continue!
descendre	Descends!	Descendez!	Go down!
marcher	Marche!	Marchez!	Walk!
monter	Monte!	Montez!	Go Up
passer	Passe!	Passez!	Pass
prendre (ch.11)	Prends!	Prenez!	Take!
tourner	Tourne!	Tournez!	Turn!
traverser	Traverse!	Traversez!	Cross!

Get There!



Chapter 11

Using quel

1. Quel train?

5. Quelle voiture?

2. Quelle couleur?

6. Quelles cassettes?

3. Quelles blouses?

7. Quel match?

4. Quels journaux?

8. Quels plats?

What's Your Number?

1. quarante-cinq, soixante-sept, quatre-vingt-neuf, soixante-dix-sept

- 2. quarante-huit, vingt et un, quinze, cinquante et un
- **3.** quarante-six, seize, quatre-vingt-dix-huit, treize
- **4.** quarante-trois, onze, soixante-douze, quatre-vingt-quatorze
- 5. quarante et un, trente-quatre, quatre-vingts, soixante et un
- **6.** quarante-deux, quatre-vingt-cinq, cinquante-neuf, deux

Chapter 12

Just in Case

What to do in case of a fire:

If you can't control the fire you should close the door to your room and go to the exit by following the floor lights. Tell reception.

If a fire alarm sounds do the same as above. If the corridor or stairs are impassible due to smoke: stay in your room, show your presence at a window, and wait for the firefighters.

Using cer Verbs

4. avance

2. renonçons

5. annoncent

3. remplaces

Using ger Verbs

1. range

4. nagez

2. déranges

5. arrangent

3. partageons

Using yer Verbs

1. paies (payes)

4. nettoie

2. emploie

5. essaie (essaye)

3. ennuyez

Using e+Consonant+er Verbs

1. promène

4. jette

2. appelez

5. amenons

3. enlève

Using é+Consonant+er Verbs

1. célèbre

4. espèrent

2. Répétez

5. posséde

3. protégeons

Chapter 13

The Forecast

Lille—Il fait froid. Le ciel est clair. Il fait un.

Reims—Il fait du vent. Il fait froid. Il fait trois.

Strasbourg—Il fait froid, mais beau. Il fait moins un.

Paris—Il y a des nuages. Il fait froid. Il fait du vent. Il fait cinq.

Tours—Il fait frais. Il y a des nuages. Il fait huit.

Nice—Le temps est variable et il fait du vent. Il fait quinze.

What's the Date?

- 1. le cinq août
- 2. le huit août
- **3.** le quatorze août

- 4. le six août
- 5. le vingt et un août
- **6.** le trente et un juillet

Using faire

- 1. font un voyage
- 2. faites la queue
- 3. fais venir
- 4. faisons une promenade

- 5. fait la connaissance de
- **6.** fais des achats (emplettes)
- 7. fait attention
- 8. font une partie de

Chapter 14

Je vois un défilé

Je vois une fontaine

Je vois des animaux

Je vois des vitraux

Je vois un jardin

Je vois des fleurs

Making Suggestions (Sample responses)

- 1. On fait un pique-nique? Faisons un pique-nique.
- 2. On marche sur les quais? Marchons sur les quais.
- **3.** On regarde les expositions? Regardons les expositions.
- **4.** On fait une croisière? Faisons une croisière.
- 5. On va au jardin? Allons au jardin.

Where Are You Going?

- **6.** Je vais en Angleterre.
- 1. Je vais en Espagne.

2. Je vais en Chine.

- 7. Je vais en Égypte.
- **3.** Je vais au Mexique.
- 8. Je vais en France.
- 4. Je vais en Russie.
- **9.** Je vais aux États-Unis.



Using y (Sample responses)

1. J'y vais.

4. Je vais y descendre.

2. J'y reste.

5. Je vais y dîner.

3. Je n'y passe pas mes vacances.

6. Je ne vais pas y penser.

Make a Suggestion

1. Voyageons-y. N'y voyageons pas.

2. Allons-y. N'y allons pas.

3. Restons-y. N'y restons pas.

4. Passons-y la journée. N'y passons pas la journée.

5. Assistons-y. N'y assistons pas.

Chapter 15

What Do You Put On? (Sample responses)

Work—Je mets une robe, des bas, des chaussures, un bracelet, une montre, une bague et un collier.

Beach—Je mets un bikini et des sandales.

Dinner party—Je mets une robe du soir, des bas, des chaussures et des bijoux.

Friend's house—Je mets un jean, une chemise, des chaussettes, des tennis et une montre.

Skiing—Je mets un pantalon, un pull, des chaussettes, des chaussures, un manteau, un chapeau et des gants.

Using Direct Object Pronouns (Sample responses)

1. Je l'aime. **4.** Je les regarde.

2. Je ne les prends pas. 5. Je ne l'achète pas.

3. Je la choisis. **6.** Je ne l'adore pas.

Using Indirect Object Pronouns

1. Offre-lui une montre.

4. Offre leur des robes.

2. Offre-leur un tableau. **5.** Offre-lui un bracelet.

3. Offre leur des cravates. **6.** Offre lui un pull.

Chapter 16

Where are you going?

Je vais à l'épicerie.

Je vais à la pâtisserie.

Je vais à la boucherie.

Je vais à la fruiterie.

Je vais à la poissonerie.

Je vais àu magaxin de vins.

Je vais à la confiserie.


Je vais à la crémerie.

Getting What You Want

Pourriez-vous me donner...s'il vous plaît.

- 1. cinq cents grammes de jambon
- 2. un litre de soda
- 3. une tablette de chocolat
- **4.** une boîte de biscuits
- 5. un sac de bonbons
- **6.** deux cent cinquante grammes de dinde

It's a Puzzle to Me



Chapter 17

Which Restaurant?

- 1. fine traditional cooking
- 2. French cooking and Lebanese specialties
- 3. seafood
- 4. Italian specialties
- **5.** English food
- **6.** American food, music every evening
- 7. French food
- **8.** Lebanese and French specialties
- 9. Vietnamese and Chinese specialties
- 10. Vietnamese and Chinese specialties

- 11. Hot and cold buffet, ice cream, and pastries
- 12. fish, Italian specialties
- 13. Italian specialties
- 14. drinks and music
- 15. ice cream
- 16. seafood
- 17. businessman's special

We're Eating Out (Sample response)

Je voudrais réserver une table pour vendredi soir, à neuf heures, pour six personnes, à la terrasse, s'il vous plaît.

Using en (Sample responses)

1. J'en mange.

- 4. Je désire en manger un.
- 2. Je n'en prends pas.
- **5.** J'aime en préparer.

3. J'en parle.

6. Je ne vais pas en essayer.

Should I or Shouldn't I?

- 1. N'en mange pas. Manges-en.
- **4.** N'en choisis pas. Choisis-en.
- **2.** Prépares-en. N'en prépare pas.
- **5.** Achètes-en. N'en achète pas.
- 3. Prends-en. N'en prends pas.

How Was It? (Sample responses)

Quelles soupes délicieuses!

Quelle salade excellente!

Quel bifteck formidable!

Quels bons fromages!

Quel vin extraordinaire!

Quelle mousse magnifique!

Chapter 18

Extend an Invitation (Sample responses)

- 1. Tu veux aller à la montagne?
- 2. Vous voulez aller à la piste
- **3.** On va au sentier?

de ski?

- **4.** Allons à la pationoire.
- 5. Allons à la montagne.
- 6. Ça te dit d'aller à l'océan?

Do You Accept or Refuse? (Sample responses)

C'est chouette.

Ça dépend.

Je n'ai pas envie.

Je regrette.

C'est une bonne idée.

Ce que tu préfères.

I Think... (Sample responses)

C'est émouvant

C'est un bon film.

Je déteste.

C'est amusant.

C'est bidon.

C'est toujours la même

chose.

How Well Do You Do (Sample responses)

6. Je travaille dur.

1. Je parle français courrament.

2. Je joue mal du piano.

7. Je voyage souvent.

3. Je joue bien au golf.

8. Je chante beaucoup.

4. Je cuisine parfaitement bien.

9. Je danse assez bien.

5. Je pense sérieusement.

10. Je nage peu.

Chapter 19

I Need These Shoes

He picks up and then delivers repaired shoes.

I Need Them Now

It promises to have your glasses ready in an hour and to sell special, high correction lenses that don't deform your face.

It's My Watch (Sample response)

Ma montre ne marche plus. Vendez-vous des piles?

I Need a New Camera

It buys (at the highest rate), sells (at the lowest rate), trades, and repairs the most famous brand cameras.

Relieve My Stress

- **4.** elle
- 1. nous
- **2.** lui moi **5.** eux
- **3.** toi **6.** vous

Make a Comparison (Sample response)

Ma soeur est plus grande que moi.

Ma mère est plus vieille que moi.

Moi, je suis plus jeune qu'elle.

Mon mari, lui, il est plus patient que moi.

Chapter 20

I Don't Feel So Hot (Sample responses)

- 1. Je tousse. J'éternue. J'ai des frissons. J'ai de la fièvre.
- 2. J'éternue. J'ai une migraine.
- 3. J'ai mal à la cheville. J'ai de la douleur.
- 4. J'ai mal à la tête. J'ai du mal à dormir. J'ai de la douleur.

I'm Suffering

- 1. Je tousse depuis deux semaines. Ça fait deux semaines que je tousse. Il y a deux semaines que je tousse. Voilà deux semaines que je tousse.
- **2.** J'ai mal à la tête depuis trois jours. Ça fait trois jours que j'ai mal à la tête. Il y a trois jours que j'ai mal à la tête. Voilà trois jours que j'ai mal à la tête.
- **3.** J'ai mal au ventre depuis un mois. Ça fait un mois que j'ai mal au ventre. Il y a un mois que j'ai mal au ventre. Voilà un mois que j'ai mal au ventre.

Using Reflexive Verbs (Sample response)

- 1. Je me réveille. Je me lève. Je me déshabille. Je me lave. Je me baigne. Je m'habille. Je me coiffe. Je me maquille (Je me rase). Je me regarde dans la glace. Je me prépare.
- 2. Je vais me déshabiller. Je vais me laver. Je vais m'habiller. Je vais me coucher. Je vais m'endormir.

Commanding Reflexively

- 1. Baigne-toi. Ne te baigne pas. Baignez-vous. Ne vous baignez pas.
- 2. Dépêche-toi. Ne te dépêche pas. Dépêchez-vous. Ne vous dépêchez pas.
- **3.** Rase-toi. Ne te rase pas. Rasez-vous. Ne vous rasez pas.
- **4.** Habille-toi. Ne t'habille pas. Habillez-vous. Ne vous habillez pas.
- **5.** Brosse-toi les dents. Ne te brosse pas les dents. Brossez-vous les dents. Ne vous brossez pas les dents.
- **6.** Amuse-toi. Ne t'amuse pas. Amusez-vous. Ne vous amusez pas.

Chapter 21

Have It on Hand (Sample responses)

Il me faut des aspirines et des gouttes nasales.

Il me faut des aspirines.

Il me faut un rasor, des lames de rasoir et de la crème à raser.

Il me faut du maquillage, du fard, du rouge à lèvres et du mascara.

Il me faut du lait de magnésie.

Il me faut de la laque, du gel moussant, un peigne et une brosse.

Il me faut un antiseptique, et des pansements adjésifs.

Did You or Didn't You?

- 1. J'ai rempli... Je n'ai pas rempli...
- 2. Tu as répondu... Tu n'as pas répondu...
- **3.** Tu as obéi... Tu n'as pas obéi...
- **4.** Nous avons acheté... Nous n'avons pas acheté...
- **5.** Elle a cherché... Elle n'a pas cherché...
- **6.** Ils ont attendu... Ils n'ont pas attendu...

Ask Questions

1. Avons-nous travaillé…?

2. A-t-elle ovéi...? N'a-t-elle ovéi...?

3. Ont-ils perdu...? N'ont-ils perdu...?

4. Avez-vous trop maigri...? N'avez-vous trop maigri...?

5. As-tu trop mangé...? N'as-tu trop mangé...?

6. A-t-il attendu...? N'a-t-il attendu...?

What Did They Do?

2. Nous avons éte... **3.** Tu as vu...

4. J'ai pu... 6. Vous avez lu...

7. Ils ont eu... 9. Je suis arrivée...

10. Nous sommes revenus... **11.** Ils sont restés...

12. Tu es partie... 13. Vous êtes allés... 14. Elle est sortie...

15. Ils sont descendus... **16.** Elles sont rentrées...

What Didn't You Do Today? (Sample response)

Je n'ai pas regardé la télévision. Je ne suis pas allé(e) en ville.

Je ne suis pas resté(e) à la maison. Je ne suis pas tombé(e).

Chapter 22

Je n'ai pas préparé le dîner.

Phone Home

Automatically—Lift the receiver, when you get a dial tone, dial 19, you'll get another tone, give the area code for the country you are calling, give the area code of the zone you are calling, then dial the number.

Je n'ai pas écouté la radio.

With the help of a France Télécom agent—Lift the receiver, when you get a dial tone, dial 19, you'll get another dial tone, then dial 33 followed by the code for the country you are calling, a French operator will then pick up.

I Can't Talk Now

- 1. Elle doit réparer...
- **4.** Vous devez faire...
- 2. Nous devons aller...
- **5.** Ils doivent travailler.

- **3.** Tu dois sortir...
- **6.** Je dois partir...

Excuses

- 1. Je me suis cassé le bras.
- **2.** Elle s'est réveillée tard.
- 3. Nous nous sommes occupés d'autre chose.
- **4.** Ils se sont mis à travailler.
- 5. Vous vous êtes levées à midi.
- **6.** Tu t'es couchée tôt.

Chapter 23

At the Post Office

A commemorative stamp celebrating the first anniversary of the Chunnel. It will be available May 3.

Savoir or Connaître?

1. savent	5. connais
2. sais	6. connaît
3. connaissez	7. savez
4. savons	8. connaissons

Formation of the Imperfect

avoir (to have)	nous avons	elle avait
boire (to drink)	nous buvons	je buvais
connaître (to be acquainted with)	nous connaissons	vous connaissiez
devoir (to have to)	nous devons	tu devais
dire (to say, tell)	nous disons	ils disaient
dormir (to sleep)	nous dormons	nous dormions
, , , , , , ,	, .	11 /

faire (to make, do)	nous faisons	vous faisiez
lire (to read)	nous lisons	je lisais
mettre (to put [on])	nous mettons	nous mettions
partir (to leave)	nous partons	tu partais
pouvoir (to be able to)	nous pouvons	elle pouvait
prendre (to take)	nous prenons	ils prenaient
recevoir (to receive)	nous recevons	vous receviez
savoir (to know)	nous savons	elles savaient
sentir (to feel, smell)	nous sentons	il sentait
servir (to serve)	nous servons	elle servait
sortir (to go out)	nous sortons	tu sortais
voir (to see)	nous voyons	elles voyaient
vouloir (to want)	nous voulons	je voulais

Passé Composé or Imparfait?

1. était	9. ai dit	16. avons trouvé
2. était	10. suis parti(e)	17. commencions
3. chantaient	11. sommes allé(e)s	18. a attaqué
4. faisais	12. nous sommes arrêté(e) s	19. a crié
5. a sonné	13. sommes arrivé(e)s	20. s'est échappée
6. était	14. brillait	21. avons passé
7. a demandé	15. faisait	22. était
8. voulais		

Chapter 24

Let's Buy Furniture

Your furniture will be guaranteed for five years and recovering for two years, should there be any problem with the manufacturing.

They will give free decorating consultation and will come to give free estimates and take measurements.

You will be given a guarantee against all risks for one year.

Your old furniture will be removed.

All guarantees are free throughout continental France.

Today's Plans (Sample responses)

- 1. Je vais aller en ville.
- 2. Je vais faire le ménage.
- **3.** Je vais travailler.
- **4.** Je vais étudier le français.
- **5.** Je vais gagner beaucoup d'argent.

Verbs Irregular in the Future

INFINITIVE	STEM	
avoir (to have)	aur-	tu auras
devoir (to have to)	devr-	nous devrons
envoyer (to send)	enverr-	il enverra
être (to be)	ser-	elles seront
faire (to make, do)	fer-	je ferai
pouvoir (to be able to)	pourr-	vous pourrez
recevoir (to receive)	recevr-	nous recevrons
savoir (to know)	saur-	ils sauront
venir (to come)	viendr-	tu viendras
voir (to see)	verr-	je verrai
vouloir (to want)	voudr-	elle voudra

The Conditional of Irregular Verbs

INFINITIVE	STEM	
avoir (to have)	aur-	tu aurais
devoir (to have to)	devr-	nous devrions
envoyer (to send)	enverr-	il enverrait
être (to be)	ser-	elles seraient
faire (to make, do)	fer-	je ferais
pouvoir (to be able to)	pourr-	vous pourriez
recevoir (to receive)	recevr-	nous recevrions
savoir (to know)	saur-	ils sauraient

(table continued on next page)

(table continued from previous page)

INFINITIVE	STEM	
venir (to come)	viendr-	tu viendrais
voir (to see)	verr- (vuhr)	je verrais
vouloir (to want)	voudr- (voodr)	elle voudrait

What Would You Do? (Sample responses)

J'irais en Europe.

Je voyagerais à travers le monde.

Je m'achèterais une grande voiture de sport.

Je louerais une villa en France.

J'aiderais les pauvres.

Chapter 25

What Do You Have to Do?

Il faut que:

1. nous preparions	5. vous accomplissiez	9. vous soyez
2. elle finisse	6. tu descendes	10. tu achètes
3. ils attendent	7. je me lève	11. elles prennent
4. je téléphone	8. il aille	12. nous fassions

INDEX

```
Symbols
^ (circonflexe), 12
   cognates, 32
' (accent grave), 12
" (tréma), <u>12</u>
' (accent aigu), 12
A
a, pronunciation, <u>12</u>–13
à (to), <u>181</u>
   contractions, <u>115</u>
   pronunciation, <u>12</u>–13
â, pronunciation, 13
accent aigu ('), 12
accent circonflexe (^), 12
accent grave ('), 12
accent marks, 11–12
   ^ (circonflexe), 12
        cognates, 32
    ' (accent grave), 12
   " (trema), <u>12</u>
    ' (accent aigu), 12
acheter (to buy), conjugating, 143
activities (leisure), describing, 162-163, 231-234
adjectives, <u>48</u>–49, <u>98</u>–103
    cognates, 33
   demonstratives, 185–186
```

```
dictionary abbreviations, 49
   gender, 99–102
       er endings, 101
       ere endings, 101
       euse endings, 100
       eux endings, 100
       f endings, 101
       ve endings, 101
   interrogatives
       lequel/lequelle (which), 183–184
       quel (which), <u>121</u>–122, <u>224</u>
   making comparisons, <u>259</u>
   plurals, <u>103</u>–104
   position in sentences, <u>104</u>–105
    possessive adjectives, 94
    vocabulary tables, 99-103
adverbs, 49, 238-243
   cognates, 33
    dictionary abbreviations, 49
   forming from adjectives
       feminine adjectives, 239
       masculine adjectives, 238
   irregular, <u>239</u>–242
   making comparisons, 260
   position in sentences, 242
advertisements (real estate), reading, <u>314</u>–315
after-dinner drinks, 219
ages, describing, 103
agreement
   adjectives
       demonstrative adjectives, <u>185</u>–186
       possessive adjectives, 94
```

```
verbs, see conjugating verbs ai, pronunciation, <u>13</u>–14 aim, pronunciation, <u>18</u> ain, pronunciation, <u>18</u> airplanes (vocabulary), <u>108</u>–109
```

```
airports
   asking for directions, 112
        prepositions, <u>114</u>–115
        verbs, <u>113</u>
    signs, reading, <u>109</u>–111
   vocabulary tables, <u>109</u>–111
alcoholic beverages
   after-dinner drinks, 219
    apéritifs, 210
    champagne, 197
   ice in, 219
   wines, <u>196</u>–197, <u>218</u>–219
aller (to go)
    command form, 114
    conjugating, 112
   expressing future tense, 316
    subjunctive, 332
am, pronunciations, 18
American consulate/embassy, asking for location, 256
an, pronunciations, 18
answering
    questions
        affirmatively, <u>75</u>–76
        negatively, <u>76</u>
   suggestions, 165
   telephones, <u>291</u>–292
apartments
    features, <u>310</u>–311
    furnishings, 312–313
apéritifs, 210
appeler (to call)
```

```
conditional mood, 320
    conjugating, 143
    future tense, 318
appellations (wine), 196
appetizers, 212
appliances, <u>312</u>–313
arrivez (to arrive), pronunciation, 10
art
    Kiss, The (Le Baiser), 4
    Thinker, The (Le Penseur), 4
articles, <u>54</u>
    la (the), <u>54</u>
    le (the), 154
        contractions, 115
        gender, 54
    les (the), 115
    partitives, <u>221</u>–225
    un (a, an), <u>54</u>
    une (a, an), <u>54</u>
asking for
    directions, <u>112</u>-116
    room reservations, <u>135</u>
    room service, <u>136</u>–137
    services
        camera shops, 255
        dry cleaners, <u>251</u>–252
        hair salons, <u>249</u>–251
        jewelers, 255
        laundromats, 252–253
        optometrists, 254
        sales help, <u>182</u>–183, <u>199</u>–200
        shoemakers, 253
```

```
time of day, 129
    today's date, 157
asking questions, <u>73</u>–75
   information questions, <u>86</u>–89
   interrogatives, <u>87</u>, <u>121</u>–122
    passé composé, 202
   yes/no questions
        est-ce que, <u>73</u>, <u>87</u>–88
        intonation, 73
        inversion, <u>74</u>–75, <u>88</u>
       n'est-ce pas? (isn't that so?), 73
attractions (tourist), 162-163
au (to, in), 169
   pronunciation, 16
automobiles
   renting, <u>122</u>–123
   vocabulary tables, 123-124
avoir (to have), 42, 97–98, 280
    conjugating, 97
    future tense, 318
   idioms, 97
        describing symptoms (illnesses), 265
        expressing needs, 210
    moods
        conditional, 321
        subjunctive, 332
   past participle, 283
В
b, pronunciation, 20
banks, <u>324</u>–327
    transactions, 327–329
```

```
vocabulary table, 324–326
barbers
   expressing styling preferences, <u>249</u>–250
   hair products, 250
   services, <u>248</u>–249
beaches, sunbathing, 234
beauty parlors
   expressing styling preferences, 249–250
   La Coiffure de Paris, 250
   products, 250
   services, <u>248</u>–249
beef, <u>192</u>
beverages
    alcoholic
       after-dinner drinks, 219
       apéritifs, 210
       champagne, 197
       ice in, <u>219</u>
       wines, <u>195</u>, <u>218</u>–219
   ordering (restaurants), 219–220
   vocabulary tables, 219–220
bilingual dictionaries, 49
   definitions, choosing, 49-51
   grammatical abbreviations, 49-51
```

```
body, parts of, <u>264</u>–265
body language, 45
boire (to drink)
    conjugating, 220
    past participle, 283
bonne chance (good luck), 7
boulangeries (bakeries), 188
breads, <u>194</u>
buying
    beverages, 195
        wines, <u>196</u>–197
    clothing, <u>176</u>–177
        colors, <u>178</u>
        fabrics, <u>178</u>-179
        labels, <u>179</u>
        sizes, <u>177</u>
    drugstore items, 276–278
        medical equipment, 278
        prescription medications, 276
    foods
        breads, <u>194</u>
        candy, <u>195</u>
        dairy products, 194
        desserts, 194
        fruits, <u>191</u>
        measurements, <u>197</u>–199
        meats, <u>192</u>–193
        nuts, <u>191</u>–192
        seafood, <u>193</u>–194
        stores, <u>188</u>–189
        vegetables, 190
```

```
jewelry, <u>175</u>–176
```

```
C
c, pronunciations, <u>20</u>–21
ç (cédille), 12
calls (telephone)
    making, <u>289</u>–290
    problems, handling, 292–293
    telephone conversations, <u>291</u>–292
    types, <u>288</u>
camera shops, expressing camera/film needs, <u>255</u>–258
candy, <u>195</u>
cardinal numbers, 126-129
    elision, 127
    expressing dates, 157
    forming ordinal numbers, 139
    writing, 128
careers, vocabulary tables, <u>84</u>–85
cars, renting, <u>122</u>–125
cç, pronunciations, 12, 21
ce (this, that), <u>185</u>–186
cédille (ç), <u>12</u>
Celsius (centigrade), 151
centimes, 329
cer verbs, 140
    imperfect tense, <u>304</u>
cet/cette (these, those), 185–186
ch, pronunciations, 21
champagne, 197
cheeses, ordering (restaurants), 217
chez (to [at] the house [business] of), 189
chocolate mousse truffles recipe, 203
```

```
Chunnel, 121
circonflexe (^), 32
cleaners, requesting service from, 251-253
clothing
    colors, <u>178</u>
    fabrics, <u>178</u>–179
    labels, <u>179</u>
    sizes, <u>177</u>
    vocabulary table, <u>176</u>–177
cobblers, requesting service from, 253
cognates, <u>26</u>
    ^ (circonflexe), 32
    é, <u>32</u>
    false cognates, 33
    literary titles, <u>33</u>–34
    near cognates, 28–29
    perfect cognates, <u>26</u>–27
    verbs, <u>30</u>–31
Collins-Robert dictionary, 6
colors, <u>178</u>
commands, <u>113</u>–114
    etiquette, 113
    reflexive verbs, 274
comparisons, expressing
    adjectives, 259
    adverbs, 260
    aussi...que (as...as), <u>260</u>
compound nouns, plurals, 63
condiments, 215
conditional mood
    irregular verbs, 321
    regular verbs, 319
```

```
shoe verbs, <u>320</u>–321
conjugating verbs, <u>48</u>, <u>70</u>
    conjugation tables
        acheter (to buy), 143
        aller (to go), 112
        appeler (to call), 143
        avoir (to have), 97
        boire (to drink), 220
        connaître (to know), 300
        devoir (to have to), <u>293</u>–294
        dire (to tell, say), <u>270</u>–271
        dormir (to sleep), 200
        écrire (to write), 299
        employer (to use), <u>142</u>
        essayer (to try), 142
        etre (to be), <u>83</u>–86
        faire (to make, to do), 159-160
        jeter (to throw), <u>144</u>
        lire (to read), <u>299</u>
        manger (to eat), 141
        mettre (to put [on]), <u>179</u>
        partir (to leave), 201
```

```
payer (to use), <u>142</u>
        placer (to place, set), 140
        pouvoir (to be able to), 230
        préférer (to prefer), 144
        prendre (to take), <u>120</u>–121
        savoir (to know), 300
        se sentir (to feel), 271
        sentir (to smell, feel), 201
        servir (to serve), 201
        sortir (to go out), 201
        venir (to come), 279
        voir (to see), <u>163</u>
        vouloir (to want), 230
    er verb family, <u>70</u>–71, <u>139</u>–140
        cer verbs, 140
        ger verbs, 141
        yer verbs, <u>142</u>–143
        e+consonant+er verbs, 143–144
        é+consonant+er verbs, 144–145
    ir verb family, <u>71</u>, <u>200</u>–202
    re verb family, 72
conjunctions, et (and), <u>128</u>
connaître (to be acquainted with)
    conjugating, 300
    pat particple, 283
    savoir (to know), compared, 301
consonants, pronouncing, <u>10</u>, <u>20</u>–24
    b, <u>20</u>
    c, 20
        cç, <u>21</u>
        ch, 21
```

```
d, <u>20</u>
     f, <u>20</u>
     final consonants, 20
     g, <u>21</u>–22
           ge, <u>22</u>
           gn, <u>22</u>
           gu, <u>21</u>
     h, <u>22</u>
     j, <u>22</u>
     k, <u>20</u>
     1, <u>20</u>
     m, <u>20</u>
     n, <u>20</u>
     p, <u>20</u>
     q, <u>20</u>
     r, <u>22</u>
     s, <u>20</u>–23
     t, <u>20</u>
           th, <u>23</u>
           tion, <u>21</u>
     v, <u>20</u>
     x, <u>21</u>–23
     z, <u>20</u>
continents (vocabulary), 168
contractions
     à + le, <u>115</u>
     à + les, <u>115</u>
     de + le, 93, 115
     de + les, <u>93</u>, <u>115</u>
conversations
     asking questions, <u>86</u>–89
           information questions, <u>86</u>–89
```

```
yes/no questions, 72–75
    greetings, 82
        formal, <u>82</u>, <u>108</u>
        informal, <u>82</u>–83
    ice breakers, 87
    introductions, <u>95</u>–96
    invitations, 230
    telephone calls, 291–292
converting Fahrenheit to Celsius, 151
counting, <u>126</u>–129
countries (vocabulary), <u>167</u>–168
currency
    banking terms, 324–326
    exchanging
        banks, <u>324</u>
        exchange bureaus, 327
    French currency, 329
cycling, Tour de France, 229
D
d, pronunciation, 20
dairy products, 194
dans (to, in), 169
dates, 156–158
    asking for information about, 157
    days, <u>153</u>–154
    expressions, <u>156</u>
    months, <u>154</u>–155
    time, <u>130</u>, <u>158</u>
        idiomatic expressions, <u>38</u>–39
        telling, <u>129</u>–131
    years, <u>157</u>
```

```
days of the week, 153–154
expressions, 158

de (from, of), 83, 169, 259
contractions, 93, 115
partitives, 221
showing possession, 93

definitions, choosing (bilingual dictionaries), 49–51

definite articles
la (the), 54
le (the), 154
contractions, 115
gender, 54
les (the), 115
partitives, 221–225

demonstrative adjectives, 185–186
```

```
describing
    ages, 103
    people, <u>98</u>–103
    symptoms (illnesses), <u>265</u>–268
        avoir mal à + definite article, 265
        expressions, 267
        faire mal à, 266-267
        vocabulary tables, <u>266</u>–267
    things, <u>98</u>–103
    weather, <u>42</u>–43, <u>150</u>
        idioms, <u>43</u>–45
        temperatures, <u>151</u>
        vocabulary tables, <u>151</u>–158
desserts, 194
    ordering (restaurants), 218
devoir (to have to)
    conditional mood, <u>321</u>
    conjugating, 293
    future tense, 318
    past participle, 283
dictionaries (bilingual), 6, 49
    definitions, choosing, 49-51
    grammatical abbreviations, 49-51
dire (to tell, say)
    conjugating, <u>270</u>–271
    past participle, 283
direct object pronouns, <u>180</u>–182
    position in sentences, <u>181</u>–182
    vocabulary table, 181
directions
    asking for, <u>112</u>–116
```

```
idiomatic expressions, 39-41
   receiving, <u>112</u>, <u>116</u>
       asking for help, <u>115</u>–116
       commands, <u>113</u>–114
   vocabulary tables, 125
dislikes, expressing, 166–167
distances, measurements, 124
doctors, visiting, 267–270
   describing parts of body, 264–265
   describing symptoms, 265–267
       avoir mal à + definite article, 265
       expressions, 267
       faire mal à, 266
       vocabulary, <u>266</u>–267
dormir (to sleep), conjugating, 200
doubt, expressing (subjunctive), 329–333
drogueries (drugstores), 276
drugstores, 276–278
dry cleaners, requesting service from, 251-253
du (from), 84
\mathbf{E}
e, pronunciations, 12-14
é
   cognates, 32
   pronunciation, <u>12</u>–13
è, pronunciation, <u>12</u>–14
ê, pronunciation, 14
e+consonant+er verbs, 143-144
   conditional mood, 320
    future tense, 317
é+consonant+er verbs, 144-145
```

```
eating establishments, 206
    menus, ordering from, 211
        appetizers, 212
        beverages, <u>219</u>–220
        cheeses, 217
        condiments, 215
        desserts, 218
        eggs, <u>214</u>
        ice cream flavors, 218
        meats, 213-214
       seasonings, 215
        soups, <u>212</u>
       spices, <u>215</u>
        vegetables, 214
        wines, <u>218</u>–219
    preferences, expressing, 216–217
    reservations, making, 208
    sending food back, 217
    sharing portions, 221–222
    table settings (vocabulary), 209
    tips, <u>225</u>
eau, pronunciation, 16
écrire (to write)
    conjugating, 299
    past participle, 283
eggs, ordering (restaurants), 214
ei, pronunciations, 14
elevators, 135
    requesting floors, <u>138</u>–139
elision (sliding), <u>10</u>–11
    cardinal numbers, <u>127</u>
    ordinal numbers, 139
```

```
em, pronunciations, 18
employer (to use), conjugating, 142
en (pronoun), 222–224
position in sentences, 223
pronunciation, 18
en (in, to), 155–156, 168
entertainment
leisure activities, describing, 162–163, 231–234
movies, 235–236
abbreviations, 236
expressing opinions about, 236
television, 235
```

```
envoyer (to send)
    conditional mood, 321
   future tense, 318
er, pronunciation, 13
er verb family, 30
   conjugating, <u>70</u>–71
    moods
        conditional, 319
        subjunctive, 330
    past participles, 280
    tenses
        future, <u>316</u>–317
        imperfect, <u>302</u>–303
    verb tables, <u>76</u>–77
es, pronunciation, 13
essayer (to try), conjugating, 142
est-ce que (asking questions), 73, 87
et (and)
    grammar, 128
   pronunciation, <u>13</u>–14
etiquette
    commands, 113
    greetings
        formal, <u>82</u>, <u>108</u>
        informal, <u>82</u>–83
   introductions, <u>95</u>–96
    invitations
        accepting, 231
       refusing, 232
   thanks, expressing, 116
   tipping
```

```
movie theaters, 236
        restaurants, 225
    vous vs. tu (you), 67
être (to be)
    conjugating, <u>83</u>–86
    helping verb functions, <u>283</u>–286, <u>293</u>–294
    idioms, <u>85</u>–86
    moods
        conditional, 321
        subjunctive, 333
    past participle, 283
    tenses
        imperfect, 303
        future, <u>318</u>
        passé composé, 285
Euro-Disney, 163
Eurostar (Chunnel service), 121
exchanging currency
    banks, <u>324</u>
    exchange bureaus, 327
excuses, 294
expressing
    doubts, <u>329</u>–333
    indifference, 232–233
    length of time, <u>269</u>–270
    needs, <u>333</u>
    opinions, <u>166</u>–167, <u>184</u>–185, <u>225</u>
        hair salons, 249
        movies, 236
    preferences, <u>95</u>, <u>183</u>–184
    suggestions, <u>164</u>–165
eyeglasses, 254
```

```
ez, pronunciation, 13
```

```
F
f, pronunciation, 20
fabrics (vocabulary), <u>178</u>–179
Fahrenheit, converting to Celsius, 151
faire (to make, to do), <u>158</u>-160
    conjugating, 159
    idioms, <u>159</u>–160
        expressing symptoms (illnesses), 266
    moods
        conditional, 321
        subjunctive, 332
    future tense, 318
    past participle, 283
false cognates, 33–34
families (verbs), 30, 69
    er verb family
        conditional, 319
        conjugating, <u>70</u>–71
        future, <u>316</u>–317
        imperfect, <u>302</u>–303
        subjunctive, 330
        verb tables, <u>30</u>, <u>76</u>–77
    ir verb family
        conditional, 319
        conjugating, 71
        future, <u>316</u>–317
        imperfect, <u>302</u>–303
        subjunctive, 330
        verb tables, <u>31</u>, <u>78</u>
    re verb family
```

```
conditional, 319
        conjugating, 72
        future, <u>316</u>–317
        imperfect, <u>302</u>–303
        subjunctive, 330
        verb tables, <u>31</u>, <u>78</u>
family members (vocabulary), 92
fashion, haute couture, 4
feelings, expressing, 41–43
feminine adjectives, 99
    adverbs, forming, 239
    doubles consonants, 101-102
    endings
        ere, <u>101</u>
        euse, <u>100</u>
        ve, <u>101</u>
    irregular adjectives, 102
feminine nouns, <u>56</u>–57
    masculine forms, 58
    pronunciations, <u>57</u>–58
    suffixes, <u>57</u>–58
feu (fire, traffic light), 125
fish (vocabulary), 193
floors (buildings), 135
following directions, 116
```

foods

```
beverages, 195
breads, <u>194</u>
candy, <u>195</u>
condiments, 215
dairy products, 194
desserts, 194, 218
fruits, <u>191</u>
ice cream, 218
measurements, <u>197</u>–199
    expressions, 199
    vocabulary table, 198
meats
    beef, <u>192</u>
    fish, <u>193</u>–194
    fowl, <u>192</u>–193
    game, 192–193
    lamb, 192
    pâté, <u>193</u>
    pork, <u>192</u>
    seafood, 193-194
nuts, <u>191</u>–192
recipes, chocolate mousse truffles, 203
restaurants, 206
    menu items, <u>211</u>–213
    ordering, <u>210</u>–218
    reservations, 208
    sending food back, 217
    sharing portions, <u>221</u>–222
    table settings, 209
    tips, <u>225</u>
```

```
seasonings and spices, 215
    vegetables, 190
forecasts (weather)
    idiomatic expressions, 43–45
    newspaper forecasts, reading, 151-153
    temperatures, 151
    vocabulary tables, <u>151</u>–158
formal greetings, <u>82</u>
fowl, 192-193
France Télécom, 289
francophile (lover of French), 7
francophone (French speaker), 7
francs, 329
French, studying
    benefits, 4–5
    study tips, 6
fruits, <u>191</u>
furniture, <u>312</u>–313
future tense
    irregular verbs, 318
    regular verbs, <u>316</u>–317
    shoe verbs, <u>317</u>–318
G
g, pronunciations, <u>21</u>–22
game (meats), <u>192</u>
ge, pronunciations, 22
gender, <u>54</u>–59
    adjectives, 99–102
        demonstratives, <u>185</u>–186
       irregular, 102
        possessives, 94
```

```
quel (which), 121
        word endings, <u>100</u>–101
    changing, <u>58</u>
    nouns, <u>48</u>
        countries, <u>167</u>–168
        ordinal numbers, 138
        plural, <u>59</u>–60
        singular, <u>55</u>–58
    past participles, 285–286
ger verbs, 141
    imperfect tense, 304
gn, pronunciations, 22
good luck (bonne chance), 7
grammar, 7
    adjectives, <u>48</u>–49, <u>98</u>–103
        gender, 99
        plurals, 103-104
        position in sentences, <u>104</u>–105
    adverbs, 49
        forming, 238
        irregular adverbs, 240–242
        position in sentence, 242
    articles
        gender, 54
        partitives, <u>221</u>–225
    cognates, <u>26</u>–27
        false, <u>33</u>–34
        near, <u>28</u>–29
        verbs, <u>30</u>–31
    conjunctions, et (and), 128
    dictionaries (bilingual), grammatical abbreviations, 49–51
    inversions, 74–75, 88
```

```
nouns, <u>48</u>
    gender, <u>48</u>, <u>53</u>
    noun markers, <u>54</u>–55, <u>59</u>–60
    plurals, <u>59</u>–63
    possessives, <u>93</u>–96
    proper nouns, 67
    singular nouns, <u>55</u>–58
prepositions, <u>114</u>–115, <u>170</u>
    à, <u>181</u>
    au (to, in), 169
    chez (to [at] the house [business] of), 189
    contractions, <u>115</u>
    dans (to, in), <u>169</u>
    de (from), <u>83</u>, <u>169</u>, <u>259</u>
    du (from), <u>84</u>
    en (in, to), <u>155</u>–156, <u>168</u>
pronouns, <u>48</u>, <u>66</u>–68
    en, <u>222</u>–224
    object pronouns, <u>180</u>–182
```

```
on, <u>164</u>
         reflexive, <u>273</u>, <u>294</u>
         stress pronouns, <u>257</u>–258
         tu (you), <u>67</u>
         vous (you), <u>67</u>
         y (there), <u>170</u>–172
    verbs, <u>48</u>, <u>68</u>–72
         commands, <u>113</u>–114
         conditional, <u>319</u>–321
         families, <u>30</u>–31, <u>70</u>–77, <u>200</u>–202
         future, <u>316</u>–318
         helping verbs, <u>280</u>, <u>283</u>–286
         imperfect, <u>302</u>–305
         intransitive, 49
         passé composé, 279–286
         past participles, <u>280</u>
         reflexive, <u>49</u>, <u>271</u>–273
         subjunctive, <u>329</u>–333
         transitive, 49
    see also conjugating verbs
greetings
    formal, <u>82</u>, <u>108</u>
    informal, <u>82</u>–83
gu, pronunciations, 21
h, pronunciations, 22
hair salons
    expressing styling preferences, 249–250
    La Coiffure de Paris, 250
```

H

```
products, 250
   services, <u>248</u>–249
haute couture (high fashion), 4
health foods stores, 195
help, asking for, <u>115</u>–116, <u>256</u>
helping verbs
    avoir (to have), 280
    être (to be), <u>283</u>–286, <u>293</u>–294
herbs, 215
high fashion (haute couture), 4
hotels
   elevators, 135
    facilities, 134
    room service, requesting, <u>136</u>–137
    rooms
        furnishings, 135-136
       reserving, 135
houses
    features, <u>310</u>–311
   furnishings, 312-313
    kitchens, 311
    real estate advertisements, reading, <u>314</u>–315
   renting, 310, 313-314
"how long," expressing, 269–270
I
i, pronunciations, <u>15</u>
î, pronunciation, 15
ice cream, 218
idioms, <u>35</u>–46
    avoir (to have), 97
    direction, 39-41
```

```
en (in), 223
    être (to be), <u>85</u>–86
    expressing opinions, 41–42
    faire (to make, to do), <u>159</u>-160
    physical conditions, <u>42</u>–43
    slang, compared, <u>36</u>–37
    time, <u>38</u>–39
    travel/transportation, <u>37</u>–38
    weather, <u>43</u>–45
ien, pronunciation, 19
il (he)
    inversions (asking questions), 74
    pronunciation, <u>15</u>–16
ill, pronunciation, 15
illnesses, <u>267</u>–270
    symptoms, describing, 265–267
im, pronunciation, 18
immediately (tout de suite), 7
imperfect tense, <u>302</u>
    forming
        irregular verbs, <u>303</u>–304
        regular verbs, 302–303
        shoe verbs, 304
    passé composé, compared, 302-305
in, pronunciation, 18
indefinite articles, <u>54</u>, <u>154</u>
indirect object pronouns, <u>180</u>–182, <u>210</u>
    position in sentences, <u>181</u>–182
    vocabulary tables, 181
informal greetings, 82
information questions, <u>86</u>–89
instruments, musical, 237–238
```

```
interpreters, requesting, 256
interrogative adjectives, 87
lequel/lequelle (which), 183–184
intonation, questions, 73
introductions, 95–96
inversions (asking questions), 74–75, 88, 281
invitations, 230
accepting, 231–232
refusing, 232
ir verb family conjugating, 71
```

```
moods
         conditional, 319
         subjunctive, 330
    tenses
         future, <u>316</u>–317
         imperfect, <u>302</u>–303
    past participles, 280
    verb tables, <u>31</u>, <u>78</u>
irregular adjectives, <u>102</u>
irregular adverbs, 241
irregular noun plurals, <u>62</u>–63
irregular verbs, <u>30</u>
    aller (to go)
         conjugating, 112
         expressing future tense, 316
    avoir (to have), <u>96</u>–98, <u>280</u>
    boire (to drink), 220
    devoir (to have to), 293
    dire (to tell, say), <u>270</u>–271
    écrire (to write), 299
    être (to be)
         conjugating, <u>83</u>–86
        helping verb functions, <u>283</u>–286, <u>293</u>–294
         idioms, <u>85</u>–86
         moods, <u>321</u>, <u>333</u>
         past participle, 283
         tenses, <u>285</u>, <u>303</u>, <u>318</u>
    faire (to make, to do), <u>158</u>–160
         conjugating, 159
         idioms, 159-160
    ir verb family
```

```
dormir (to sleep), 200
        partir (to leave), 201
        sentir (to smell, to feel), 201
        servir (to serve), 201
        sortir (to go out), 201
    lire (to read), <u>299</u>–300
    mettre (to put [on]), <u>179</u>
    moods
        conditional, 321
        subjunctive, <u>332</u>–333
    past participles, <u>282</u>–283
    pouvoir (to be able to [can]), 230
    prendre (to take), <u>120</u>–121
    se sentir (to feel), 271
    tenses
        future, <u>318</u>
        imperfect, 303–304
    venir (to come), 279
    voir (to see), <u>163</u>
j, pronunciations, <u>22</u>
j'arrive, pronunciation, 11
jeter (to throw)
    conjugating, 144
    conditional mood, 320
    future tense, 318
jewelers, requesting service from, 255
jewelry, <u>175</u>–176
jouer (to play), <u>237</u>–238
```

J

```
K-L
k, pronunciation, 20
kilometers, 124
The Kiss (Le Baiser), 4
kitchens, 311
   appliances, <u>312</u>–313
1, pronunciation, 20
la (the), <u>54</u>
labels, reading
   clothing, 179
   wine, <u>196</u>–197
Larousse dictionary, 6
laundromats, 251
   requesting service from, <u>251</u>–258
le (the)
    contractions, 115
    gender, 54
Le Baiser (The Kiss), 4
Le Penseur (The Thinker), 4
Le Shuttle (Chunnel service), 121
leisure activities
    locations, 231
   sports, 238
   vocabulary tables, <u>162</u>–163, <u>228</u>–229, <u>233</u>
lequel/lequelle (which), 183–184
les (the), <u>115</u>
l'homme (the man), 22
l'hôtel (the hotel), pronunciation, 11
liaison (linking), 10
liquid measurements, 198
```

liquors

```
after-dinner drinks, 219
   apéritifs, 210
   champagne, 197
   ice in, 219
   wines, <u>196</u>–197, <u>218</u>–219
lire (to read), conjugating, 299–300
language Web site, 11
locations, idiomatic expressions, 39-41
M
m, pronunciation, 20
mailing letters, 295–298
making telephone calls, 289–290
   conversations, 291–292
   problems, handling, 292–293
man, the (l'homme), 22
manger (to eat), conjugating, 141
masculine adjectives
   adverbs, forming, 238
   feminine forms, 99
       er endings, 101
       eux endings, 100
```

```
f endings, 101
        doubling consonants, <u>101</u>–102
        irregular adjectives, 102
    plurals, 104
masculine nouns, <u>56</u>–57
    dictionary (bilingual) abbreviations, 49
    feminine forms, <u>58</u>
    pronunciation, <u>57</u>
measurements, <u>197</u>–199
    expressions, 199
    liquid, <u>198</u>
    solid, <u>198</u>
    vocabulary table, 198
meats, 192, 213
    beef, 192
    fish, <u>193</u>–194
    fowl, <u>192</u>–193
    game, <u>192</u>–193
    lamb, 192
    menu entrees, <u>213</u>–214
    pâté, <u>193</u>
    pork, <u>192</u>
    seafood, 193-194
medical language
    illnesses, <u>267</u>–270
    medical equipment, 278
    parts of body, <u>264</u>–265
    symptoms, <u>265</u>–267
menus
    appetizers, 212
```

beverages, <u>219</u>–220

```
condiments, 215
   desserts, 218
   dishes served, 211
   eggs, <u>214</u>
   ice cream, 218
   meats, <u>213</u>–214
   seasonings, 215
   soups, <u>212</u>
   spices, <u>215</u>
   vegetables, 214
   wines, <u>218</u>–219
merci (thank you), 116
mettre (to put [on])
   conjugating, 179
   past participle, 283
mon ami, pronunication, 10
money
   banking terms, <u>324</u>–326
   exchanging
       banks, <u>324</u>
       exchange bureaus, 327
   French currency, 329
months, <u>154</u>–155
moods
   conditional, 319–321
       irregular verbs, 321
       regular verbs, 319
       shoe verbs, <u>320</u>–321
   subjunctive, 329–333
       common expressions, 333
       irregular verbs, 332–333
       regular verbs, 330
```

```
shoe verbs, <u>330</u>–331
motels
    elevators, 135
    facilities, <u>134</u>
    room service, requesting, <u>136</u>–137
    rooms
        furnishings, <u>135</u>–136
        reserving, 135
movies, <u>235</u>–236
    abbreviations, 236
    expressing opinions about, 236
music, <u>237</u>–238
N
n, pronunciation, 20
nasal sounds, pronouncing, 17
    ain/aim, 18
    an/am, 18
    en/em, 18
   ien, <u>19</u>
   in/im, <u>18</u>
    oin, 19
    on/om, 19
    un/um, 19
ne...pas (not), <u>76</u>, <u>280</u>–282
near cognates, <u>28</u>–29
needs, expressing, 210, 333
negative phrases (not, never), 76, 280–282
n'est-ce pas? (isn't that so?), 73
newspapers, reading
    real estate advertisements, <u>314</u>–315
    weather forecasts, <u>151</u>–158
```

```
non (no), <u>76</u>
noun markers, <u>54</u>–55
    plural nouns, <u>59</u>–60
    singular nouns, <u>55</u>–58
nouns, 48
    adjectives, <u>48</u>–49
    cognates, 33
    gender, <u>48</u>, <u>54</u>–59
        changing, <u>58</u>
        plural nouns, <u>59</u>–60
        singular nouns, <u>55</u>–58
    inversions, <u>74</u>–75
    noun markers, <u>54</u>–55
        plural, <u>59</u>–61
        singular, <u>55</u>–58
    plural nouns, 60–61
        compound words, 63
        irregular words, 62
    possession, expressing, 93–96
    pronouns, 48, 66–68, 222–224
        direct object pronouns, <u>180</u>–182
        indirect object pronouns, 210
        position in sentences, <u>181</u>–182
        vocabulary table, 181
```

```
reflexive pronouns, 273, 294
        stress pronouns, 257–258
    proper nouns, <u>67</u>
numbers
   cardinal numbers, 126-129
    dates, <u>157</u>
    elision, 127
    ordinal numbers
        elision, 139
        gender, <u>138</u>
       plurals, 138
    telephone numbers, <u>129</u>
    writing, <u>128</u>
nuts, 191-192
O
o, pronunciations, <u>16</u>
ô, pronunciations, 16
object pronouns, <u>180</u>–182
    position in sentences, <u>181</u>–182
   reflexive verbs, 271
   vocabulary table, 181
oi, pronunciations, <u>17</u>
oin, pronunciation, 19
om, pronunciation, 19
opening conversations
    formal greetings, 82
   informal greetings, <u>82</u>–83
opinions, expressing, 184–185, 225
    hair salons, 249
```

```
idiomatic expressions, 41-42
    movies, 236
    negative, <u>166</u>–167
    positive, 166
optometrists, visiting, 254
ordinal numbers
    elision, 139
    forming from cardinal numbers, 139
    gender, <u>138</u>
    plurals, 138
ou, pronunciations, 17
oui (yes), <u>75</u>
oy, pronunciations, 17
P
p, pronunciation, 20
participles (past), 280–283
partir (to leave), conjugating, 201
partitives, <u>221</u>–225
parts of body, <u>264</u>–265
passé composé tense, 279
    forming, 279
    helping verbs
        avoir (to have), 280
        être (to be), 283-286, 293-294
    imperfect, compared, <u>302</u>–305
    negatives, <u>280</u>–281, <u>282</u>
        ne...pas, <u>280</u>–281, <u>282</u>
    questions, <u>281</u>, <u>282</u>
past participles
    forming, <u>280</u>–283
    gender, <u>285</u>–286
```

```
past tense, see passé composé
pâté, <u>193</u>
pâtisseries (pastry shops), 188
payer (to use), conjugating, 142
pharmacies, 276
photography shops, requesting service from, <u>255</u>–258
physical conditions, idioms, 42-43
placer (to place, to set), conjugating, 140
placing telephone calls, <u>289</u>–290
    conversations, 291–292
    problems, handling, 292–293
planes, <u>108</u>–109
    airports, <u>109</u>–115
    vocabulary tables, <u>108</u>–109
plurals
    adjectives, <u>103</u>–104
    nouns, 60–61
       compound nouns, 63
        forming, <u>60</u>–61
        gender, <u>59</u>–60
        irregular nouns, <u>62</u>–63
        ordinal numbers, 138
    pronouns, 66
police stations, asking for location of, 256
pork, 192
possessive adjectives, <u>93</u>–96
post office
    mailing letters/packages, 297-298
    sending telegrams, 298
    vocabulary, <u>295</u>–296
pouvoir (to be able to)
    conjugating, 230
```

```
future tense, 318

moods

conditional, 321

subjunctive, 332

preferences, expressing, 95, 183–184

préférer (to prefer), conjugating, 144

prendre (to take), 120–121

prepositions

à (to), 38, 181

au (to, in), 169

chez (to [at] the house [business] of), 189

contractions, 115

dans (to, in), 169
```

```
de (from, of), <u>83</u>, <u>169</u>, <u>259</u>
         showing possession, 93
    du (from), <u>84</u>
    en (in, to), <u>38</u>, <u>155</u>–156, <u>168</u>
    vocabulary tables, <u>114</u>–115, <u>170</u>
prescriptions, filling, 276
prices, <u>126</u>–127
prix fixe (price fixed) menus, 209
professions (vocabulary), <u>84</u>–85
pronouns, 48, 66–68
    elle (she), <u>67</u>–68
    en, <u>222</u>–224
    il (he), <u>67</u>–68
    ils/elles (they), <u>67</u>, <u>68</u>
    indirect object pronouns, 210
    inversions, 74
    object pronouns, 180
         position in sentences, <u>181</u>–182
         vocabulary table, 181
    on, <u>164</u>
    reflexive pronouns, 273, 294
    stress pronouns, <u>257</u>–258
    tu (you, familiar form), 67
    vous (you, polite form), 67
    y (there), <u>170</u>–172
         making suggestions, <u>172</u>
         position in sentences, <u>171</u>
pronunciations
         accent marks, 11–12
         ^ (circonflexe), 12, 32
         ' (accent grave), 12
```

```
" (trema), <u>12</u>
      ' (accent aigu), 12
consonants, 20–24
     b, <u>20</u>
     c, <u>20</u>–21
     d, <u>20</u>
     f, <u>20</u>
     final consonants, 10, 20
     g, <u>21</u>–22
     h, <u>22</u>
     j, <u>22</u>
     k, <u>20</u>
     1, <u>20</u>
     m, <u>20</u>
     n, <u>20</u>
     p, <u>20</u>
     q, <u>20</u>
     r, <u>22</u>
     s, <u>20</u>–23</u>
     t, <u>20</u>–23
     v, <u>20</u>
     x, <u>21</u>–23
     z, <u>20</u>
elision (sliding), 11
liaison (linking), 10
nasal sounds, <u>17</u>
     ain/aim, <u>18</u>
     an/am, <u>18</u>
     en/em, 18
     ien, <u>19</u>
     in/im, <u>18</u>
     oin, <u>19</u>
```

```
on/om, 19
         un/um, 19
    syllables, accenting, 10
    tips, <u>11</u>
    vowels, <u>13</u>–24
         a, <u>12</u>–13
         ai, <u>13</u>
         au, <u>16</u>
         e, <u>12</u>–14, <u>32</u>
         i, <u>15</u>–16
         o, <u>16</u>–17
         u, <u>15</u>–17
         y, <u>15</u>
proper nouns, 67
publications (vocabulary), 300
purchasing
    beverages, 195
         wines, <u>196</u>–197
    clothing, <u>176</u>–177
         colors, <u>178</u>
         fabrics, <u>178</u>–179
         labels, <u>179</u>
         sizes, <u>177</u>
    foods
         breads, <u>194</u>
         candy, <u>195</u>
         dairy products, 194
         desserts, 194
         fruits, <u>191</u>
         measurements, <u>197</u>–199
         meats, <u>192</u>–193
         nuts, <u>191</u>–192
```

```
seafood, 193-194
         stores, <u>188</u>–189
         vegetables, 190
    jewelry, <u>175</u>–176
Q
q, pronunciations, 20
que (than)
    making comparisons, 259
quel, <u>224</u>
    position in sentence, 225
quel (which), <u>121</u>–122
quelle, <u>224</u>
    position in sentence, <u>225</u>
questions
    asking
         est-ce que, <u>73</u>, <u>87</u>–88
         interrogatives, <u>87</u>, <u>121</u>–122, <u>122</u>
         intonation, <u>73</u>
         inversion, <u>74</u>–75, <u>88</u>
         n'est-ce pas? (isn't that so?) tag, 73
```

information questions, <u>86</u>–89

```
negative questions, 282
   passé composé, 281–282
   yes/no questions, <u>73</u>–75
R
r, pronunciations, 22
R.A.T.P. (Régie Autonome des Transports Parisiens), 120
re verb family
   conjugating, 72
    moods
        conditional, 319
        subjunctive, 330
   past participles, 280
    tenses
        future, <u>316</u>–317
        imperfect, <u>302</u>–303
    verb tables, <u>31</u>, <u>78</u>
reading
    labels
        clothing, 179
        wine, <u>196</u>
   menus, <u>211</u>–213
    newspapers
       real estate ads, <u>314</u>–315
       weather forecasts, 151–158
    signs
        airports, <u>110</u>–111
       road signs, 125
real estate
   advertisements, reading, 314–315
```

```
transactions, 313-314
    vocabulary, <u>310</u>–311
recevoir (to receive)
    conditional mood, 321
    future tense, 318
recipes, chocolate mousse truffles, 203
reflexive pronouns, 273, 294
reflexive verbs, 293–294
    command forms, 274
    se sentir (to feel), <u>270</u>–271
    verb tables, <u>271</u>–273
Régie Autonome des Transports Parisiens (R.A.T.P.), 120
regular verbs, <u>30</u>, <u>68</u>–70
    er verb family
        conditional, 319
        conjugating, <u>70</u>–71
        future, 316–317
        imperfect, <u>302</u>–303
        subjunctive, 330
        verb tables, <u>30</u>, <u>76</u>–77
    ir verb family
        conditional, 319
        conjugating, 71
        future, <u>316</u>–317
        imperfect, <u>302</u>–303
        subjunctive, 330
        verb tables, <u>30</u>, <u>76</u>–77
    ir verb family
        conditional, 319
        conjugating, 71
        future, <u>316</u>–317
        imperfect, 302-303
```

```
subjunctive, 330
        verb tables, <u>31</u>, <u>78</u>
    re verb family
        conditional, 319
        conjugating, 72
        future, <u>316</u>–317
        imperfect, <u>302</u>–303
        subjunctive, 330
        verb tables, <u>31</u>, <u>78</u>
renting
    cars, <u>122</u>–123
    houses, <u>310</u>–314
    medical equipment, 278
reserving hotel rooms, 135
restaurants
    complaints, 217
    menus, ordering from, 210
        appetizers, 212
        beverages, <u>219</u>–220
        cheeses, 217
        condiments, 215
        desserts, 218
        dishes served, 211
        eggs, <u>214</u>
        ice cream, 218
        meats, <u>213</u>–214
        seasonings and spices, 215
        sharing portions, 221–222
        soups, <u>212</u>
        vegetables, 214
        wines, <u>218</u>–219
    preferences, expressing, 216–217
```

```
reservations, making, 208
    table settings (vocabulary), 209
    types, <u>206</u>
road signs, reading, 125
room service, requesting, 136–137
rooms (hotels)
    features, <u>310</u>–311
    furnishings, 312–313
\mathbf{S}
S
    forming plurals, <u>60</u>–61, <u>103</u>
    pronunciations, <u>20</u>–23
salespeople, requesting help from, 182–183, 199–200
salons
    expressing styling preferences, 249–250
    La Coiffure de Paris, 250
    products, 250
    services, <u>248</u>–249
savoir (to know)
    conjugating, 300
    connaître (to know), compared, 301
    future tense, 318
    moods
        conditional, 321
        subjunctive, 332
    past participle, 283
se sentir (to feel), conjugating, 271
```

```
seafood, <u>193</u>–194
seasonings, 215
seasons, <u>155</u>–156
sending telegrams, 298
sentir (to smell), conjugating, 201
    se sentir (to feel), 271
servir (to serve), conjugating, 201
shoe verbs, <u>139</u>–140
    cer verbs, <u>140</u>
    e+consonant+er verbs, 143-144
    é+consonant+er verbs, 144–145
    ger verbs, 141
    moods
        conditional, 320-321
        subjunctive, 330–331
    tenses
        future, <u>317</u>–318
        imperfect, <u>304</u>
    yer verbs, <u>142</u>–143
shoemakers, requesting service from, <u>253</u>
shopping, <u>174</u>–175
    clothing
        colors, <u>178</u>
        fabrics, <u>178</u>–179
        reading labels, <u>179</u>
        sizes, <u>177</u>
        vocabulary, <u>176</u>–177
        225
    drugstore items, 276–278
        medical equipment, 278
        prescription medications, 276
```

```
foods, <u>188</u>–189
        bakeries, 194
        butcher shops, 192
        candy stores, 195
        delicatessens, 192
        dairies, 194
        fish markets, 193
        fruit stores, 191
        grocery stores, 190
        health foods stores, 195
        wineries, <u>196</u>–197
   jewelry, <u>175</u>–176
    opinions, espressing, 184–185
    preferences, expressing, <u>183</u>–184
    salespeople, requesting help from, <u>182</u>–183, <u>199</u>–200
    taxes, T.V.A. (taxe à la valeur ajoutée), 177
si (yes), <u>76</u>
sightseeing activities, 162–163
signs, reading
    airports, <u>109</u>–111
    road signs, 125
singular nouns
    gender, <u>55</u>–58
    noun markers, 55–58
singular pronouns, 66
sion, pronunciations, 23
sizes (clothing), <u>177</u>
slang, <u>36</u>–37
solid measurements, 198
sortir (to go out), conjugating, 201
soups, <u>212</u>
special characters (accent marks), 11–12
```

```
spices, 215
sports, <u>228</u>–229
    locations, 231
    Tour de France, 229
stores
    clothing, <u>176</u>–177
    drugstores, <u>276</u>–278
    foods, <u>188</u>–189
        bakeries, 194
        butcher shops, 192
        candy stores, <u>195</u>
        delicatessens, 192
        dairies, 194
        fish markets, <u>193</u>
        fruit stores, 191
        grocery stores, 190
        health foods stores, 195
        wineries, <u>196</u>–197
    jewelers, <u>175</u>–176
    pharmacies, 276
    salepeople, requesting help from, <u>182</u>–183, <u>199</u>–200
    vocabulary, <u>174</u>–175
stress pronouns, 257–258
study tips, 6
subject pronouns, <u>66</u>–68
subjunctive mood, <u>329</u>–333
    common expressions, 333
    forming, 330
        irregular verbs, 332–333
        shoe verbs, <u>330</u>–331
suffixes
    feminine, <u>57</u>–58
```

```
masculine, <u>57</u>–58
   plurals, 62
suggestions
   answering, 165
   expressing, <u>164</u>
       command forms, <u>164</u>
       on (pronoun) + verb, \underline{164}
       phrases, <u>164</u>–165
sunbathing accessories, 234
swimming accessories, 234
syllables, accenting, 10
symptoms (illnesses), describing
   avoir mal à + definite article, 265
   expressions, 267
   faire mal à, 266
   vocabulary, <u>266</u>–267
```

```
\mathbf{T}
    t
    inversions (asking questions), 74
    pronunciation, 20
T.V.A. (taxe à la valeur ajoutée), 177
telegrams, sending, 298
telephones
    answering, <u>291</u>–292
    calls
        problems, handling, 292
        making, <u>289</u>–292
        types, <u>288</u>
    France Télécom, 289
    parts of, 288-289
    telephone numbers, <u>129</u>
television shows, <u>235</u>–236
telling time, <u>129</u>–131, <u>158</u>
    cardinal numbers, 126-129
    idioms, <u>38</u>–39
temperatures (weather)
    describing, 151
    Fahrenheir/Celsius conversions, 151
tenses (verbs)
    future
        aller (to go), 316
        irregular verbs, 318
        regular verbs, 316–317
        shoe verbs, <u>317</u>–318
    imperfect, 302
```

```
irregular verbs, <u>303</u>–304
        regular verbs, <u>302</u>–303
        shoe verbs, 304
    passé composé, 279, 293-294
        forming, 279
        helping verbs, <u>280</u>, <u>283</u>–286
        negatives, <u>280</u>–281, <u>282</u>
        questions, <u>281</u>, <u>282</u>
    see also moods
th, pronunciations, 23
thank you (merci), 116
The Thinker (Le Penseur), 4
time, telling, <u>129</u>–131
    expressions, <u>130</u>, <u>158</u>
    idioms, <u>38</u>–39
tion, pronunciation, 21
tipping
    movie theaters, 236
    restaurants, 225
Tour de France, 229
tourist attractions, <u>162</u>–163
tout de suite (immediately), 7
transactions (banking)
    expressions, <u>327</u>–329
    vocabulary tables, 324-326
transitive verbs, 49
transportation, see cars; airplanes
travel, 120
    activities, <u>162</u>–163
    airports/airplanes, 108–111
    attractions, 162–163
    cars, 122-125
```

```
renting, <u>122</u>–123
        vocabulary tables, 123–124
    Chunnel, <u>121</u>
    directions, <u>125</u>–129
    distances, measuring, 124
    idiomatic expressions, <u>37</u>–38
    road signs, reading, 125
    vocabulary
tréma ("), 12
tu (you, familiar form), 67
U
u, pronunciations, <u>17</u>
    ù, <u>12</u>
    û, <u>17</u>
    ui, <u>15</u>
    um, <u>19</u>
    un, <u>19</u>
un (a/an), <u>54</u>
une (a/an), <u>54</u>
V
v, pronunciations, <u>20</u>
vegetables, 190
    ordering (restaurants), 214
venir (to come)
    conditional mood, 321
    conjugating, 279
    future tense, 318
verbs, <u>48</u>, <u>68</u>–72
    cognates, 30
```

```
er family, 30
     false cognates, 33
    families, <u>30</u>
    ir family, 31
    irregular verbs, <u>30</u>
    re family, 31
    regular verbs, <u>30</u>
commands, <u>113</u>–114
families
    er family, <u>70</u>–71, <u>76</u>–77, <u>139</u>–145
    ir verb family, <u>71</u>, <u>78</u>
    re verb family, \frac{72}{12}, \frac{78}{12}
intransitive, 49
irregular
    aller (to go), <u>112</u>
    avoir (to have), <u>42</u>, <u>96</u>–98, <u>280</u>
    boire (to drink)
    devoir (to have to), 293
    dire (to tell, say), <u>270</u>–271
    écrire (to write), 299
     être (to be), <u>83</u>–86, <u>283</u>–286
    faire (to make, to do), <u>158</u>–160
    ir verb family, <u>200</u>–202
    lire (to read), <u>299</u>–300
```

```
mettre (to put [on]), <u>179</u>
        pouvoir (to be able to [can]), 230
        prendre (to take), <u>120</u>–121
        se sentir (to feel), 271
        venir (to come), 279
        voir (to see), <u>163</u>
        vouloir (to want), 230
    moods
        conditional, <u>319</u>–321
        subjunctive mood, <u>329</u>–333
    negatives, 76
    past participles, <u>280</u>–283
    reflexives, <u>49</u>, <u>271</u>–273, <u>293</u>–294
        commands, 274
        se sentir (to feel), <u>270</u>–271
    tenses
        future, <u>316</u>–318
        imperfect, <u>302</u>–305
        passé composé, <u>279</u>–286, <u>293</u>–294
    transitive, 49
voir (to see)
    conditional mood, <u>321</u>
    conjugating, <u>163</u>
    future tense, 318
    past participle, 283
vouloir (to want)
    conjugating, 230
    future tense, 318
    moods
    conditional, 321
    past participle, 283
```

```
subjunctive, 332
vous (you, polite form)
     pronunication, 10
     tu (you, familiar form), compared, 67
vowels, pronouncing, <u>13</u>–24
     a, <u>13</u>
           à, <u>12</u>–13
           â, <u>13</u>
           ai, <u>13</u>
           au, <u>16</u>
     e, <u>14</u>
           é, <u>12</u>–13
           è, <u>12</u>–14
           ê, <u>14</u>
           eau, <u>16</u>
           er, <u>13</u>
           es, <u>13</u>
           et, <u>13</u>
           ez, <u>13</u>
     i, <u>15</u>
           î, <u>15</u>
           il, <u>15</u>–16
           ill, <u>15</u>
     o, <u>16</u>
           ô, <u>16</u>
           oi, <u>17</u>
           ou, <u>17</u>
           oy, <u>17</u>
     u, <u>15</u>–17
           ù, <u>12</u>
           û, <u>17</u>
```

ui, <u>15</u>

W weather, <u>150</u>–158 idiomatic expressions, 43-45 temperatures, <u>151</u> vocabulary tables, <u>151</u>–158 wine appellation, 196 buying tips, <u>196</u>–197 champagne, 197 quality labels, 196 writing numbers, <u>128</u>–129 X-Y-XX forming plurals, 61 pronunciations, <u>21</u>–23 y, pronunciations, <u>15</u> y (there), <u>170</u>–172 making suggestions, 172 position in sentences, <u>171</u> years, <u>157</u> yer verbs, <u>142</u>–143 conditional mood, 320 future tense, 317 yes oui, <u>75</u> si, <u>76</u>

z, pronunciations, 20

ABOUT THE AUTHOR

About the Author

Gail Stein has been a French instructor for over 25 years and a Spanish instructor for over 10 years. She is the author of a number of language books including the *French is Fun* series, *French at a Glance, French Practice and Testing I, II, & III,* and *Spanish Practice and Testing I & II.* She resides in Bayside, New York.